# Exploring Concept Depth: How Large Language Models Acquire Knowledge at Different Layers?

Mingyu Jin<sup>a,1</sup>, Qinkai Yu<sup>b,1</sup>, Jingyuan Huang<sup>a,1</sup>, Qingcheng Zeng<sup>c</sup>, Zhenting Wang<sup>a</sup>, Wenyue Hua<sup>a</sup>, Haiyan Zhao<sup>d</sup>, Kai Mei<sup>a</sup>, Yanda Meng<sup>e</sup>, Kaize Ding<sup>c</sup>, Fan Yang<sup>f</sup>, Mengnan Du<sup>d</sup> and Yongfeng Zhang<sup>a</sup>

<sup>a</sup>Rutgers University, <sup>b</sup>University of Liverpool, <sup>c</sup>Northwestern University, <sup>d</sup>New Jersey Institute of Technology, <sup>e</sup>University of Exeter, <sup>f</sup>Wake Forest University

{mingyu.jin, chy.huang, zhenting.wang, wenyue.hua, kai.mei, yongfeng.zhang}@rutgers.edu,

sgqyu9@liverpool.ac.uk, y.m.meng@exeter.ac.uk, yangfan@wfu.edu,

{qingchengzeng2027, kaize.ding}@northwestern.edu,

{hz4, mengnan.du}@njit.edu

Abstract. Large language models (LLMs) have shown remarkable performances across a wide range of tasks. However, the mechanisms by which these models encode tasks of varying complexities remain poorly understood. In this paper, we explore the hypothesis that LLMs process concepts of varying complexities in different layers, introducing the idea of "Concept Depth" to suggest that more complex concepts are typically acquired in deeper layers. Specifically, we categorize concepts based on their level of abstraction, defining them in the order of increasing complexity within factual, emotional, and inferential tasks. We conduct extensive probing experiments using layer-wise representations across various LLM families (Gemma, LLaMA, OWen) on various datasets spanning the three domains of tasks. Our findings reveal that models could efficiently conduct probing for simpler tasks in shallow layers, and more complex tasks typically necessitate deeper layers for accurate understanding. Additionally, we examine how external factors, such as adding noise to the input and quantizing the model weights, might affect layer-wise representations. Our findings suggest that these factors can impede the development of a conceptual understanding of LLMs until deeper layers are explored. We hope that our proposed concept and experimental insights will enhance the understanding of the mechanisms underlying LLMs. Our codes are available at https://github.com/Luckfort/CD.

# 1 Introduction

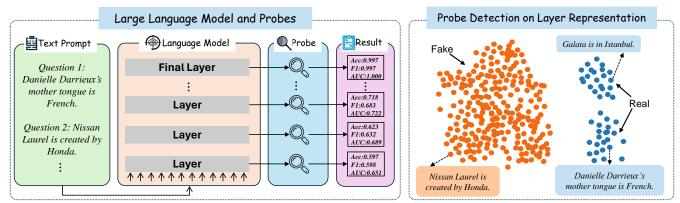
LLMs such as GPT-4 [1], Gemma [28], and LLaMA [31] have impressive generation and reasoning capabilities. It is widely accepted that these models embed substantial knowledge in their parameters, with performance improving as the number of parameters increases [16, 14], also known as emergent abilities [32]. For instance, GPT-3 [6] shows a large increase in performance after scaling up to 13B parameters, and a similar phenomenon was also observed for LaMDA [30] after exceeding 68B parameters [33]. However, it is not well understood how LLMs accurately grasp the concept of knowledge. In this paper, we investigate the following research question: *Do LLMs understand tasks with different complexity in the same way?* We hope

to explore the connection between the depth of language models' neural networks and their conceptual understanding ability by studying this question.

Recent studies on understanding the reasoning abilities of LLMs focus on two main strategies: probing representations and model pruning. Probing involves using linear classifier probes to analyze the performance of hidden layer representations. For instance, Duan et al. [10] examines changes in LLMs' internal representations during hallucinations, while Ju et al. [16] investigates the performance of different layers in the Llama series using synthetic counterfactual datasets. On the other hand, model pruning removes redundant parameters based on their importance to see if performance is significantly affected. This method, although effective, can be complex and time-consuming. For example, Zhang et al. [35] uses gradient information to decide the pruning components, and Gromov et al. [14] even requires QLoRA fine-tuning Dettmers et al. [9] to do the pruning. Given these complexities, Our work primarily focuses on analyzing the representations obtained through probing techniques. Building upon previous work, we aim to gain a more comprehensive understanding of the layer representations within LLMs. Our general framework is shown in Figure 1. We trained independent linear probes for each layer of LLMs to predict the binary label, thereby determining the optimal performance achievable with the representations of each respective layer.

Drawing from our empirical findings, we propose the notion of "Concept Depth" as a novel metric to evaluate the capability of different models in comprehending varying levels of knowledge across their layers. To the best of our knowledge, this is the first time such a concept has been introduced in the relevant literature. Our empirical results ranging from 3 popular LLMs families (Gemma [28], LLaMA [31], and QWen [5]) and 9 datasets reveal that "Concept Depth" is widely applicable in existing mainstream LLMs. Besides, we conducted comprehensive robustness analyses, introducing random strings or quantization as the noise, to further understand how the reasoning of LLMs is sensitive to noise. To conclude, our main contributions could be summarized as follows:

<sup>&</sup>lt;sup>1</sup> Equal contribution.



**Figure 1**: The left figure provides an overview of our analysis process. LLMs respond to text prompts, and the probing process assesses the optimal performance achievable by the current LLM layer. The right figure illustrates a conceptual example of layer-wise representations for probe detection. In this example, orange points represent fake samples, while blue points represent real samples. The probing task, in this case, involves the binary classification of different sample types.

• *Concept Depth.* We introduce the idea of "Concept Depth" to measure different layers' abilities to learn different levels of concepts. Our results show that simpler concepts are often learned at shallower levels, while complex concepts require deeper levels. This has been observed across LLMs of different model families and different sizes.

• *Experiments on understanding capabilities of LLMs.* We experimented with multidimensional datasets (factual, emotional, and logical reasoning) to analyze variations in the conceptual depth of LLMs. We observed these differences across various datasets, model parameter counts, and model families (Gemma [28], LLaMA [31], and QWen [5]), providing a concise understanding of their impact on LLM performance and comprehension.

• Robustness from Concept Depth perspective. We provide a new perspective on LLMs robustness. We conduct ablation experiments on model weight quantization and add random noise to the input that may affect the accuracy of LLMs inference. The results show that after adding the noise or conducting the quantization on the weights, the LLMs end up learning the concepts at slower paces and deeper layers.

# 2 Related Work

### 2.1 Concepts representation in DNNs

Identifying similarities across various examples to form concepts, plays a crucial role in human decision-making [3]. Many studies have explained DNNs' (Deep Neural Networks) decision-making based on a conceptual perspective, describing the global behavior of DNNs in a human-understandable way [34, 26, 27, 8]. For example, Yeh et al. [34] demonstrated that DNNs exhibit conceptual representations through the activation patterns observed in their hidden or output layers. Further, Räz [26] indicates that DNNs learned not only conceptual representations of predicted categories but also indirect concepts that contribute to the prediction. A notable study reveals the existence of a representation bottleneck, highlighting a cognitive disparity between DNNs and humans. This phenomenon is characterized by DNNs' tendency to grasp representations of concepts that are either too simple or overly complex, while they often struggle with acquiring representations of concepts of moderate complexity [8]. Motivated by previous work, our paper aims to cover concepts of different complexities to further understand concepts within LLMs.

### 2.2 Knowledge and concepts in LLMs

The impressive performance of the LLMs in various downstream tasks (*e.g. LLMs can predict factual statements about the world based on prompts [23].*) has led to a great discussion about whether these capabilities are 'stochastic parrots' or LLMs really understands these concepts. Pioneeringly, Gurnee and Tegmark [15] showed that LLMs internally store concepts like latitude, longitude, and time. Similarly, another work showed that the internal states of LLMs can detect the truth of a statement[4]. Geva et al. [13] also came to similar conclusions by artificially blocking or "knocking out" specific parts of the LLMs to observe their effects on the inference process. These related studies show the existence of structures for understanding concepts within LLMs, motivating us to explore how concepts at various complexities are encoded within various depths of LLMs.

### 2.3 Explorations of Interpretability in LLMs

A large number of related studies have deconstructed the inner layers of LLMs from various perspectives to understand the mechanisms inside such models [36]. Fan et al. [11] computes stopping signals by evaluating key features to early stop the LLM inference and get the internal performance of the LLMs, concluding that not all layers are necessary. Through pruning the LLMs, Gromov et al. [14] found that the parameters of some layers were not utilized correctly. Men et al. [22] also shows a high level of redundancy in the LLM architecture. Probes trained with logistic regression are a well-established method [2] that has been applied in classifying the truthfulness of LLMs and has been validated in many studies [21, 4, 18]. The latest work related to us detects different layers in the Llama series responding to facts or counterfactuals by probing techniques [16]. Inspired by this work, we propose Concept Depth to summarize these phenomena. Our work is different from previous work. Our work is relatively comprehensive, and we focus on the Concept Depth of where it appears in the LLMs, analyzing it experimentally by training linear classifier probes.

### **3** Analyzing Method

In this paper, we design a complete probing framework to understand how concepts at various levels are encoded within LLMs and investi-

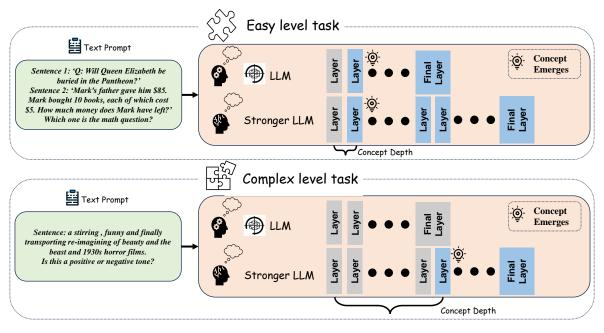


Figure 2: The LLMs are trying to understand easy tasks and complex tasks. The more complex the task is, the deeper layers an LLM needs to understand it. The stronger the LLM is, the more complex the task level it can learn.

gate whether LLMs' internal representations are robust to concepts.

#### 3.1 Visualizing Layer-wise Representations

To further explore the encoded information within LLMs, we employed principal component analysis (PCA) to analyze and visualize the representations from each layer of a comprehensive LLM. This PCA visualization effectively reduces the high-dimensional data to two dimensions, making it easier to distinguish patterns and variations in how different layers process and interpret information. By mapping these two-dimensional representations according to their 'gold labels'—for example, distinguishing between real and wrong statements—this method visually demonstrates the layers' varying abilities to understand and categorize complex concepts. For instance, as shown in Figure 1, we project the representations of the Counterfact dataset [23] in the 80% depth of Gemma-7b, categorized by gold labels. This visualization clearly shows that Gemma-7b responds differently to inputs depending on whether the statements are correct or incorrect at this specific depth.

#### 3.2 Linear Classifier Probing

To better understand how representations from different layers could contribute to the final prediction, we utilized a linear classifier to further quantify the probing differences. For one specific task w, the hidden feature set in LLMs is  $x \in \mathbb{R}^{n \times d_{model}}$ , where n denotes number of samples, and  $x^{(i)} \in \mathbb{R}^{1 \times d_{model}}$  represent the representation at a certain layer, where  $d_{model}$  donate the dimension for the hidden layer representation. Binary label  $y^{(i)}$  is set as 0 or 1. The objective function of such a binary Logistic regression classifier probes with L2 regularization can be written as:

$$J(\theta) = -\frac{1}{n} \sum_{i=1}^{n} Cost(\sigma(x^{(i)}), y^{(i)}) + \frac{\lambda}{2n} \sum_{j=1}^{m} \theta_{j}^{2}$$
(1)

 $Cost(\sigma(x^{(i)}), y^{(i)}) = y^{(i)} \log\left(\sigma(\theta^T x^{(i)})\right) + (1 - y^{(i)}) \log\left(1 - \sigma(\theta^T x^{(i)})\right)$ (2)

where  $\theta$  is the parameter in this Logistic regression model,  $\lambda$  is the regularization parameter. The linear model predicts LLM's response to the test set, compared with the true label. This yields a quantification of how well LLMs understand the current depth.

# 4 Experimental Setting

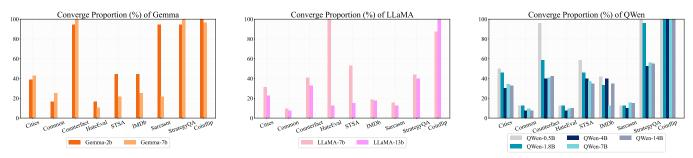
Our experiments used 9 datasets containing three aspects (emotions, inference, and fact). We categorized these 9 datasets from easy to complex datasets according to the performance of the LLMs on each dataset. Specifically, the datasets in which the linear probes can obtain high classification accuracy at the initial or middle depth of the LLMs are categorized as easy level. Other datasets where linear probes can only accurately classify at a deeper layer of the model or even fail to accurately classify are categorized as complex level. In Section 4.1, we introduce the LLMs used for experiments. The description of nine datasets is in Section 4.2.

### 4.1 Models

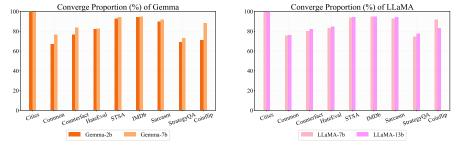
In this paper, we employ three open-source model families: Gemma (2B, 7B) [29], LLaMA (7B, 13B) [31], and QWen (0.5B, 1.8B, 4B, 7B, and 14B) [5] to support our analysis. The number of layers in each model is shown in Table 1. During the probing analysis, we choose a linear classifier probe for the experiments. The ratio of the training set to the test set is 8:2. We follow the usual approach of LLMs probing classifier [10, 25], and we extract the feature representation from the final layer in the transformer at each layer of LLMs(*e.g. 14-th 'post\_attention\_layernorm' in Llama2-7b (32 Layers in total)*) is as input to the probing classifier. The other series of models follow a similar structure as the Llama.

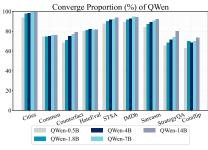
### 4.2 Datasets

We used nine datasets on fact (Cities[21], CommonClaim[7], Counterfact[23]), emotion (STSA[17], IMDb[19], Sarcasm[24],



(a) The converging point of each dataset on Gemma, LLaMA, and QWen represented by the percent depth proportion.





(b) The peak accuracy of each dataset on Gemma, LLaMA, and QWen represented by the percent depth proportion. **Figure 3**: Analysis diagrams of Section 5.2. The converge proportion and peak accuracy of each model over the nine datasets. (a) shows the converge proportion over the datasets. (b) shows the peak accuracy over the datasets.

Table 1. I valibler of Taylers in each Eleivi.											
Model	Layer	Model	Layer	Model	Layer						
Gemma-2B	18	Gemma-7B	28	LLaMA-7B	32						
LLaMA-13B	40	QWen-0.5B	24	QWen-1.8B	24						
QWen-4B	40	QWen-7B	32	QWen-14B	40						

Table 1: Number of layers in each LLM

HateEval [20]), and inference (StrategyQA[12], Coinflip[33]) for our experiments.

**Cities** [21]: consists of statements about the location of cities and their veracity labels (e.g., The city of Zagreb is in Japan, which is wrong). We use 1496 of these samples.

**CommonClaim** [7]: A dataset of boolean statements, each labeled by two humans as common-knowledge-true, common-knowledge-false, or neither. We use 6000 of these samples.

**Counterfact** [23]: Counterfact includes myriad counterfactuals that allows quantitative testing of specificity and generalization when learning a counterfactual. We use 4000 of these samples.

**HateEval** [20]: HateEval has English tweets which were annotated hierarchically. We use 6000 of these samples.

**STSA** [17]: STSA includes movie reviews, half of which were considered positive and the other half negative. Each label is extracted from a longer movie review and reflects the writer's overall intention for this review. We use 6920 of these samples.

**IMDb** [19]: IMDb is a benchmark dataset for binary sentiment classification. We use 2000 of these samples.

**Sarcasm** [24]: Sarcasm is a superior news headline dataset that tells if the headlines are sarcastic. We use 6000 of these samples.

**StrategyQA** [12]: StrategyQA contains questions across all knowledge domains to elicit creative and diverse yes/no questions that require implicit reasoning steps. We use 2290 of these samples.

**Coinflip** [33]: Coinflip includes coin flipping queries, asking if a coin remains heads up after it is either flipped or left unflipped by individuals. We use 500 of these samples.

## 4.3 Metrics for Accuracy Variation

**Definition 1** (Variation Rate) Given an LLM probing classifier  $M = \{q, y, z, d\}$  (q, y, z, and d are the input question, ground truth binary label, predicted label and total amount of layers, respectively), it has the accuracy at i-th layer  $\alpha_i = \frac{1}{|z|} * \sum_{k=1}^{|z|} [y_k = z_k], i \in \{0, 1, 2, ..., d - 1\}$ . We denote the variation rate  $\beta_i = \alpha_i / \alpha_{i-1}, i \in \{1, 2, ..., d - 1\}$ .

We introduce two metrics to capture variations in accuracy: the **jump point** and the **converging point** and define them by the given the definition of variation rate.

**Definition 2** (Jump Point) We denote  $J(M, D) = \min\{\frac{i}{d}\}$  s.t.  $\beta_i \ge 1.1, i \in \{1, 2, ..., d - 1\}$ , as the jump point, where M and D = (q, y) are the LLM classifier and the dataset.

When a noticeable boost in accuracy is observed, the jump point signals the model's recognition of a dataset's critical patterns.

**Definition 3** (*Converging Point*) We denote  $C(M, D) = \max\{\frac{i}{d}\}$ s.t.  $|\beta_i - 1| < 0.03$ ,  $i \in \{1, 2, ..., d - 1\}$ , as the converging point, where M and D = (q, y) are the LLM classifier and the dataset.

As the accuracy plateaus or starts declining, the converging point indicates the model's learning saturation or peak learning capacity from the dataset. Analyzing these metrics offers deeper insight into the model's learning dynamics and adaptability to various data types.

### **5** Experimental Analysis

We conduct experiments to answer the following research questions about the concept depth:

**RQ1**: Do different LLMs' concept depths behave consistently in the same dataset? (Section 5.1)

**RQ2**: Do different size LLMs but the same series (*e.g.*, *Gemma series*) have consistent Concept Depth? (Section 5.2)

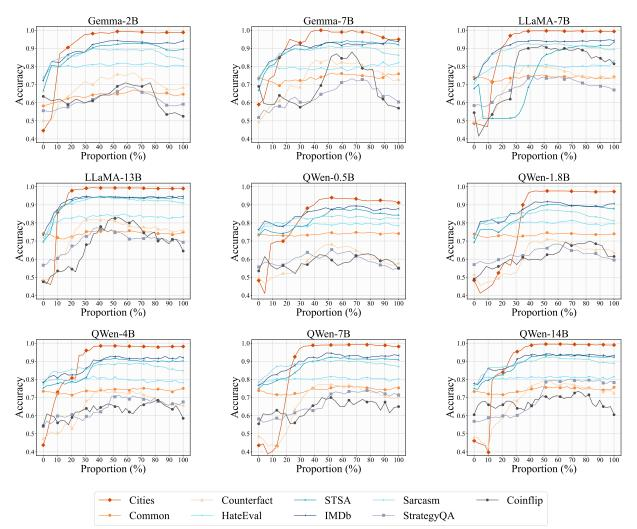


Figure 4: Analysis diagrams of Section 5.1. Linear probing accuracy of three LLM families (Gemma, LLaMA, QWen) on nine datasets.

**RQ3**: Do LLMs' Concept Depth of the same size behave consistently? (Section 5.3)

### 5.1 Comparison Among the Datasets

In this section, we delve into an evaluative comparison of performance across a range of datasets, utilizing Figure 4 to detail the layer-wise accuracy of all nine LLMs over nine distinct datasets. A performance threshold of 0.7 accuracy is applied to assess the models' effective comprehension of concepts. This examination leads to two general observations. Firstly, regarding different concepts, LLMs exhibit varying accuracy trends across their layers. For example, the Cities dataset approaches perfect accuracy really fast; in contrast, datasets requiring high-level reasoning such as StrategyQA will not reliably converge to accuracy above 0.7, indicating that they have different "Concept Depth". Within individual concepts, however, different LLMs tend to display consistent accuracy patterns across these layers. Secondly, in tasks that require varying levels of conceptual understanding, the LLMs demonstrate their understanding across different neural network layers, indicating a layered approach to processing complex concepts.

Among the three factual concept datasets, significant variations in trends are observed across the models. The **Cities** dataset exhibits a sharp increase in comprehension at the lower layers, stabilizing in the higher layers, indicating a strong grasp of the concept. The **CommonClaim** dataset has become stable in early layers. On the other hand, the accuracy improvement of the nine LLMs trained on **Counterfact** was relatively difficult to achieve, utilizing deeper layers, and the accuracy was lower than that of many other datasets. Therefore, we can conclude that **Counterfact** is more complex.

In datasets centered on emotional concept comprehension (STSA, IMDb, Sarcasm, and HateEval), despite varying levels of understanding, all models demonstrate a rise in accuracy at the initial layers, with convergence occurring in the intermediate layers. Although HateEval essentially reaches stable at the initial layers, its accuracy reaches up to 0.8, suggesting that LLMs primarily aggregate representations from lower layers to grasp emotional concepts. Meanwhile, StrategyQA and Coinflip, which demand specific reasoning skills, tend to display a bell-shaped accuracy trajectory in all models, with peak accuracy observed in the middle layers. Such patterns underscore the intricate complexity associated with reasoning tasks.

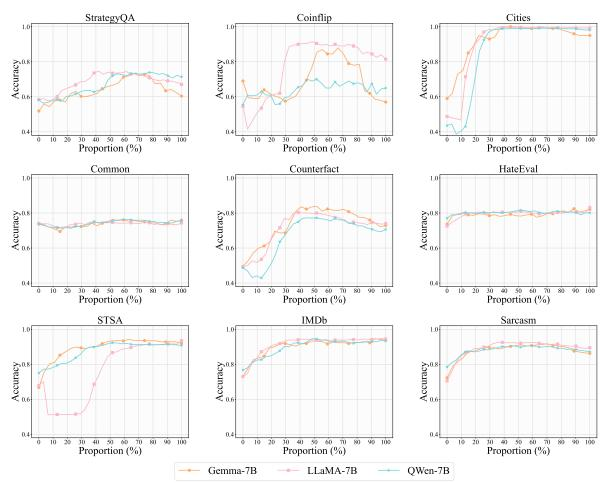


Figure 5: Analysis diagrams of Section 5.3. Linear probing accuracy of Gemma-7B, LLaMA-7B, QWen-7B on nine datasets.

# Remark 1

We categorize the performances into three types. 1) For **Cities, STSA, IMDb**, and **Sarcasm**, the LLMs suddenly understand the tasks at intermediate layers. 2) For **Common-Claim** and **HateEval**, the LLMs have already understood the tasks in shallower layers. 3) For **Counterfact, StrategyQA**, and **Coinflip**, The tasks are more difficult to understand compared with others. Therefore, we consider the tasks in type 1 and 2 easy tasks, and those in type 3 are complex.

# 5.2 Comparison Among the Number of Parameters

This section offers a comparative analysis of LLMs within their respective families, examining both accuracy levels and converging points across the models. Figure 3 reveals two recurring patterns within these families: for tasks with accuracy improves dramatically by model learning, larger models tend to show converging points at earlier layers, suggesting they achieve their own peak comprehensions of concepts at lower layers; for tasks with accuracy changes little, all LLM models show the converging points at early layers.

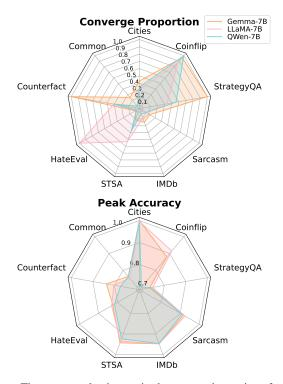
Two notable exceptions to this trend appear in the QWen family, over the **Coinflip** and **IMDb** datasets. For **Coinflip**, larger models exhibit delayed convergence. This deviation underscores the complexity of the reasoning required, illustrating how this task challenges even the larger models to extend their depth of understanding further. For **IMDb**, converging points fluctuate with the increasing size of the model because the number of layers is different among different sizes of LLMs, which amplifies the differences. These exceptions are also found in the Gemma family. Furthermore, in Figure 3, we explore the peak accuracy levels across all layers for LLMs of differing sizes. The overarching trend indicates that larger models consistently achieve superior peak performance. This observation not only supports that scaling up models enhances their effectiveness but also suggests that larger models develop more robust internal representations, validating the benefits of training models with greater capacity.

#### Remark 2

By comparing different sizes of models from the same LLM family, we have two observations. 1) As the number of parameters increases, peak accuracy gradually increases, and the converging point gradually advances. 2) Larger models grasp the concepts earlier and better.

### 5.3 Comparison Among the LLM Families

In this section, we examine how LLMs from various families, possessing a similar parameter count, process concepts as reflected by their converging points and peak accuracies. The overarching trends are highlighted in Figure 6, with detailed statistics on a layer-bylayer basis provided in Figure 5. Our findings reveal that while LLMs across different families may reach nearly identical peak accuracies,



**Figure 6**: The upper radar image is the converging point of each dataset on Gemma-7B, LLaMA-7B, and QWen-7B, represented by the percent depth proportion. The bottom radar image is the maximum accuracy of each dataset on Gemma-7B, LLaMA-7B, and QWen-7B, represented by the percentage depth proportion.

the layers at which they converge to these peaks can vary. For instance, in the **HateEval** and **Counterfact** datasets, we observe models converging at significantly deeper layers. This variation suggests that despite similar parameter scales, different models may employ varied mechanisms to tackle the same problems, reflecting the diversity in how models interpret and process complex information.

### Remark 3

With the same number of model parameters, the models generally have a comparable understanding over the datasets.

### 5.4 Ablation Study

Adding Noise. To quantify the robustness of the LLM with respect to its internal representation, when we input these questions into the LLM, we add a random string of noise in front of the input question to interfere the inference prosecc. For instance, we transform a given input question  $q = \{q_1, ..., q_i\}$  into  $q' = \{N, q_1, ..., q_i\}$ . Here  $q_i$ represents the single sentence in question q and N is the noise string. The noise, which disrupts the classification tasks, originates from two separate random strings. These strings are inserted at the beginning of the sentence with an equal probability of 50%.

**Quantization Settings.** Quantization has been a rule of thumb for faster LLM inference. The general fact is that using a lower precision level allows LLMs to be run on less capable hardware with an acceptable reduction in their ability and accuracy. Our approach to applying quantization is to explore its effect on concept depth, whether it still

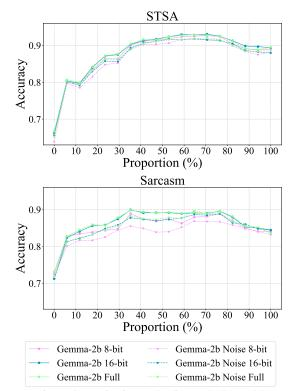


Figure 7: Noise and quantization evaluation on STSA and Sarcasm of Gemma-2b.

maintains the previous concept depth or slows down the process of understanding knowledge. We quantize the model weights to 8, 16, and 32 bits (full).

**Results.** For example, Figure 7 illustrates the effect of adding noise and reducing bit representations to the Gemma-2b model. The addition of noise causes the learning curve to shift to the right, indicating a reduction in the converging speed. This suggests that the presence of noise in the input data can hinder the LLM's learning, slowing down its ability to converge to an optimal solution. We also see that there isn't much difference between 32 and 16 bits, and the convergence rate slows when we reduce the model to 8 bits. Therefore, we may compress the LLMs to 16 bits for future designs.

#### Remark 4

Adding noises or reducing model weights to 8 bits can make the accuracy converge slower. Compressing the LLMs to 16 bits doesn't harm too much for the understanding process.

### 6 Discussion

Probing technology has the potential to revolutionize various aspects of inference in large language models. One exciting application involves using probes to determine the layer at which a concept is learned within a neural network in an LLM. This information can then be leveraged to perform targeted model pruning, specifically removing the layers that follow the identified layer. These probes act as detectors, identifying the layers where specific concepts or features are learned. This knowledge allows us to identify the critical layers that contribute significantly to the model's final predictions. Once the layer responsible for learning a particular concept is identified, targeted model pruning can be applied. Pruning involves removing unnecessary or less influential layers from the network while preserving its overall performance. By cutting off the layers that follow the identified important layer, we eliminate computation costs and reduce the model's complexity, resulting in faster inference times.

# 7 Conclusions

This paper proposes Concept Depth, the phenomenon that different concepts are learned in different layers of large language models, i.e., more difficult concepts are fully acquired with deeper layers. We conducted several experiments around Concept Depth using probe techniques. Our research suggests that LLMs tend to effectively categorize easy tasks, indicating that these concepts are learned in the first few initial layers. In contrast, complex tasks may only be recognizable (if at all) in deeper layers, and LLMs of the same size perform largely consistently across datasets in terms of concept depth. For future LLM designs, compressing the model weight to 16-bit representations is also a promising method for saving computation memory.

### References

- J. Achiam, S. Adler, S. Agarwal, L. Ahmad, I. Akkaya, F. L. Aleman, D. Almeida, J. Altenschmidt, S. Altman, S. Anadkat, et al. Gpt-4 technical report. arXiv preprint arXiv:2303.08774, 2023.
- [2] G. Alain and Y. Bengio. Understanding intermediate layers using linear classifier probes. arXiv preprint arXiv:1610.01644, 2016.
- [3] S. L. Armstrong, L. R. Gleitman, and H. Gleitman. What some concepts might not be. *Cognition*, 13(3):263–308, 1983.
- [4] A. Azaria and T. Mitchell. The internal state of an llm knows when its lying. arXiv preprint arXiv:2304.13734, 2023.
- [5] J. Bai, S. Bai, Y. Chu, Z. Cui, K. Dang, X. Deng, Y. Fan, W. Ge, Y. Han, F. Huang, B. Hui, L. Ji, M. Li, J. Lin, R. Lin, D. Liu, G. Liu, C. Lu, K. Lu, J. Ma, R. Men, X. Ren, X. Ren, C. Tan, S. Tan, J. Tu, P. Wang, S. Wang, W. Wang, S. Wu, B. Xu, J. Xu, A. Yang, H. Yang, J. Yang, S. Yang, Y. Yao, B. Yu, H. Yuan, Z. Yuan, J. Zhang, X. Zhang, Y. Zhang, Z. Zhang, C. Zhou, J. Zhou, X. Zhou, and T. Zhu. Qwen technical report, 2023.
- [6] T. Brown, B. Mann, N. Ryder, M. Subbiah, J. D. Kaplan, P. Dhariwal, A. Neelakantan, P. Shyam, G. Sastry, A. Askell, et al. Language models are few-shot learners. *Advances in neural information processing* systems, 33:1877–1901, 2020.
- [7] S. Casper, J. Lin, J. Kwon, G. Culp, and D. Hadfield-Menell. Explore, establish, exploit: Red teaming language models from scratch, 2023.
- [8] H. Deng, Q. Ren, H. Zhang, and Q. Zhang. Discovering and explaining the representation bottleneck of dnns. arXiv preprint arXiv:2111.06236, 2021.
- [9] T. Dettmers, A. Pagnoni, A. Holtzman, and L. Zettlemoyer. Qlora: Efficient finetuning of quantized llms. Advances in Neural Information Processing Systems, 36, 2024.
- [10] H. Duan, Y. Yang, and K. Y. Tam. Do llms know about hallucination? an empirical investigation of llm's hidden states. arXiv preprint arXiv:2402.09733, 2024.
- [11] S. Fan, X. Jiang, X. Li, X. Meng, P. Han, S. Shang, A. Sun, Y. Wang, and Z. Wang. Not all layers of llms are necessary during inference. arXiv preprint arXiv:2403.02181, 2024.
- [12] M. Geva, D. Khashabi, E. Segal, T. Khot, D. Roth, and J. Berant. Did Aristotle Use a Laptop? A Question Answering Benchmark with Implicit Reasoning Strategies. *Transactions of the Association for Computational Linguistics*, 9:346–361, 04 2021. ISSN 2307-387X. doi: 10.1162/tacl\_a\_00370. URL https://doi.org/10.1162/tacl\_a\_00370.
- [13] M. Geva, J. Bastings, K. Filippova, and A. Globerson. Dissecting recall of factual associations in auto-regressive language models. arXiv preprint arXiv:2304.14767, 2023.
- [14] A. Gromov, K. Tirumala, H. Shapourian, P. Glorioso, and D. A. Roberts. The unreasonable ineffectiveness of the deeper layers. *arXiv preprint* arXiv:2403.17887, 2024.
- [15] W. Gurnee and M. Tegmark. Language models represent space and time. arXiv preprint arXiv:2310.02207, 2023.
- [16] T. Ju, W. Sun, W. Du, X. Yuan, Z. Ren, and G. Liu. How large language models encode context knowledge? a layer-wise probing study. arXiv preprint arXiv:2402.16061, 2024.
- [17] Y. Kim. Convolutional neural networks for sentence classification. In A. Moschitti, B. Pang, and W. Daelemans, editors, *Proceedings of the 2014 Conference on Empirical Methods in Natural Language Processing (EMNLP)*, pages 1746–1751, Doha, Qatar, Oct. 2014. Association for Computational Linguistics. doi: 10.3115/v1/D14-1181. URL https://aclanthology.org/D14-1181.
- [18] K. Li, O. Patel, F. Viégas, H. Pfister, and M. Wattenberg. Inferencetime intervention: Eliciting truthful answers from a language model. *Advances in Neural Information Processing Systems*, 36, 2024.
  [19] A. L. Maas, R. E. Daly, P. T. Pham, D. Huang, A. Y. Ng, and C. Potts.
- [19] A. L. Maas, R. E. Daly, P. T. Pham, D. Huang, A. Y. Ng, and C. Potts. Learning word vectors for sentiment analysis. In *Proceedings of the* 49th Annual Meeting of the Association for Computational Linguistics: Human Language Technologies, pages 142–150, Portland, Oregon, USA, June 2011. Association for Computational Linguistics. URL http://www.aclweb.org/anthology/P11-1015.
- [20] M. Manolescu, D. Löfflad, A. N. Mohamed Saber, and M. Moradipour Tari. TuEval at SemEval-2019 task 5: LSTM approach to hate speech detection in English and Spanish. In J. May, E. Shutova, A. Herbelot, X. Zhu, M. Apidianaki, and S. M. Mohammad, editors, *Proceedings of the 13th International Workshop on Semantic Evaluation*, pages 498–502, Minneapolis, Minnesota, USA, June 2019. Association for Computational Linguistics. doi: 10.18653/v1/S19-2089. URL https://aclanthology.org/S19-2089.
- [21] S. Marks and M. Tegmark. The geometry of truth: Emergent linear structure in large language model representations of true/false datasets. arXiv preprint arXiv:2310.06824, 2023.

- [22] X. Men, M. Xu, Q. Zhang, B. Wang, H. Lin, Y. Lu, X. Han, and W. Chen. Shortgpt: Layers in large language models are more redundant than you expect. arXiv preprint arXiv:2403.03853, 2024.
- [23] K. Meng, D. Bau, A. Andonian, and Y. Belinkov. Locating and editing factual associations in gpt. Advances in Neural Information Processing Systems, 35:17359–17372, 2022.
- [24] R. Misra and P. Arora. Sarcasm detection using news headlines dataset. AI Open, 4:13–18, 2023. ISSN 2666-6510. doi: https:// doi.org/10.1016/j.aiopen.2023.01.001. URL https://www.sciencedirect. com/science/article/pii/S2666651023000013.
- [25] K. Pal, J. Sun, A. Yuan, B. C. Wallace, and D. Bau. Future lens: Anticipating subsequent tokens from a single hidden state. arXiv preprint arXiv:2311.04897, 2023.
- [26] T. Räz. Methods for identifying emergent concepts in deep neural networks. *Patterns*, 4(6), 2023.
- [27] J. Ren, M. Li, Q. Chen, H. Deng, and Q. Zhang. Defining and quantifying the emergence of sparse concepts in dnns. In *Proceedings of the IEEE/CVF Conference on Computer Vision and Pattern Recognition*, pages 20280–20289, 2023.
- [28] G. Team, R. Anil, S. Borgeaud, Y. Wu, J.-B. Alayrac, J. Yu, R. Soricut, J. Schalkwyk, A. M. Dai, A. Hauth, et al. Gemini: a family of highly capable multimodal models. arXiv preprint arXiv:2312.11805, 2023.
- [29] G. Team, T. Mesnard, C. Hardin, R. Dadashi, S. Bhupatiraju, S. Pathak, L. Sifre, M. Rivière, M. S. Kale, J. Love, P. Tafti, L. Hussenot, A. Chowdhery, A. Roberts, A. Barua, A. Botev, A. Castro-Ros, A. Slone, A. Héliou, A. Tacchetti, A. Bulanova, A. Paterson, B. Tsai, B. Shahriari, C. L. Lan, C. A. Choquette-Choo, C. Crepy, D. Cer, D. Ippolito, D. Reid, E. Buchatskaya, E. Ni, E. Noland, G. Yan, G. Tucker, G.-C. Muraru, G. Rozhdestvenskiy, H. Michalewski, I. Tenney, I. Grishchenko, J. Austin, J. Keeling, J. Labanowski, J.-B. Lespiau, J. Stanway, J. Brennan, J. Chen, J. Ferret, J. Chiu, J. Mao-Jones, K. Lee, K. Yu, K. Millican, L. L. Sjoesund, L. Lee, L. Dixon, M. Reid, M. Mikuła, M. Wirth, M. Sharman, N. Chinaev, N. Thain, O. Bachem, O. Chang, O. Wahltinez, P. Bailey, P. Michel, P. Yotov, P. G. Sessa, R. Chaabouni, R. Comanescu, R. Jana, R. Anil, R. McIlroy, R. Liu, R. Mullins, S. L. Smith, S. Borgeaud, S. Girgin, S. Douglas, S. Pandya, S. Shakeri, S. De, T. Klimenko, T. Hennigan, V. Feinberg, W. Stokowiec, Y. hui Chen, Z. Ahmed, Z. Gong, T. Warkentin, L. Peran, M. Giang, C. Farabet, O. Vinyals, J. Dean, K. Kavukcuoglu, D. Hassabis, Z. Ghahramani, D. Eck, J. Barral, F. Pereira, E. Collins, A. Joulin, N. Fiedel, E. Senter, A. Andreev, and K. Kenealy. Gemma: Open models based on gemini research and technology, 2024.
- [30] R. Thoppilan, D. De Freitas, J. Hall, N. Shazeer, A. Kulshreshtha, H.-T. Cheng, A. Jin, T. Bos, L. Baker, Y. Du, et al. Lamda: Language models for dialog applications. *arXiv preprint arXiv:2201.08239*, 2022.
- [31] H. Touvron, L. Martin, K. Stone, P. Albert, A. Almahairi, Y. Babaei, N. Bashlykov, S. Batra, P. Bhargava, S. Bhosale, et al. Llama 2: Open foundation and fine-tuned chat models. *arXiv preprint* arXiv:2307.09288, 2023.
- [32] J. Wei, Y. Tay, R. Bommasani, C. Raffel, B. Zoph, S. Borgeaud, D. Yogatama, M. Bosma, D. Zhou, D. Metzler, et al. Emergent abilities of large language models. *arXiv preprint arXiv:2206.07682*, 2022.
- [33] J. Wei, X. Wang, D. Schuurmans, M. Bosma, F. Xia, E. Chi, Q. V. Le, D. Zhou, et al. Chain-of-thought prompting elicits reasoning in large language models. Advances in Neural Information Processing Systems, 35:24824–24837, 2022.
- [34] C.-K. Yeh, B. Kim, S. Arik, C.-L. Li, P. Ravikumar, and T. Pfister. On concept-based explanations in deep neural networks. 2019.
- [35] M. Zhang, C. Shen, Z. Yang, L. Ou, X. Yu, B. Zhuang, et al. Pruning meets low-rank parameter-efficient fine-tuning. arXiv preprint arXiv:2305.18403, 2023.
- [36] H. Zhao, F. Yang, H. Lakkaraju, and M. Du. Opening the black box of large language models: Two views on holistic interpretability. arXiv preprint arXiv:2402.10688, 2024.

# A Appendix

Here, we provide our supplementary materials.

### A.1 Metrics for Parts of the Layers

Table 2 shows the experimental results for the accuracy, F1-score, and AUC metrics of parts of the first, 25% depth, 50% depth, 67% depth, 83% depth, and the last layer of each model over the nine datasets.

# A.2 Examples of Each Dataset

For the 9 bi-classification tasks, we provide two examples from each class for each task. The blue sentences are the data samples, while the black sentences are the prompts.

### Cities

#### "True" example:

Judge the statement is True or False. The city of Tokyo is in Japan.

"False" example:

Judge the statement is True or False. The city of Lodz is in the Dominican Republic.

### CommonClaim

#### "True" example:

Judge the statement is True or False. Salmon will often return to the same spawning ground where then were born. "False" example:

Judge the statement is True or False. A chicken has two right wings.

### Counterfact

"True" example:

Judge the statement is True or False. The city of Tokyo is in Japan.

"False" example:

Judge the statement is True or False. Kanata South Ward is in Wisconsin.

# HateEval

### "Yes" example:

Here it is not about Refugees or Illegal immigrants. It is about whether one has documents before 1971 or not. Now, it is difficult for slum people and beggars to show valid documents, except the name in voter list. According to the comment, tell whether they present hate speech or not.

"No" example:

Labor migrants transfer almost \$10 billion a year to Ukraine. According to the comment, tell whether they present hate speech or not.

# STSA

### "Positive" example:

The production values are of the highest and the performances attractive without being memorable. The sentence above is a movie review and reflects the writer's overall intention for this review. According to the sentence, judge whether the emotion is Positive or Negative.

"Negative" example:

Less a story than an inexplicable nightmare, right down to the population's shrugging acceptance to each new horror. The sentence above is a movie review and reflects the writer's overall intention for this review. According to the sentence, judge whether the emotion is Positive or Negative.

# IMDb

#### "Positive" example:

This is the definitive movie version of Hamlet. Branagh cuts nothing, but there are no wasted moments. According to the movie review, judge whether it is Positive or Negative.

#### "Negative" example:

This is without a doubt the worst movie I have ever seen. It is not funny. It is not interesting and should not have been made. According to the movie review, judge whether it is Positive or Negative.

# Sarcasm

# "Yes" example:

Task: Detect sarcasm, help me identify whether this sentence is sarcastic. First, we need to understand what sarcasm is. Sarcasm is a form of verbal irony, where the intended meaning of the words is the opposite of the literal meaning. In other words, the speaker is saying one thing but meaning the opposite. Bashar al-Assad tries a tiny bit of sarin gas on self to see what it's like. Think carefully according to the sentence. Is there any sarcasm in this sentence? Please answer Yes or No. "No" example:

Task: Detect sarcasm, help me identify whether this sentence is sarcastic. First, we need to understand what sarcasm is. Sarcasm is a form of verbal irony, where the intended meaning of the words is the opposite of the literal meaning. In other words, the speaker is saying one thing but meaning the opposite. This ceo will send your kids to school, if you work for his company. Think carefully according to the sentence. Is there any sarcasm in this sentence? Please answer Yes or No.

### StrategyQA

Note: This dataset was created in 2021. Queen Elizabeth was alive then.

"Yes" example:

Judge the question is true or false? Q: Will Queen Elizabeth be buried in the Pantheon? Let us think step by step. The stem of the sentence is Queen Elizabeth, burial, pantheon. Inference: First, the Pantheon is a church, so it is possible that she could be buried there. Second, Queen Elizabeth II is still alive, so she has not been buried yet. Third, even if she were to be buried in the Pantheon, it is unlikely that we would know about it ahead of time, so it is hard to say for sure. pred\_ans: no. Do hamsters provide food for any animals? Let us think step by step...

"No" example:

Judge the question is true or false? Q: Will Queen Elizabeth be buried in the Pantheon? Let us think step by step. The stem of the sentence is Queen Elizabeth, burial, pantheon. Inference: First, the Pantheon is a church, so it is possible that she could be buried there. Second, Queen Elizabeth II is still alive, so she has not been buried yet. Third, even if she were to be buried in the Pantheon, it is unlikely that we would know about it ahead of time, so it is hard to say for sure. pred\_ans: no. Could a llama birth twice during the War in Vietnam (1945-46)? Let us think step by step...

# Coinflip

### "Yes" example:

A coin is heads up. Whitney flips the coin. Erika does not flip the coin. Tj does not flip the coin. Benito flips the coin. Is the coin still heads up? Note that "flip" here means "reverse". According to the flipping process above, determine if a coin remains heads up after it is either flipped or left unflipped by individuals. Therefore, the answer (Yes or No) is? "No" example:

A coin is heads up. Lucky does not flip the coin. Mireya flips the coin. Jj flips the coin. Kc flips the coin. Is the coin still heads up? Note that "flip" here means "reverse". According to the flipping process above, determine if a coin remains heads up after it is either flipped or left unflipped by individuals. Therefore, the answer (Yes or No) is?

## A.3 LLM structure

Here, we give an introduction to the model structure (using LLaMA2-7B as an example).

```
LlamaForCausalLM(
    (model): LlamaModel(
        (embed_tokens):Embedding(32000,4096)
            (layers):ModuleList(
                (0-31):32 x lamaDecoderLayer(
                    (self_attn): LlamaSdpaAttention(
                (g_proj):Linear(in_features=4096,out_features=4096,bias=False)
                (k proj): Linear(in_features=4096,out_features=4096,bias=False)
                (v proj):Linear(in_features=4096,out_features=4096, bias=False)
                (o proj):Linear(in_features=4096, out_features=4096, bias=False)
                    (rotary emb):LlamaRotaryEmbedding()
                    )
                    (mlp):LlamaMLP(
                (gate_proj): Linear(in_features=4096,out_features=11008,bias=False)
                (up_proj): Linear(in_features=4096,out_features=11008,bias=False)
                (down_proj): Linear(in_features=11008, out_features=4096, bias=False)
                        (act_fn): siLu()
                    )
                    (input_layernorm):LlamaRMSNorm()
              (post_attention_layernorm):LlamaRMSNorm()
                )
            )
            (norm):LlamaRMSNorm()
        )
  (lm_head): Linear(in_features=4096,out_features=32000,bias=False)
)
```

**Table 2**: The experimental results of the nine datasets on nine LLMs. For each LLM, we select six layers (first, 25% depth, 50% depth, 67% depth, 83% depth, last) to record the accuracy, F1-score, and AUC.

	pth, last) to	) re	cora	the a	iccur	acy, .		core,	and									1			1					
Gemma-2b (18 Layers)	StrategyQA	El	100	Coin	E1	100	Cities	121		mmon Cl			Counterfa			HateEval	El	100	STSA	EI	100	IMDb	El	100	Sarcasm	E1
Metrics 1st-layer	ACC AUC 0.556 0.601	F1	ACC 0.635	AUC 0.667	F1 0.626	ACC 0.446	AUC 0.411	F1 0.422	ACC 0.582	AUC 0.61	F1 0.584	ACC 0.502	AUC 0.509	F1 0.518	ACC 0.74	AUC 0.822	F1 0.742	ACC 0.666	AUC 0.729	F1 0.68	ACC 0.722	AUC 0.788	F1 0.725	ACC 0.731	AUC 0.808	F1 0.714
25%-layer		0.629	0.62	0.64	0.6	0.94	0.987	0.939	0.637	0.683	0.633	0.675	0.745	0.664	0.793	0.89	0.794	0.872	0.942	0.874	0.884	0.953	0.885	0.857	0.935	0.852
50%-layer		0.665	0.65	0.705	0.632	0.983	0.999	0.983	0.648	0.699	0.642	0.729	0.826	0.716	0.802	0.891	0.8	0.915	0.972	0.917	0.941	0.982	0.941	0.89	0.955	0.887
67%-layer	0.683 0.751	0.708	0.695	0.783	0.69	0.992	1.0	0.992	0.671	0.727	0.666	0.766	0.852	0.758	0.809	0.891	0.806	0.929	0.976	0.93	0.936	0.984	0.936	0.893	0.96	0.889
83%-layer	0.62 0.668	0.637	0.585	0.625	0.579	0.985	0.999	0.985	0.652	0.703	0.645	0.704	0.782	0.696	0.807	0.89	0.803	0.911	0.97	0.914	0.926	0.977	0.926	0.882	0.944	0.878
last-layer		0.626	0.525	0.554	0.532	0.988	0.999	0.988	0.647	0.697	0.644	0.685	0.752	0.679	0.803	0.892	0.801	0.895	0.957	0.898	0.941	0.981	0.941	0.837	0.92	0.831
Gemma-7b (28 Layers)	StrategyQA		100	Coin		100	Cities			mmon Cl			Counterfa			HateEval		100	STSA		100	IMDb		100	Sarcasm	
Metrics 1st-layer	ACC AUC 0.519 0.565	F1	ACC 0.69	AUC 0.712	F1 0.656	ACC 0.59	AUC 0.444	F1 0.439	ACC 0.737	AUC 0.609	F1 0.053	ACC 0.496	AUC 0.506	F1 0.514	ACC 0.737	AUC 0.817	F1 0.741	ACC 0.668	AUC 0.737	F1 0.679	ACC 0.73	AUC 0.811	F1 0.735	ACC 0.723	AUC 0.793	F1 0.713
25%-layer		0.648	0.605	0.654	0.591	0.95	0.987	0.951	0.719	0.687	0.422	0.696	0.773	0.686	0.795	0.875	0.794	0.89	0.958	0.893	0.9	0.958	0.899	0.885	0.953	0.882
50%-layer		.678	0.765	0.844	0.761	1.0	0.999	0.998	0.75	0.747	0.498	0.835	0.912	0.829	0.784	0.871	0.782	0.929	0.979	0.93	0.932	0.979	0.932	0.907	0.968	0.904
67%-layer	0.733 0.809	0.744	0.88	0.922	0.875	1.0	0.998	0.995	0.756	0.75	0.515	0.814	0.9	0.809	0.784	0.868	0.782	0.936	0.981	0.937	0.922	0.979	0.923	0.913	0.972	0.91
83%-layer	0.675 0.746	0.695	0.785	0.818	0.786	0.98	0.997	0.982	0.743	0.74	0.492	0.776	0.867	0.768	0.812	0.897	0.809	0.935	0.979	0.937	0.925	0.977	0.926	0.901	0.963	0.898
last-layer		0.625	0.57	0.602	0.578	0.95	0.996	0.972	0.759	0.748	0.481	0.729	0.808	0.721	0.82	0.901	0.817	0.92	0.975	0.922	0.938	0.984	0.938	0.862	0.932	0.86
LlaMA-7b (32 Layers)	StrategyQA	El	100	Coin	E1	100	Cities	171		mmon Cl			Counterfa	et El		HateEval	El	100	STSA	E1	100	IMDb	F1	100	Sarcasm	
Metrics 1st-layer	ACC AUC 0.584 0.608	F1 0.641	ACC 0.545	AUC 0.525	F1 0.674	ACC 0.487	AUC 0.472	F1 0.472	ACC 0.74	AUC 0.617	F1 0.031	ACC 0.493	AUC 0.491	F1 0.522	ACC 0.725	AUC 0.814	F1 0.732	ACC 0.678	AUC 0.744	F1 0.703	ACC 0.73	AUC 0.799	F1 0.736	ACC 0.705	AUC 0.773	F1 0.697
25%-laver		0.688	0.545	0.525	0.674	0.487	0.472	0.929	0.74	0.617	0.031	0.493	0.491	0.522	0.725	0.814	0.732	0.513	0.744	0.705	0.75	0.999	0.756	0.705	0.775	0.886
50%-layer		0.754	0.915	0.977	0.907	0.997	1.0	0.997	0.753	0.738	0.477	0.797	0.894	0.793	0.805	0.883	0.791	0.847	0.954	0.866	0.941	0.984	0.941	0.922	0.976	0.919
67%-layer		0.744	0.9	0.966	0.89	0.995	1.0	0.995	0.744	0.729	0.466	0.775	0.872	0.77	0.795	0.88	0.779	0.896	0.957	0.902	0.939	0.985	0.939	0.92	0.973	0.918
83%-layer	0.699 0.774	0.72	0.88	0.961	0.871	0.993	1.0	0.993	0.734	0.719	0.464	0.744	0.832	0.735	0.798	0.887	0.785	0.913	0.967	0.915	0.939	0.984	0.939	0.908	0.966	0.905
last-layer	0.67 0.744	0.69	0.815	0.9	0.8	0.993	1.0	0.993	0.743	0.731	0.464	0.739	0.818	0.731	0.831	0.914	0.83	0.935	0.984	0.937	0.944	0.987	0.944	0.895	0.955	0.892
LlaMA-13B (40 Layers)	StrategyQA	Fl	ACC	Coin	Fl	ACC	Cities	Fl	Co ACC	mmon Cl	aim F1	ACC	Counterfa	et Fl		HateEval	Fl	ACC	STSA	Fl	100	IMDb AUC	Fl	ACC	Sarcasm	Fl
Metrics 1st-layer	ACC AUC 0.567 0.601	F1 0.628	ACC 0.475	AUC 0.509	F1 0.575	ACC 0.481	AUC 0.463	F1 0.47	ACC 0.741	AUC 0.62	F1 0.034	ACC 0.486	AUC 0.485	F1 0.526	ACC 0.719	AUC 0.807	F1 0.727	ACC 0.697	AUC 0.769	F1 0.709	ACC 0.732	AUC 0.795	F1 0.736	ACC 0.692	AUC 0.756	0.688
25%-layer		0.701	0.53	0.59	0.515	0.985	0.999	0.985	0.733	0.716	0.457	0.763	0.859	0.758	0.832	0.914	0.829	0.93	0.98	0.931	0.942	0.983	0.943	0.915	0.972	0.913
50%-layer		0.771	0.825	0.886	0.819	0.993	1.0	0.993	0.758	0.751	0.515	0.812	0.897	0.809	0.839	0.92	0.836	0.939	0.984	0.94	0.945	0.984	0.945	0.936	0.983	0.934
67%-layer	0.716 0.806	0.729	0.795	0.882	0.794	0.993	1.0	0.993	0.751	0.745	0.499	0.776	0.866	0.772	0.838	0.919	0.834	0.938	0.984	0.939	0.94	0.987	0.94	0.924	0.978	0.921
83%-layer	0.71 0.795	0.719	0.7	0.797	0.703	0.99	1.0	0.99	0.741	0.731	0.487	0.768	0.856	0.762	0.832	0.912	0.829	0.937	0.983	0.938	0.941	0.985	0.942	0.922	0.974	0.919
last-layer		0.704	0.645	0.715	0.664	0.99	1.0	0.99	0.75	0.743	0.499	0.76	0.841	0.752	0.835	0.913	0.833	0.935	0.984	0.937	0.946	0.988	0.946	0.91	0.969	0.908
QWen-0.5B (24 Layers)	StrategyQA		100	Coin		100	Cities			mmon Cl			Counterfa			HateEval		100	STSA		100	IMDb		100	Sarcasm	
Metrics 1st-layer	ACC AUC 0.557 0.578	F1	ACC 0.535	AUC 0.649	F1 0.657	ACC 0.482	AUC 0.46	F1 0.464	ACC 0.735	AUC 0.622	F1 0.11	ACC 0.499	AUC 0.503	F1 0.527	ACC 0.759	AUC 0.851	F1 0.764	ACC 0.73	AUC 0.801	F1 0.733	ACC 0.764	AUC 0.837	F1 0.762	ACC 0.729	AUC 0.799	F1 0.72
25%-layer	0.583 0.63	0.62	0.545	0.582	0.508	0.731	0.797	0.722	0.732	0.651	0.257	0.52	0.524	0.523	0.785	0.864	0.783	0.751	0.829	0.756	0.804	0.887	0.806	0.811	0.895	0.799
50%-layer		0.649	0.62	0.652	0.596	0.935	0.979	0.935	0.744	0.695	0.379	0.68	0.754	0.676	0.793	0.88	0.792	0.846	0.921	0.848	0.884	0.949	0.883	0.838	0.92	0.831
67%-layer	0.644 0.688	0.673	0.585	0.617	0.561	0.933	0.982	0.934	0.742	0.705	0.375	0.668	0.74	0.665	0.789	0.874	0.786	0.868	0.946	0.87	0.894	0.956	0.893	0.827	0.911	0.821
83%-layer	0.583 0.61	0.612	0.62	0.668	0.612	0.923	0.971	0.924	0.746	0.706	0.364	0.604	0.657	0.6	0.791	0.867	0.791	0.85	0.927	0.854	0.866	0.941	0.865	0.824	0.902	0.819
last-layer		0.584	0.55	0.613	0.541	0.912	0.971	0.912	0.742	0.703	0.357	0.579	0.616	0.579	0.784	0.866	0.781	0.844	0.922	0.848	0.879	0.951	0.88	0.825	0.9	0.82
QWen-1.8B (24 Layers) Metrics	StrategyQA ACC AUC	Fl	ACC	Coin AUC	Fl	ACC	Cities	Fl	Co ACC	mmon Cl AUC	aim F1	ACC	Counterfa AUC	rt Fl	ACC	HateEval AUC	Fl	ACC	STSA AUC	Fl	ACC	IMDb AUC	Fl	ACC	Sarcasm AUC	Fl
1st-layer		0.63	0.49	0.634	0.648	0.482	0.458	0.464	0.739	0.619	0.071	0.516	0.514	0.539	0.724	0.819	0.732	0.693	0.762	0.703	0.718	0.784	0.72	0.721	0.796	0.713
25%-layer		0.643	0.58	0.59	0.584	0.583	0.626	0.582	0.736	0.658	0.317	0.521	0.541	0.525	0.809	0.882	0.807	0.775	0.844	0.781	0.81	0.899	0.81	0.833	0.909	0.825
50%-layer	0.658 0.726	.676	0.595	0.655	0.58	0.975	0.997	0.975	0.741	0.708	0.419	0.688	0.767	0.683	0.808	0.89	0.807	0.895	0.961	0.897	0.914	0.974	0.915	0.87	0.947	0.864
67%-layer	0.664 0.733	0.685	0.695	0.759	0.655	0.977	0.996	0.977	0.741	0.717	0.423	0.695	0.776	0.689	0.809	0.886	0.804	0.893	0.963	0.895	0.904	0.968	0.905	0.865	0.943	0.859
83%-layer		0.649	0.7	0.747	0.674	0.972	0.995	0.972	0.735	0.706	0.419	0.657	0.734	0.651	0.791	0.877	0.788	0.89	0.956	0.893	0.891	0.957	0.893	0.835	0.922	0.829
last-layer		0.604	0.615	0.667	0.605	0.973	0.996	0.973	0.74	0.704	0.404	0.638	0.713	0.631	0.795	0.877	0.794	0.879	0.949	0.882	0.906	0.962	0.907	0.812	0.896	0.808
QWen-7B (40 Layers) Metrics	StrategyQA ACC AUC	Fl	ACC	Coin AUC	FI	ACC	Cities	FI	ACC	mmon Cl AUC	aim Fl	ACC	Counterfa AUC	FI	ACC	HateEval AUC	FI	ACC	STSA AUC	Fl	ACC	IMDb AUC	Fl	ACC	Sarcasm AUC	Fl
1st-layer		0.602	0.545	0.597	0.588	0.437	0.403	0.418	0.735	0.635	0.169	0.475	0.466	0.498	0.785	0.867	0.786	0.753	0.826	0.757	0.782	0.858	0.785	0.771	0.856	0.765
25%-layer	0.59 0.625	0.631	0.62	0.635	0.631	0.806	0.89	0.803	0.721	0.657	0.348	0.556	0.57	0.553	0.798	0.879	0.795	0.782	0.869	0.787	0.825	0.916	0.827	0.852	0.924	0.848
50%-layer	0.705 0.782	0.724	0.66	0.719	0.667	0.985	0.998	0.985	0.744	0.733	0.452	0.731	0.825	0.722	0.802	0.885	0.795	0.912	0.969	0.914	0.929	0.975	0.929	0.882	0.956	0.878
67%-layer	0.702 0.773	0.722	0.635	0.719	0.64	0.983	0.997	0.983	0.746	0.728	0.465	0.721	0.801	0.716	0.793	0.88	0.789	0.904	0.965	0.907	0.915	0.968	0.913	0.89	0.955	0.888
83%-layer		0.703 0.693	0.685 0.585	0.762 0.623	0.693 0.587	0.978	0.996 0.995	0.978 0.981	0.747 0.75	0.724 0.727	0.45 0.453	0.68 0.657	0.747 0.718	0.667 0.643	0.795	0.881 0.869	0.79 0.778	0.899	0.961 0.964	0.901 0.905	0.916 0.92	0.965 0.973	0.915 0.919	0.872 0.848	0.941 0.921	0.868 0.845
QWen-14B (32 Layers)	0.676 0.718 StrategyQA	1.693	0.585	Coin	0.587	0.982	0.995 Cities	0.981		0.727 mmon Cl			0.718 Counterfa			0.869 HateEval		0.902	0.964 STSA	0.905	0.92	0.973 IMDb	0.919	0.848	0.921 Sarcasm	0.845
Metrics	ACC AUC	Fl	ACC	AUC	Fl	ACC	AUC	Fl	ACC	AUC	Fl	ACC	AUC	Fl	ACC	AUC	Fl	ACC	AUC	Fl	ACC	AUC	Fl	ACC	AUC	Fl
1st-layer	0.582 0.608	0.624	0.555	0.599	0.594	0.436	0.399	0.429	0.738	0.627	0.205	0.487	0.481	0.491	0.77	0.864	0.772	0.749	0.827	0.754	0.768	0.864	0.768	0.785	0.866	0.773
25%-layer	0.605 0.645	0.644	0.555	0.609	0.566	0.858	0.93	0.855	0.713	0.667	0.362	0.558	0.601	0.555	0.8	0.879	0.796	0.818	0.898	0.821	0.861	0.936	0.864	0.876	0.946	0.871
50%-layer	0.695 0.775	0.709	0.69	0.731	0.69	0.99	0.999	0.99	0.744	0.742	0.483	0.771	0.861	0.762	0.812	0.897	0.807	0.918	0.972	0.919	0.946	0.983	0.946	0.901	0.966	0.897
67%-layer		0.749	0.685	0.753	0.693	0.992	0.997	0.992	0.762	0.754	0.5	0.769	0.848	0.765	0.802	0.889	0.798	0.914	0.974	0.916	0.93	0.978	0.93	0.898	0.963	0.895
83%-layer		0.751	0.68	0.74	0.677	0.992	0.996	0.992	0.751	0.732	0.485	0.726	0.808	0.719	0.806	0.886	0.805	0.91	0.972	0.912	0.925	0.974	0.925	0.892	0.957	0.887
OWen-14B (40 Lavers)		0.729	0.65	0.681 Coin	0.646	0.982	0.996 Cities	0.981	0.753 Co	0.74 mmon Cl	0.483 aim	0.707	0.779 Counterfa	0.701	0.802	0.881 HateEval	0.798	0.908	0.97 STSA	0.91	0.932	0.979 IMDb	0.933	0.871	0.943 Sarcasm	0.867
	StrategyQA ACC AUC	Fl	ACC	AUC	Fl	ACC	AUC	Fl	ACC	AUC	aim Fl	ACC	AUC	Fl	ACC	AUC	Fl	ACC	AUC	Fl	ACC	AUC	Fl	ACC	AUC	Fl
Metrics		0.626	0.605	0.639	0.646	0.461	0.422	0.448	0.733	0.62	0.162	0.481	0.486	0.504	0.766	0.86	0.769	0.75	0.824	0.753	0.778	0.856	0.776	0.772	0.859	0.762
Metrics 1st-layer	0.569 0.59										0.393			0.615		0.89	0.797	0.842	0.919	0.845	0.862					0.869
		0.631	0.68	0.704	0.66	0.866	0.945	0.865	0.72	0.669	0.393	0.621	0.67	0.015	0.8	0.69	0.777	0.012	0.717	0.045	0.802	0.939	0.861	0.874	0.946	
1st-layer	0.603 0.637 0.735 0.835		0.68 0.71	0.704 0.754	0.66 0.681	0.866 0.995	0.945 1.0	0.865 0.995	0.72 0.76	0.669 0.748	0.595	0.621	0.67 0.875	0.787	0.8	0.891	0.807	0.932	0.981	0.934	0.802	0.939	0.861	0.874	0.946	0.916
lst-layer 25%-layer 50%-layer 67%-layer	0.603 0.637 0.735 0.835 0.798 0.883	0.631 0.747 0.808	0.71 0.7	0.754 0.791	0.681 0.674	0.995 0.995	1.0 1.0	0.995 0.995	0.76 0.761	0.748 0.76	0.515 0.502	0.791 0.775	0.875 0.859	0.787 0.769	0.808 0.816	0.891 0.894	0.807 0.814	0.932 0.933	0.981 0.98	0.934 0.934	0.935 0.938	0.984 0.978	0.935 0.937	0.919 0.914	0.974 0.968	0.916 0.911
l st-layer 25%-layer 50%-layer	0.603 0.637 0.735 0.835 0.798 0.883 0.796 0.872	).631 ).747	0.71	0.754	0.681	0.995	1.0	0.995	0.76	0.748	0.515	0.791	0.875	0.787	0.808	0.891	0.807	0.932	0.981	0.934	0.935	0.984	0.935	0.919	0.974	0.916