Curriculum Dataset Distillation

Zhiheng Ma^{1,3,4*} Anjia Cao^{2*} Funing Yang² Xing Wei^{2†}

¹Shenzhen University of Advanced Technology ²School of Software Engineering, Xi'an Jiaotong University ³Guangdong Provincial Key Laboratory of Computility Microelectronics ⁴Shenzhen Institute of Advanced Technology, Chinese Academy of Sciences {caoanjia7, moolink}@stu.xjtu.edu.cn zh.ma@siat.ac.cn weixing@mail.xjtu.edu.cn




Figure 1: **ImageNet-1K Distillation Comparison: our method vs. SRe**²L [1]. In contrast to SRe²L, which often results in images with repetitive patterns, our approach creates synthetic images with a much richer diversity of patterns.

Abstract

Most dataset distillation methods struggle to accommodate large-scale datasets due to their substantial computational and memory requirements. In this paper, we present a curriculum-based dataset distillation framework designed to harmonize scalability with efficiency. This framework strategically distills synthetic images, adhering to a curriculum that transitions from simple to complex. By incorporating curriculum evaluation, we address the issue of previous methods generating images that tend to be homogeneous and simplistic, doing so at a manageable computational cost. Furthermore, we introduce adversarial optimization towards synthetic images to further improve their representativeness and safeguard against their overfitting to the neural network involved in distilling. This enhances the generalization capability of the distilled images across various neural network architectures and also increases their robustness to noise. Extensive experiments demonstrate that our framework sets new benchmarks in large-scale dataset distillation, achieving substantial improvements of 11.1% on Tiny-ImageNet, 9.0% on ImageNet-1K, and 7.3% on ImageNet-21K. The source code will be released to the community.

^{*}Equal contribution

[†]Corresponding author

1 Introduction

Dataset distillation, as elucidated by [2], entails compressing the original dataset into a significantly smaller synthetic dataset. This streamlined synthetic dataset confers pronounced advantages, particularly in improving data storage efficacy, fortifying privacy safeguards, and expediting training processes [3–6, 1, 7]. Furthermore, the utility of this approach has been effectively demonstrated across various downstream applications, as evidenced in domains such as continual learning [8, 9] and neural architecture search [10].

A considerable number of algorithms for dataset distillation have approached the problem as a bi-level optimization task [2, 9]. This methodology involves an inner loop that focuses on updating the model and an outer loop for refining synthetic data. These strategies have shown significant advances in small-scale datasets such as MNIST and CIFAR [11], which are known for their relatively low image resolutions and data volume. The outer loop, which evaluates the original data on the network trained with the synthetic data, ensures alignment between these two datasets. However, a major challenge arises from the high computational and memory costs associated with performing multiple unrolled iterations within the bi-level optimization framework. This limitation greatly hinders the application of bi-level-based methods to more complex real-world datasets like ImageNet [12].

Recently, Yin *et al.* unveiled SRe²L [1], an innovative approach that decouples bi-level optimization into discrete processes, achieving commendable dataset distillation efficacy on ImageNet. Initially, the method involves training a neural network on the original dataset, succeeded by applying the model inversion technique [13–16] to generate a synthetic dataset from the trained model. The last step involves the adoption of data augmentation and relabeling strategies [17] to substantially enhance dataset diversity. Remarkably, SRe²L obviates the necessity for evaluation on the original dataset by leveraging the network, trained on the original data, as an effective surrogate. This strategy significantly decreases computational demands, thereby facilitating scalability to large-scale datasets.

However, our analysis highlights a significant concern related to the data diversity generated by $SRe^{2}L$, as depicted in Figure 1. The recurrence of repetitive patterns in synthetic images leads to a decrease in the efficiency of $SRe^{2}L$, limiting its ability to comprehensively represent the original data distribution. Two key factors collectively contribute to this problem. First, $SRe^{2}L$ lacks explicit guidance from evaluations conducted on the original dataset. Therefore, it cannot identify which parts of the samples should be further distilled. Second, the model inversion technique tends to generate patterns that are most representative – or, in other terms, simpler – from the perspective of the trained "teacher" models. This leads to the synthetic dataset's insufficient exploration of complex patterns and the issue of image homogenization.

Building on this analysis, we propose a method called Curriculum Dataset Distillation (CUDD) that harmonizes scalability with representational diversity. This approach segments the creation of the synthetic dataset into a series of curricular stages, systematically synthesizing images in a progression from simple to complex to ensure comprehensive coverage of the original patterns. At the beginning of each curriculum, we first evaluate the original dataset through a "student" neural network trained on all synthetic samples of prior curriculum to identify data instances that cannot be accurately classified, indicating areas where representational diversity is lacking.

However, the volume of the misclassified subset significantly exceeds the capacity of the synthetic dataset, necessitating further compression and representation by fewer synthetic samples. To maximize data efficiency in curriculum learning, we aim to increase the difficulty of the synthetic data as much as possible without compromising its alignment with the misclassified subset and its semantic correctness. The objective function is tripartite, encapsulating the essence of our method's innovation. The first component ensures that synthetic images are classified accurately by a "teacher" network trained on the original dataset, thus ensuring the semantic correctness of the synthetic samples. The second component, an explicit regularization term, aligns the synthetic images with the intricacies of the misclassified subset, maintaining fidelity to the most challenging data aspects. Lastly, the adversarial loss from the "student" network is strategically applied to further increase the difficulty and differentiate newly generated synthetic samples from all prior ones. As curriculum learning progresses, the capability of the "student" network gradually approaches that of the "teacher" network, providing increasingly effective adversarial feedback to generate more complex patterns.

Comprehensive experiments validate CUDD's superior performance, outstripping prior state-ofthe-art methods across all real-world benchmark datasets. Specifically, CUDD achieves average improvements of 11.1% on Tiny-ImageNet [18], 9.0% on ImageNet-1K [12], and 7.3% on ImageNet-21K [19], and notably doubles the performance on heterogeneous architectures such as DeiT-Tiny [20] and MLP-Mixer [21].

2 Method

2.1 Advantages and Limitations of Prior Methods

Utilizing an extensive labeled dataset $\mathcal{T} = \{(x_i, y_i)\}_{i=1}^{|\mathcal{T}|}$, dataset distillation [2, 22] aims to generate a significantly smaller synthetic dataset $\mathcal{S} = \{(\tilde{x}_i, y_i)\}_{i=1}^{|\mathcal{S}|}$, where $|\mathcal{S}| \ll |\mathcal{T}|$. In this context, x denotes the original image, whereas \tilde{x} signifies the synthetic image of identical resolution. The objective is to ensure that in the process of training any neural networks, the employment of synthetic datasets as substitutes for original datasets maintains equivalent performance while significantly diminishing the training costs. The dataset distillation can be formulated as a bi-level optimization task:

$$\mathcal{S}^* := \underset{\mathcal{S}}{\operatorname{arg\,min}} \mathcal{L}_{\operatorname{ce}}(\phi^*, \mathcal{T})$$

s.t. $\phi^* := \underset{\phi}{\operatorname{arg\,min}} \mathcal{L}_{\operatorname{ce}}(\phi, \mathcal{S}).$ (1)

In this framework, the inner optimization pertains to refining the proxy neural network ϕ using the synthetic dataset S, whereas the outer optimization involves assessing the performance of this optimized network ϕ^* on the original dataset T. However, achieving the optimal solution for this problem presents considerable challenges. This difficulty arises primarily because the inner optimization does not constitute a convex problem, and the sheer number of parameters in both the neural network and the synthetic dataset is substantial. Various methodologies, as referenced in the literature [2, 9], employ implicit gradient techniques, calculating these gradients through back-propagation across the unrolled computational graph. Nonetheless, these methods frequently encounter significant computational and memory demands [3, 23], which pose substantial barriers when attempting to scale to extensive datasets like ImageNet [12].

Conversely, SRe²L [1] introduces a disentangled framework that directly generates the synthetic dataset via the model inversion technique [13–16]. This process is distinct in that it does not require feedback evaluation on the original dataset:

$$\theta^* := \operatorname*{arg\,min}_{\theta} \mathcal{L}_{ce}(\theta, \mathcal{T}),\tag{2}$$

$$\mathcal{S}^* := \operatorname*{arg\,min}_{\mathcal{S}} \mathcal{L}_{\mathsf{ce+bn}}(\theta^*, \mathcal{S}). \tag{3}$$

The above formulations succinctly elucidate the SRe²L approach. Initially, in the phase described by Equation (2), the methodology begins with training a teacher network using the original dataset. Subsequently, the phase specified in Equation (3) is focused on generating the synthetic dataset from the teacher network. This generation process is accomplished by directly optimizing synthetic images from random noise. The overarching aim is to reconstruct the predictions and the batch statistics of the original dataset, employing both a standard cross-entropy loss \mathcal{L}_{ce} and a batch statistic loss \mathcal{L}_{bn} :

$$\mathcal{L}_{\mathrm{bn}} = \sum_{l} \|\mu_l(X_{\mathcal{S}}) - \mathrm{BN}_l^{\mu}\|_2 + \|\sigma_l(X_{\mathcal{S}}) - \mathrm{BN}_l^{\sigma}\|_2, \tag{4}$$

where $\mu_l(X_S)$ and $\sigma_l(X_S)$ denote the batch statistics of the synthetic images preceding each batch normalization layer, with l indicating the layer index. Furthermore, BN_l^{μ} and BN_l^{σ} represent the respective trained parameters for each batch normalization layer.

Initially developed for white-box inverse attacks on neural networks [24, 25], the model inversion technique has since found widespread application in various fields, such as knowledge distillation [26, 16, 27], network compression [28–30], and continual learning [31, 32], noted for its ability to replace the need for the original dataset. However, its application to dataset distillation encounters specific challenges: first, the absence of feedback evaluation on the original dataset implies that the synthetic dataset might not comprehensively represent the entire original data distribution; second, while model inversion is adept at producing highly representative patterns, it often falls short in exploring more complex and rare patterns. This limitation is evident in the comparison presented in Figure 1. Building

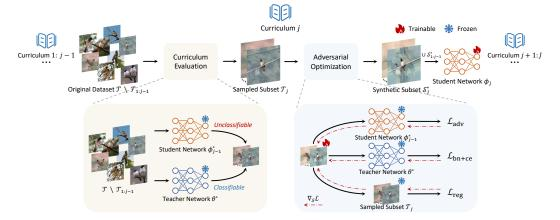


Figure 2: **Curriculum Dataset Distillation Overview**. A single curriculum comprises three key phases: 1) Initial selection of samples from the original dataset that are misclassified by the previous curriculum's student network but correctly identified by the teacher network, serving as seeds for synthetic sample generation. 2) Optimization of synthetic samples using the objective function detailed in Equation (6). 3) Integration of both existing and newly synthesized samples to train an updated student network.

on this analysis, we propose a curriculum dataset distillation (CUDD) that integrates the strengths of previous methods. This strategy is founded on key principles: 1) reintroducing feedback evaluation of the original dataset while maintaining a controlled increment in computational expense, and 2) motivating the model to generate a diverse array of samples, facilitating exploration from simpler to more complex patterns.

2.2 Curriculum Dataset Distillation

We commence by segregating the synthetic dataset into J distinct, non-overlapping subsets, expressed as $\bigcup_{j=1}^{J} S_j = S$, with J signifying the aggregate number of curricula. The strategy is structured to sequentially generate synthetic subsets, progressing through each curriculum in turn.

Curriculum Feedback Evaluation. Initially, a teacher neural network is trained, with its corresponding weights denoted as θ^* , employing the complete original dataset \mathcal{T} , as explicated in Equation (2). In the bi-level optimization method, each iteration necessitates an evaluation of the original dataset, a process that presents significant scalability challenges. In contrast, SRe²L omits explicit evaluation of the original dataset. We introduce a mediating strategy between these two methods, implementing feedback evaluation at the onset of each curriculum:

Init
$$S_j$$
 with $\mathcal{T}_j \sim R(\theta^*, \mathcal{T} \setminus \mathcal{T}_{1:j-1}) \cap W(\phi_{j-1}^*, \mathcal{T} \setminus \mathcal{T}_{1:j-1}),$ (5)

where ϕ_{j-1}^* symbolizes the weight of the preceding student neural network trained on $S_{1:j-1}^*$. The function $R(\theta^*, \mathcal{T} \setminus \mathcal{T}_{1:j-1})$ selects correctly classified samples from $\mathcal{T} \setminus \mathcal{T}_{1:j-1}$ using the teacher network θ^* . Conversely, $W(\phi_{j-1}^*, \mathcal{T} \setminus \mathcal{T}_{1:j-1})$ identifies misclassified samples, acting as the erroneous subset selector.

As delineated in Equation (5), we perform a random sampling without replacement of a subset T_j from instances that are correctly classified by the teacher model yet misclassified by the preceding student model. Importantly, the subset T_j is meticulously curated to mirror the size of S_j , thereby ensuring that $|T_j| = |S_j|$. This facilitates the initialization of S_j with the elements of T_j . This strategy, grounded in the easy-to-hard training paradigm common in curriculum learning [33, 34], presents multiple advantages: it ensures synthetic image diversity by progressively increasing difficulty, facilitates foundational feature learning with simpler images initially using a limited set, addresses more complex situations with a larger image pool in later stages, and permits reusing previously generated synthetic images, eliminating the need for their regeneration.

Adversarial Data Optimization. Typically, given the significantly lower quantity of synthetic images compared to the original images, the subset T_j can cover only a minimal fraction of the misclassified images. Solely employing the previously mentioned initialization method is markedly insufficient.

Algorithm 1 Curriculum Dataset Distillation

Input: original dataset \mathcal{T} , pre-trained teacher network θ^* , number of curricula Jfor j = 1 to J do if j = 1 then \triangleright Omit the adversarial loss in Equation. (6) \triangleright Initialize S_j via correct subset selection: $\mathcal{T}_j \sim R(\theta^*, \mathcal{T}), S_j \leftarrow \mathcal{T}_j$ else \triangleright Initialize S_j via feedback evaluation on ϕ_{j-1}^* : $\mathcal{T}_j \sim R(\theta^*, \mathcal{T} \setminus \mathcal{T}_{1:j-1}) \cap W(\phi_{j-1}^*, \mathcal{T} \setminus \mathcal{T}_{1:j-1})$ $S_j \leftarrow \mathcal{T}_j$ end if repeat \triangleright Compute distillation loss $\mathcal{L}(\theta^*, \phi_{j-1}^*, \mathcal{T}_j, S_j)$ according to Equation. (6) \triangleright Update S_j with respect to the loss: $S_j \leftarrow S_j - \nabla_{S_j} \mathcal{L}(\theta^*, \phi_{j-1}^*, \mathcal{T}_j, S_j)$ until S_j converged, $S_j^* \leftarrow S_j$ \triangleright Unify the synthetic dataset: $S_{1:j}^* \leftarrow S_{1:j-1}^* \cup S_j^*$ \triangleright Train the student network on $S_{1:j}^*$ to get ϕ_j^* end for Output: The final synthetic dataset $S \leftarrow S_{1:J}^*$

Consequently, we introduce our synthetic data optimization objective, which integrates an adversarial loss to further increase the difficulty and data efficiency of each synthetic image:

$$\mathcal{S}_{j}^{*} := \underset{\mathcal{S}_{j}}{\operatorname{arg\,min}} \mathcal{L}_{\operatorname{ce+bn}}(\theta^{*}, \mathcal{S}_{j}) + \alpha_{\operatorname{reg}} \mathcal{L}_{\operatorname{reg}}(\mathcal{T}_{j}, \mathcal{S}_{j}) + \alpha_{\operatorname{adv}} \mathcal{L}_{\operatorname{adv}}(\phi_{j-1}^{*}, R(\theta^{*}, \mathcal{S}_{j})).$$
(6)

Our objective encompasses three components; the first component aligns with SRe²L (Equation (3)), focusing on distilling synthetic images through model inversion from the teacher network, which is trained on the original dataset. From the curriculum learning viewpoint, this goal further suggests that the synthetic images are expected to be accurately classified by the teacher network. The second component is a regularization loss, ensuring that S_j remains aligned with its initial state T_j . This is realized through the adoption of a Mean Squared Error (MSE) loss, applicable within either the pixel or the teacher network's feature space. Our experimental results reveal that the regularization loss \mathcal{L}_{reg} significantly enhances diversity and acts as a complement to \mathcal{L}_{ce+bn} . While \mathcal{L}_{ce+bn} ensures that S is derived from a proxy distribution akin to the original data distribution, it does not ensure the uniqueness of each sample. Conversely, \mathcal{L}_{reg} , by sampling \mathcal{T}_j from \mathcal{T} without replacement, ensures each synthetic sample's distinctiveness.

The third component of our approach is the adversarial loss. Instead of employing the cross-entropy loss, we utilize the non-saturating loss, which has been demonstrated to be more effective in adversarial training contexts, as evidenced in the literature [35, 36]:

$$\mathcal{L}_{adv} = -\frac{1}{N} \sum_{i=1}^{N} \sum_{c=1}^{C} \mathbb{1}[y_i = c] \log(1 - F(\phi_{j-1}^*, \tilde{x}_i)^{[c]}), \quad \text{s.t.} \quad (\tilde{x}_i, y_i) \in R(\theta^*, \mathcal{S}_j), \tag{7}$$

where N signifies the batch size, C stands for the overall class count, (\tilde{x}_i, y_i) denotes the pair of a synthetic image and its associated label, and $F(\phi_{j-1}^*, \tilde{x}_i)$ signifies the softmax output of the student network. This objective is to further push the synthetic images towards the decision boundary to improve the informativeness of the synthetic images. It should be emphasized that the adversarial loss is selectively applied to images accurately identified by the teacher network, denoted as $R(\theta^*, S_j)$. This approach ensures the prevention of synthetic image collapse.

Student Network Training. Following the generation of synthetic images for the current curriculum, we integrate these with all synthetic images produced in previous curricula to train the new student network for the subsequent curriculum. To further augment diversity, we also implement the relabeling technique [17] utilized in SRe²L:

$$\phi_j^* := \operatorname*{arg\,min}_{\phi} \mathcal{L}_{\operatorname{ce}}(\phi, \mathcal{S}_{1:j}^*). \tag{8}$$

	Dataset	Tiny-In	nageNet		Imagel	Net-1K		ImageN	Net-21K
Architecture	IPC	50	100	10	50	100	200	10	20
ResNet-18	SRe ² L [1] CUDD (Ours)	$\begin{array}{c} 41.1 {\scriptstyle \pm 0.4} \\ \textbf{55.6} {\scriptstyle \pm 0.2} \end{array}$	$\begin{array}{c} 49.7 \scriptstyle{\pm 0.3} \\ \textbf{56.8} \scriptstyle{\pm 0.2} \end{array}$	$\begin{array}{c} 21.3 {\scriptstyle \pm 0.6} \\ \textbf{39.0} {\scriptstyle \pm \textbf{0.4}} \end{array}$	$\begin{array}{c} 46.8 {\scriptstyle \pm 0.2} \\ \textbf{57.4} {\scriptstyle \pm \textbf{0.2}} \end{array}$	$52.8{\scriptstyle\pm0.3}\atop{61.3{\scriptstyle\pm0.1}}$	$\begin{array}{c} 57.0 \scriptstyle \pm 0.4 \\ \textbf{65.0} \scriptstyle \pm \textbf{0.1} \end{array}$	$\begin{array}{c} 19.3 \scriptstyle{\pm 0.3^{\ast}} \\ \textbf{28.0} \scriptstyle{\pm 0.2} \end{array}$	$\begin{array}{c} 21.6 {\scriptstyle \pm 0.3^{\ast}} \\ \textbf{34.9} {\scriptstyle \pm 0.1} \end{array}$
ResNet-50	SRe ² L [1] CUDD (Ours)	$\begin{array}{c} 42.2{\scriptstyle\pm0.5}\\ \textbf{57.0}{\scriptstyle\pm0.2}\end{array}$	51.2±0.4 58.8±0.4	$\begin{array}{c} 28.4{\scriptstyle\pm0.1}\\ \textbf{46.2}{\scriptstyle\pm0.6}\end{array}$	$55.6{\scriptstyle \pm 0.3} \\ \textbf{63.6}{\scriptstyle \pm 0.2}$	61.0±0.4 66.7±0.3	$\begin{array}{c} 64.6{\scriptstyle\pm0.3}\\ \textbf{68.6}{\scriptstyle\pm0.2}\end{array}$	28.6±0.4* 34.1±0.4	$\begin{array}{c} 30.5{\scriptstyle\pm0.2^{*}}\\ \textbf{36.1}{\scriptstyle\pm0.1}\end{array}$
ResNet-101	SRe ² L [1] CUDD (Ours)	$\begin{array}{c} 42.5{\scriptstyle\pm0.2}\\ \textbf{57.4{\scriptstyle\pm0.3}}\end{array}$	51.5±0.3 59.4 ±0.5	$\begin{array}{c} 30.9 {\scriptstyle \pm 0.1} \\ \textbf{46.8} {\scriptstyle \pm 0.3} \end{array}$	$60.8 {\scriptstyle \pm 0.5} \\ 64.9 {\scriptstyle \pm 0.3}$	$\begin{array}{c} 62.8{\scriptstyle\pm0.2}\\ \textbf{67.2{\scriptstyle\pm0.1}}\end{array}$	65.9 _{±0.3} 69.0 _{±0.2}	29.0±0.3* 35.4±0.4	$\begin{array}{c} 32.5 {\scriptstyle \pm 0.1^{\ast}} \\ \textbf{36.9} {\scriptstyle \pm \textbf{0.3}} \end{array}$

Table 1: Comparisons on large-scale datasets. CUDD achieves state-of-the-art performance across all evaluated neural network architectures, under various images per class (IPC) configurations, and across all evaluated datasets. * denotes results obtained using the official code, while other results are directly taken from the original paper [1].

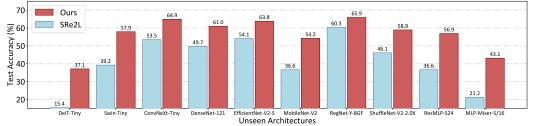


Figure 3: Comparisons on heterogeneous architectures. CUDD achieves state-of-the-art performance on all 10 heterogeneous architectures with substantial leads. Experiments are conducted on ImageNet-1K using 50 images per class.

It is noteworthy that once the complete synthetic dataset is generated, both the teacher and student networks can be discarded, retaining solely the synthetic dataset for downstream tasks. The entirety of our algorithm is delineated in Algorithm 1. Given that the initial curriculum lacks a trained student network, we omit adversarial loss and select T_1 from T only via the correct subset selection function.

3 Experiments

3.1 Dataset and Implementation Details

We evaluate CUDD on various datasets, including : Tiny-ImageNet [18], ImageNet-1K [12], ImageNet-21K-P [19], CIFAR-10 and CIFAR-100 [11].

In line with previous research practices [3, 4], we employ the "Images Per Class" (IPC) metric to indicate the capacity of the synthetic dataset. To uphold the diversity of the synthetic data, the number of curriculum stages, denoted as J, should grow in tandem with the increase in IPC. To strike a balance between scalability and effectiveness, we configure the growth of J to follow a logarithmic increase with respect to IPC. More precisely, we define J as follows: $J = \max(0, \lfloor log_2(\frac{IPC}{5}) \rfloor) + 1$. For the hyperparameters specified in Equation (6), we set $\alpha_{reg} = \alpha_{adv} = 1$. Regarding the proxy neural network architecture for dataset distillation, we generally employ ResNet-18 unless otherwise specified, consistent with the architecture used in SRe²L. For Tiny-ImageNet, the first 7×7 Conv layer of ResNet-18 is replaced by a 3×3 Conv layer and the maxpool layer is discarded, following [1, 37]. We train 3 randomly initialized evaluation networks on the synthetic dataset to obtain the average accuracy and the error bar.

3.2 Quantitative Comparisons

As SRe²L [1] is the first method that achieves satisfactory performance on large-scale datasets such as ImageNet-1K and ImageNet-21K, we strictly follow its experimental setup and conduct comprehensive comparisons with it. The experimental results are detailed in Table 1 and can be summarized as follows: 1) Our method **consistently** outperforms SRe²L across all evaluated models, IPC settings, and evaluated datasets, achieving average improvements of 11.1% on Tiny-ImageNet, 9.0% on ImageNet-1K, and 7.3% on ImageNet-21K. 2) Both SRe²L and our approach demonstrate robust generalization ability beyond the specific network architecture used in the distillation process.

Method	ConvNet-4	ResNet-18	DenseNet-121	RegNet-Y-800MF	MobileNet-V2	EfficientNet-B0	Avg.
DM [23]	24.1 ± 0.3	$29.9{\scriptstyle\pm0.4}$	24.9 ± 0.3	16.5 ± 0.2	18.4 ± 0.4	21.8±0.3	22.6
MTT [4]	28.0 ± 0.3	30.9 ± 0.2	29.0 ± 0.4	18.3 ± 0.5	19.8 ± 0.1	26.9 ± 0.2	25.5
IDC [5]	25.2 ± 0.2	32.4 ± 0.7	29.1 ± 0.2	24.3 ± 0.3	25.6 ± 0.5	27.0 ± 0.4	27.3
DREAM [38]	25.6 ± 0.4	32.9 ± 0.2	29.6 ± 0.5	25.1 ± 0.4	26.2 ± 0.4	27.0 ± 0.3	27.7
DATM [7]	39.7 ± 0.3	43.6 ± 0.2	40.1 ± 0.4	36.3 ± 0.3	35.4±0.3	37.8 ± 0.2	38.8
CUDD (Ours)	45.2±0.2	46.2 ± 0.1	42.8 ± 0.2	41.2 ±0.3	35.4±0.2	38.2±0.4	41.5

Table 2: Cross-architecture performance on Tiny-ImageNet with 50 images per class. All the methods adopt 4-depth ConvNet for the distillation stage for fair comparisons.



Figure 5: Comparisons between real images employed as initial seeds and the corresponding optimized synthetic images.

Our method demonstrates more significant generalization abilities compared to SRe²L on heterogeneous architectures. We conduct experiments across 10 heterogeneous architectures on ImageNet-1K, including DeiT-Tiny [20], Swin-Tiny [39], ConvNeXt-Tiny [40], DenseNet-121 [41], EfficientNet-V2 [42], MobileNet-V2 [43], RegNet [44], ShuffleNet-V2 [45], ResMLP [46], and MLP-Mixer [21]. The experimental outcomes are illustrated in Figure 3 and can be encapsulated as follows: 1) Our method realizes a **doubling** of performance on DeiT-Tiny and MLP-Mixer, marking an average improvement of 15.1% over SRe²L. 2) In the majority of network architectures, our performance remains competitive with that of ResNet-18, which has an accuracy of 57.4%. Since previous mainstream dataset distillation methods [23, 4, 5, 38, 7] primarily focus on small datasets, and can hardly handle large-scale datasets, we compare our method with them on Tiny-ImageNet [18]. For fairness, we adopt the 4-depth ConvNet architecture during the distillation stage for all the compared methods and set the multi-formation factors [5] to 1 for both IDC [5] and DREAM [38]. As shown in Table 2, our method achieves state-of-the-art performance across a variety of architectures [47, 41, 48, 43, 44] among these approaches.

Our adversarial training not only enhances the primary objectives but also offers supplementary advantages. We evaluate the effectiveness of models trained on synthetic datasets in **out-of-domain** scenarios [49, 50, 6]. To assess the robustness of our models, we specifically employ ImageNet-C [51], which encompasses a variety of datasets each corrupted by 19 distinct types of perturbations. Figure 4 presents the mean accuracy across all 19 corruption types at two distinct corruption levels. In comparison to SRe²L, our method demonstrates superior performance under **all kinds of corruptions**.

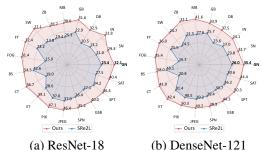



Figure 4: Robustness against corruptions on ImageNet-C. Our method demonstrates enhanced robustness in two models trained on the synthetic dataset distilled from ImageNet-1K with IPC 50.

3.3 Ablation Studies

Our ablation study, focusing on the objective function detailed in Equation (6), is presented in Table 3. The results clearly demonstrate that incorporating both regularization loss and adversarial loss individually enhances performance. Moreover, the synergistic integration of these two losses yields an even more significant performance improvement.

_	adv.	reg.	ResNet-18	ResNet-50	ResNet-101
	-	-	34.4 ± 0.2	39.1 ± 0.3	42.9 ± 0.3
	\checkmark	-	36.0±0.3	41.6±0.5	45.3 ± 0.4
	-	\checkmark	38.3 ± 0.2	44.7 ± 0.3	44.9 ± 0.2
	\checkmark	\checkmark	39.0 ±0.4	46.2±0.6	46.8±0.3


Table 3: Ablations on the objective function.



space	ResNet-18	ResNet-50	ResNet-101
pixel	39.0 +0.4	46.2 +0.6	46.8 ± 0.3

pixei	39.0 ±0.4	40. 2±0.6	40.8 ± 0.3
feature	38.7 ± 0.2	45.7 ± 0.4	47.5 ± 0.4
Table 4. C	omnarative	analysis of a	egularization

omparative analysis of regularization loss applied in pixel space versus feature space.



(a) Test Accuracy (b) Cumulative Training Time Figure 6: Comparative analysis of logarithmic Figure 7: Comparison of student network training curriculum scheduling versus uniform curricu- iterations: curriculum training (initializing from lum scheduling. Experiments are conducted on the previous curriculum) versus training from CIFAR-10 using a single RTX 3090 GPU.

(a) IPC-20 (b) IPC-50 scratch. The student network continuously improves through the curricula.

We also undertake a detailed comparative study on the application of regularization loss, examining its effectiveness in the pixel space as opposed to the feature space. The experimental results suggest minimal disparities between these two methodologies. Further ablation studies are provided in the supplementary material for comprehensive insight.

Furthermore, we perform ablation of real-image initialization on ImageNet-1K, including three scenarios: 1) SRe²L with real-image initialization, 2) our method without any involvement of real images, and 3) our method with the regularization term \mathcal{L}_{reg} disabled. As shown in Table 5, initialization from real images can bring improvements to SRe²L, but there is still a gap between it and our method. In addition, as shown in Figure 5, despite utilizing real images as a

Method	init.	\mathcal{L}_{reg}	IPC 10	IPC 50
SRe ² L	- √	-	$21.3 \pm 0.6 \\ 22.8 \pm 0.3$	$\begin{array}{c} 46.8{\scriptstyle\pm0.2}\\ 48.0{\scriptstyle\pm0.2}\end{array}$
CUDD (Ours)	- ~ ~	- - √	$\begin{array}{c} 33.5{\pm}0.3\\ 36.0{\pm}0.3\\ \textbf{39.0}{\pm}\textbf{0.4} \end{array}$	$54.8 {\scriptstyle \pm 0.1} \\ 55.9 {\scriptstyle \pm 0.2} \\ \textbf{57.4 {\scriptstyle \pm 0.2}} \\ $

Table 5: Ablation on real-image initialization.

form of regularization in Equation (6), the synthetic images exhibit marked differences from their real-image counterparts, effectively preserving the privacy of the original images, similar to previous dataset distillation methods [23, 5, 22, 38, 7], which also adopt real image initialization. Moreover, our findings indicate that CUDD tends to produce objects of diverse scales within a single image, thereby enhancing the information density.

Effectiveness and Efficiency of Curriculum Learning 3.4

In comparison to SRe^2L , the training time overhead in our approach arises from the requirement to train a student network at the end of each curriculum, utilizing all synthetic images that have been generated up to that juncture. We introduce two strategies aimed at reducing the training cost, thereby enhancing the scalability of our method. The first strategy, termed logarithmic curriculum scheduling, aims to decrease the overall number of curricula. As illustrated in Figure 6 (a), uniform curriculum scheduling, characterized by a dense series of curricula (IPC-{5, 10, 15, 20, 25, 30, 35, 40}), yields only a marginal improvement (1.6% at IPC-40) compared to the logarithmic curriculum scheduling, which employs a sparser sequence of curricula (IPC-{5, 10, 20, 40}). However, this slight enhancement comes at the cost of doubling the training time (Figure 6 (b)). Therefore, we adopt the more cost-effective logarithmic curriculum scheduling.

The second strategy, termed curriculum training, is designed to reduce the number of training iterations required by the student network. Rather than initiating the student network's training from scratch for each curriculum, we employ the optimized parameters of the student network from the preceding curriculum as the initialization point, *i.e.*, $\phi_i \leftarrow \phi_{i-1}^*$. Figure 7 depicts the results on CIFAR-10 under IPC-20 and IPC-50 configurations. Experimental results demonstrate that curriculum training is capable of converging to an accuracy comparable to that achieved by training from scratch, but requiring only **half** the iterations. Furthermore, as the curriculum progresses, the student network's capabilities steadily improve, enabling it to provide more valuable feedback during the subsequent stages of the curriculum.

4 Related Works

Dataset Distillation. Dataset distillation [2, 22] aims to learn a compact synthetic dataset that captures crucial information from the original dataset. [2] first proposed a bi-level optimization framework to handle this task, further extended by [9]. To alleviate the computationally intensive optimization procedure of this formulation, various surrogate objectives have been proposed, including KRR-based approaches [52–55], parameter-based methods [3, 56, 4, 57, 5, 50, 58, 59, 6, 60, 7], and distribution-based techniques [23, 61–65].

Recent studies have begun to explore fully disentangled methods for large-scale dataset distillation [1, 66–68], leveraging a trained teacher network to produce synthetic datasets. [66] proposes a method for more effective optimization of individual images. [67] utilizes multiple teacher architectures for better generalization ability. [68] composes each synthetic image by cropping multiple real image patches without further optimization. Compared to these concurrent works, CUDD: 1) performs feedback evaluation on the original dataset to ensure better coverage of its distribution, and 2) considers inter-image diversity, utilizing a novel optimization method to further enhance it.

Coreset Selection and Data Augmentation. Coreset selection [69–72] identifies a subset of the most representative samples from the original dataset. Methods like [69, 73] eliminate redundant samples based on their similarity to the remaining ones. Other approaches [74, 75] select samples based on their learning difficulty. Data augmentation [76–80] applies deterministic or random transformations to increase the diversity of the original data while preserving most of the original information. In contrast, CUDD directly optimizes the synthetic data, resulting in a high distortion rate of the original data and the ability to prevent the leakage of private information. Moreover, data augmentation and our method are complementary to each other.

Curriculum Learning. Curriculum learning [33] is originally defined as a way to train networks by organizing the order in which data are fed to the network. Data sorting can be based on priori rules [33], model performance [34, 81], and data diversity [82, 83]. Leveraging the curriculum concept, [84] decreases the probability of dropout during training. [85] proposes to gradually deblur convolutional activation maps. CUDD orchestrates curricula for data synthesis as well as student network training, thereby enriching data diversity while also enhancing the distillation efficiency.

5 Conclusion and Limitations

Conclusion. In this paper, we propose CUDD, a simple and neat framework for curriculum dataset distillation. We decompose the synthesis of data into multiple curricula and utilize student networks for knowledge transmission between these curricula. First, we perform feedback evaluation on the previously trained student network, sampling an original subset to serve as initialization points of the synthetic subset. This ensures better coverage of the original data distribution. Second, we utilize both the teacher and student networks for adversarial optimization of the current synthetic subset. This approach enhances data representativeness and fosters better generalization across various network architectures. Finally, we train the student network to gain knowledge of existing synthetic data. We further introduce logarithmic curriculum scheduling and curriculum student training to accelerate the distilling process. Extensive experiments prove that our framework achieves state-of-the-art on various benchmarks.

Limitations. We acknowledge certain limitations in CUDD: 1) At present, our method does not achieve lossless dataset distillation, indicating a potential loss of information during the distillation process on large-scale datasets. 2) There is a possibility that biases present in the original dataset may be preserved or even amplified in the synthetic dataset, potentially leading to biased outcomes.

References

- Zeyuan Yin, Eric Xing, and Zhiqiang Shen. Squeeze, recover and relabel: Dataset condensation at imagenet scale from a new perspective. In *NeurIPS*, 2023.
- [2] Tongzhou Wang, Jun-Yan Zhu, Antonio Torralba, and Alexei A Efros. Dataset distillation. arXiv preprint arXiv:1811.10959, 2018.
- [3] Bo Zhao, Konda Reddy Mopuri, and Hakan Bilen. Dataset condensation with gradient matching. In *ICLR*, 2021.
- [4] George Cazenavette, Tongzhou Wang, Antonio Torralba, Alexei A Efros, and Jun-Yan Zhu. Dataset distillation by matching training trajectories. In CVPR, 2022.
- [5] Jang-Hyun Kim, Jinuk Kim, Seong Joon Oh, Sangdoo Yun, Hwanjun Song, Joonhyun Jeong, Jung-Woo Ha, and Hyun Oh Song. Dataset condensation via efficient synthetic-data parameterization. In *ICML*, 2022.
- [6] Xing Wei, Anjia Cao, Funing Yang, and Zhiheng Ma. Sparse parameterization for epitomic dataset distillation. In *NeurIPS*, 2023.
- [7] Ziyao Guo, Kai Wang, George Cazenavette, Hui Li, Kaipeng Zhang, and Yang You. Towards lossless dataset distillation via difficulty-aligned trajectory matching. arXiv preprint arXiv:2310.05773, 2023.
- [8] Felix Wiewel and Bin Yang. Condensed composite memory continual learning. In IJCNN, 2021.
- [9] Zhiwei Deng and Olga Russakovsky. Remember the past: Distilling datasets into addressable memories for neural networks. In *NeurIPS*, 2022.
- [10] Felipe Petroski Such, Aditya Rawal, Joel Lehman, Kenneth Stanley, and Jeffrey Clune. Generative teaching networks: Accelerating neural architecture search by learning to generate synthetic training data. In *ICML*, 2020.
- [11] Alex Krizhevsky, Geoffrey Hinton, et al. Learning multiple layers of features from tiny images. Technical report, 2009.
- [12] Jia Deng, Wei Dong, Richard Socher, Li-Jia Li, Kai Li, and Li Fei-Fei. Imagenet: A large-scale hierarchical image database. In *CVPR*, 2009.
- [13] Alexander Mordvintsev, Christopher Olah, and Mike Tyka. Inceptionism: Going deeper into neural networks. 2015.
- [14] Aravindh Mahendran and Andrea Vedaldi. Understanding deep image representations by inverting them. In CVPR, 2015.
- [15] Alexey Dosovitskiy and Thomas Brox. Inverting visual representations with convolutional networks. In *CVPR*, 2016.
- [16] Hongxu Yin, Pavlo Molchanov, Jose M Alvarez, Zhizhong Li, Arun Mallya, Derek Hoiem, Niraj K Jha, and Jan Kautz. Dreaming to distill: Data-free knowledge transfer via deepinversion. In CVPR, 2020.
- [17] Zhiqiang Shen and Eric Xing. A fast knowledge distillation framework for visual recognition. In *ECCV*, 2022.
- [18] Ya Le and Xuan Yang. Tiny imagenet visual recognition challenge. CS 231N, 7(7):3, 2015.
- [19] Tal Ridnik, Emanuel Ben-Baruch, Asaf Noy, and Lihi Zelnik-Manor. Imagenet-21k pretraining for the masses. arXiv preprint arXiv:2104.10972, 2021.
- [20] Hugo Touvron, Matthieu Cord, Matthijs Douze, Francisco Massa, Alexandre Sablayrolles, and Hervé Jégou. Training data-efficient image transformers & distillation through attention. In *ICML*, 2021.
- [21] Ilya O Tolstikhin, Neil Houlsby, Alexander Kolesnikov, Lucas Beyer, Xiaohua Zhai, Thomas Unterthiner, Jessica Yung, Andreas Steiner, Daniel Keysers, Jakob Uszkoreit, et al. Mlp-mixer: An all-mlp architecture for vision. In *NeurIPS*, 2021.
- [22] Justin Cui, Ruochen Wang, Si Si, and Cho-Jui Hsieh. Dc-bench: Dataset condensation benchmark. In *NeurIPS*, 2022.
- [23] Bo Zhao and Hakan Bilen. Dataset condensation with distribution matching. In WACV, 2023.

- [24] Matt Fredrikson, Somesh Jha, and Thomas Ristenpart. Model inversion attacks that exploit confidence information and basic countermeasures. In SIGSAC, 2015.
- [25] Zecheng He, Tianwei Zhang, and Ruby B Lee. Model inversion attacks against collaborative inference. In ACSAC, 2019.
- [26] Matan Haroush, Itay Hubara, Elad Hoffer, and Daniel Soudry. The knowledge within: Methods for data-free model compression. In CVPR, 2020.
- [27] Gongfan Fang, Jie Song, Xinchao Wang, Chengchao Shen, Xingen Wang, and Mingli Song. Contrastive model invertion for data-free knolwedge distillation. In *IJCAI*, 2021.
- [28] Yaohui Cai, Zhewei Yao, Zhen Dong, Amir Gholami, Michael W Mahoney, and Kurt Keutzer. Zeroq: A novel zero shot quantization framework. In CVPR, 2020.
- [29] Xiangguo Zhang, Haotong Qin, Yifu Ding, Ruihao Gong, Qinghua Yan, Renshuai Tao, Yuhang Li, Fengwei Yu, and Xianglong Liu. Diversifying sample generation for accurate data-free quantization. In CVPR, 2021.
- [30] Yunshan Zhong, Mingbao Lin, Gongrui Nan, Jianzhuang Liu, Baochang Zhang, Yonghong Tian, and Rongrong Ji. Intraq: Learning synthetic images with intra-class heterogeneity for zero-shot network quantization. In CVPR, 2022.
- [31] James Smith, Yen-Chang Hsu, Jonathan Balloch, Yilin Shen, Hongxia Jin, and Zsolt Kira. Always be dreaming: A new approach for data-free class-incremental learning. In *ICCV*, 2021.
- [32] Huan Liu, Li Gu, Zhixiang Chi, Yang Wang, Yuanhao Yu, Jun Chen, and Jin Tang. Few-shot classincremental learning via entropy-regularized data-free replay. In ECCV, 2022.
- [33] Yoshua Bengio, Jérôme Louradour, Ronan Collobert, and Jason Weston. Curriculum learning. In ICML, 2009.
- [34] M Kumar, Benjamin Packer, and Daphne Koller. Self-paced learning for latent variable models. In *NeurIPS*, 2010.
- [35] Ian Goodfellow, Jean Pouget-Abadie, Mehdi Mirza, Bing Xu, David Warde-Farley, Sherjil Ozair, Aaron Courville, and Yoshua Bengio. Generative adversarial nets. In *NeurIPS*, 2014.
- [36] Teppei Suzuki. Teachaugment: Data augmentation optimization using teacher knowledge. In CVPR, 2022.
- [37] Kaiming He, Haoqi Fan, Yuxin Wu, Saining Xie, and Ross Girshick. Momentum contrast for unsupervised visual representation learning. In *Proceedings of the IEEE/CVF conference on computer vision and pattern* recognition, pages 9729–9738, 2020.
- [38] Yanqing Liu, Jianyang Gu, Kai Wang, Zheng Zhu, Wei Jiang, and Yang You. Dream: Efficient dataset distillation by representative matching. In *ICCV*, 2023.
- [39] Ze Liu, Yutong Lin, Yue Cao, Han Hu, Yixuan Wei, Zheng Zhang, Stephen Lin, and Baining Guo. Swin transformer: Hierarchical vision transformer using shifted windows. In *ICCV*, 2021.
- [40] Zhuang Liu, Hanzi Mao, Chao-Yuan Wu, Christoph Feichtenhofer, Trevor Darrell, and Saining Xie. A convnet for the 2020s. In CVPR, 2022.
- [41] Gao Huang, Zhuang Liu, Laurens Van Der Maaten, and Kilian Q Weinberger. Densely connected convolutional networks. In *CVPR*, 2017.
- [42] Mingxing Tan and Quoc Le. Efficientnetv2: Smaller models and faster training. In ICML, 2021.
- [43] Mark Sandler, Andrew Howard, Menglong Zhu, Andrey Zhmoginov, and Liang-Chieh Chen. Mobilenetv2: Inverted residuals and linear bottlenecks. In *CVPR*, 2018.
- [44] Ilija Radosavovic, Raj Prateek Kosaraju, Ross Girshick, Kaiming He, and Piotr Dollár. Designing network design spaces. In CVPR, 2020.
- [45] Ningning Ma, Xiangyu Zhang, Hai-Tao Zheng, and Jian Sun. Shufflenet v2: Practical guidelines for efficient cnn architecture design. In ECCV, 2018.
- [46] Hugo Touvron, Piotr Bojanowski, Mathilde Caron, Matthieu Cord, Alaaeldin El-Nouby, Edouard Grave, Gautier Izacard, Armand Joulin, Gabriel Synnaeve, Jakob Verbeek, et al. Resmlp: Feedforward networks for image classification with data-efficient training. *IEEE Transactions on Pattern Analysis and Machine Intelligence*, 45(4):5314–5321, 2022.

- [47] Kaiming He, Xiangyu Zhang, Shaoqing Ren, and Jian Sun. Deep residual learning for image recognition. In CVPR, 2016.
- [48] Mingxing Tan and Quoc Le. Efficientnet: Rethinking model scaling for convolutional neural networks. In *ICML*, 2019.
- [49] Balhae Kim, Jungwon Choi, Seanie Lee, Yoonho Lee, Jung-Woo Ha, and Juho Lee. On divergence measures for bayesian pseudocoresets. In *NeurIPS*, 2022.
- [50] Songhua Liu, Kai Wang, Xingyi Yang, Jingwen Ye, and Xinchao Wang. Dataset distillation via factorization. In *NeurIPS*, 2022.
- [51] Dan Hendrycks and Thomas Dietterich. Benchmarking neural network robustness to common corruptions and perturbations. In *ICLR*, 2019.
- [52] Timothy Nguyen, Roman Novak, Lechao Xiao, and Jaehoon Lee. Dataset distillation with infinitely wide convolutional networks. In *NeurIPS*, 2021.
- [53] Yongchao Zhou, Ehsan Nezhadarya, and Jimmy Ba. Dataset distillation using neural feature regression. In *NeurIPS*, 2022.
- [54] Noel Loo, Ramin Hasani, Alexander Amini, and Daniela Rus. Efficient dataset distillation using random feature approximation. In *NeurIPS*, 2022.
- [55] Noel Loo, Ramin Hasani, Mathias Lechner, and Daniela Rus. Dataset distillation with convexified implicit gradients. In *ICML*, 2023.
- [56] Bo Zhao and Hakan Bilen. Dataset condensation with differentiable siamese augmentation. In *ICML*, 2021.
- [57] Saehyung Lee, Sanghyuk Chun, Sangwon Jung, Sangdoo Yun, and Sungroh Yoon. Dataset condensation with contrastive signals. In *ICML*, 2022.
- [58] Jiawei Du, Yidi Jiang, Vincent YF Tan, Joey Tianyi Zhou, and Haizhou Li. Minimizing the accumulated trajectory error to improve dataset distillation. In CVPR, 2023.
- [59] Justin Cui, Ruochen Wang, Si Si, and Cho-Jui Hsieh. Scaling up dataset distillation to imagenet-1k with constant memory. In *ICML*, 2023.
- [60] Jiawei Du, Qin Shi, and Joey Tianyi Zhou. Sequential subset matching for dataset distillation. In *NeurIPS*, 2023.
- [61] Kai Wang, Bo Zhao, Xiangyu Peng, Zheng Zhu, Shuo Yang, Shuo Wang, Guan Huang, Hakan Bilen, Xinchao Wang, and Yang You. Cafe: Learning to condense dataset by aligning features. In CVPR, 2022.
- [62] Bo Zhao and Hakan Bilen. Synthesizing informative training samples with gan. In *NeurIPS Workshop*, 2022.
- [63] Hae Beom Lee, Dong Bok Lee, and Sung Ju Hwang. Dataset condensation with latent space knowledge factorization and sharing. *arXiv preprint arXiv:2208.10494*, 2022.
- [64] Ganlong Zhao, Guanbin Li, Yipeng Qin, and Yizhou Yu. Improved distribution matching for dataset condensation. In *CVPR*, 2023.
- [65] Ahmad Sajedi, Samir Khaki, Ehsan Amjadian, Lucy Z Liu, Yuri A Lawryshyn, and Konstantinos N Plataniotis. Datadam: Efficient dataset distillation with attention matching. In *ICCV*, 2023.
- [66] Zeyuan Yin and Zhiqiang Shen. Dataset distillation in large data era. *arXiv preprint arXiv:2311.18838*, 2023.
- [67] Shitong Shao, Zeyuan Yin, Muxin Zhou, Xindong Zhang, and Zhiqiang Shen. Generalized large-scale data condensation via various backbone and statistical matching. *arXiv preprint arXiv:2311.17950*, 2023.
- [68] Peng Sun, Bei Shi, Daiwei Yu, and Tao Lin. On the diversity and realism of distilled dataset: An efficient dataset distillation paradigm. arXiv preprint arXiv:2312.03526, 2023.
- [69] Max Welling. Herding dynamical weights to learn. In ICML, 2009.
- [70] Yutian Chen, Max Welling, and Alex Smola. Super-samples from kernel herding. In UAI, 2010.

- [71] Dan Feldman, Matthew Faulkner, and Andreas Krause. Scalable training of mixture models via coresets. In *NeurIPS*, 2011.
- [72] Sylvestre-Alvise Rebuffi, Alexander Kolesnikov, Georg Sperl, and Christoph H Lampert. icarl: Incremental classifier and representation learning. In CVPR, 2017.
- [73] Ozan Sener and Silvio Savarese. Active learning for convolutional neural networks: A core-set approach. In *ICLR*, 2018.
- [74] Katerina Margatina, Giorgos Vernikos, Loïc Barrault, and Nikolaos Aletras. Active learning by acquiring contrastive examples. In *EMNLP*, 2021.
- [75] Melanie Ducoffe and Frederic Precioso. Adversarial active learning for deep networks: a margin based approach. *arXiv preprint arXiv:1802.09841*, 2018.
- [76] Alex Krizhevsky, Ilya Sutskever, and Geoffrey E Hinton. Imagenet classification with deep convolutional neural networks. 2012.
- [77] Hongyi Zhang, Moustapha Cisse, Yann N Dauphin, and David Lopez-Paz. mixup: Beyond empirical risk minimization. In *ICLR*, 2018.
- [78] Sangdoo Yun, Dongyoon Han, Seong Joon Oh, Sanghyuk Chun, Junsuk Choe, and Youngjoon Yoo. Cutmix: Regularization strategy to train strong classifiers with localizable features. In *ICCV*, 2019.
- [79] Shengyu Zhao, Zhijian Liu, Ji Lin, Jun-Yan Zhu, and Song Han. Differentiable augmentation for dataefficient gan training. *NeurIPS*, 2020.
- [80] Tero Karras, Miika Aittala, Janne Hellsten, Samuli Laine, Jaakko Lehtinen, and Timo Aila. Training generative adversarial networks with limited data. *NeurIPS*, 2020.
- [81] Yong Jae Lee and Kristen Grauman. Learning the easy things first: Self-paced visual category discovery. In *CVPR*, 2011.
- [82] Dingwen Zhang, Deyu Meng, Chao Li, Lu Jiang, Qian Zhao, and Junwei Han. A self-paced multipleinstance learning framework for co-saliency detection. In *ICCV*, 2015.
- [83] Petru Soviany. Curriculum learning with diversity for supervised computer vision tasks. In *ICML Workshop*, 2020.
- [84] Pietro Morerio, Jacopo Cavazza, Riccardo Volpi, René Vidal, and Vittorio Murino. Curriculum dropout. In ICCV, 2017.
- [85] Samarth Sinha, Animesh Garg, and Hugo Larochelle. Curriculum by smoothing. In NeurIPS, 2020.

Appendix

This appendix is structured as follows:

- In Sec. A, we provide details of the dataset.
- In Sec. B, we present additional qualitative results accompanied by in-depth analyses.
- In Sec. C, we conclude our detailed hyper-parameters and discuss the computational costs.
- In Sec. D, we provide more visualizations.

A Dataset Details

We evaluate our methods on the following datasets:

- TinyImageNet [18] is a 64×64 dataset with 200 classes. Each class has 500 images for training and 50 images for validation.
- ImageNet-1K [12] consists of 1,000 classes. The training and validation set contains 1,281,167 images and 50,000 images, respectively. We resize all images to the standard resolution 224×224.
- ImageNet-21K-P [19] removes infrequent classes from the original ImageNet-21K, resulting in 10,450 classes in total. There are 11,060,223 images for training and 522,500 images for validation. All images are resized to 224×224 resolution.
- CIFAR-10 [11] is a standard small-scale dataset consists of 60,000 32×32 resolution images in 10 different classes. For each class, 5,000 images are used for training and 1,000 images are used for validation.
- CIFAR-100 [11] contains 100 classes. It has a training set with 50,000 images and a validation set with 10,000 images.

B Additional Results and Analyses

Application in Continual Learning. As a widespread application scenario for dataset distillation [23, 50, 9, 6], class-continual learning can reflect the average information content and diversity of each class in the synthetic dataset. We conduct continual learning experiments on ImageNet-1K with IPC-10 and use ResNet-18 and DenseNet-121 for evaluation. We randomly divide the 1000 classes into 5 learning steps, *i.e.*, 200 classes per step. As illustrated in Figure 8, CUDD consistently achieves the highest test accuracy at every stage for both evaluation models, highlighting its advantage over SRe²L.

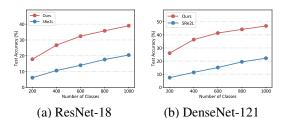


Figure 8: Application in continual learning. On two different architectures, CUDD consistently maintains the highest test accuracy across all learning steps.

$lpha_{ m adv}$	ResNet-18	ResNet-50	ResNet-101	$\alpha_{ m reg}$	ResNet-18	ResNet-50	ResNet-101
0.3	38.9±0.2	45.0 ± 0.4	46.7 ± 0.3	0.3	38.3±0.2	45.3 ± 0.5	46.1±0.4
1.0	39.0±0.4	$46.2{\scriptstyle\pm0.6}$	46.8 ± 0.3	1.0	39.0±0.4	46.2 ± 0.6	46.8 ±0.3
3.0	38.8 ± 0.4	44.0 ± 0.5	47.3 ± 0.4	3.0	37.9 ± 0.2	45.0 ± 0.4	45.7 ± 0.4
Т	able 6: Sensi	tivity analysis	s of α_{adv} .	-	Table 7: Sensi	tivity analysis	s of α_{reg} .

Hyper-parameter Sensitivity Analysis. We conduct experiments on the ImageNet-1K dataset using the IPC-10 configuration to assess the sensitivity of the hyper-parameters α_{adv} and α_{reg} , as indicated in Table 6 and Table 7, respectively. It is evident that these two hyper-parameters exhibit robust performance across a wide range and are not overly sensitive. Consequently, we opt for moderate values in our subsequent experiments.

Additional Results on Small Datasets. Table 8 lists the evaluation results of different methods on networks involved in their distillation. The significance of these results is constrained, because

		CIFA	R-10	CIFA	R-100
	Method \setminus IPC	10	50	10	50
	DC [3] (ICLR'21)	51.0±0.6	56.8 ± 0.4	28.4 ± 0.3	30.6±0.6
	DSA [56] (ICML'21)	53.0 ± 0.4	60.3 ± 0.4	32.2 ± 0.4	43.1 ± 0.3
	KIP [52] (NeurIPS'21)	47.2 ± 0.4	57.0 ± 0.4	29.0 ± 0.3	-
	DM [23] (WACV'23)	47.6 ± 0.6	62.0 ± 0.3	29.2 ± 0.3	42.3 ± 0.4
8	MTT [4] (CVPR'22)	63.7 ± 0.4	70.3 ± 0.6	38.2 ± 0.4	46.3 ± 0.3
-W128	FRePo [53] (NeurIPS'22)	65.5 ± 0.4	71.7 ± 0.2	42.5 ± 0.2	44.3 ± 0.2
*	FTD [58] (CVPR'23)	66.6 ± 0.3	73.8 ± 0.2	43.4 ± 0.3	50.7 ± 0.3
C	TESLA [59] (ICML'23)	66.4 ± 0.8	72.6 ± 0.7	41.7 ± 0.3	47.9 ± 0.3
	RCIG [55] (ICML'23)	69.1±0.4	$73.5{\scriptstyle\pm0.3}$	44.1 ± 0.4	46.7 ± 0.3
	DataDAM [65] (ICCV'23)	54.2 ± 0.8	67.0 ± 0.4	34.8 ± 0.5	49.4 ± 0.3
	SeqMatch [60] (NeurIPS'23)	66.2 ± 0.6	74.4 ± 0.5	41.9 ± 0.5	51.2 ± 0.3
	DATM [7] (ICLR'24)	66.8 ± 0.2	76.1 ± 0.3	47.2 ± 0.4	55.0 ± 0.2
	CUDD (Ours)	56.9 ± 0.3	$72.7{\scriptstyle\pm0.2}$	49.0 \pm 0.4	57.5±0.2
8	SRe ² L [1] (NeurIPS'23)	27.8±0.5*	$48.9{\scriptstyle\pm0.6^*}$	$23.5{\scriptstyle\pm0.8}$	51.4±0.8
R1	CUDD (Ours)	56.2±0.4	$84.5{\scriptstyle\pm0.3}$	60.3±0.2	$65.7{\scriptstyle\pm0.2}$

Table 8: Comparisons with previous dataset distillation methods on small-scale datasets. C3-W128 denotes ConvNet-3-Width-128 [3, 4]. R18 denotes ResNet-18. Evaluation is conducted on the same network structure that is involved in distilling. * denotes results obtained using the official code, and results of [3, 56, 52, 23, 4] are taken from DC-BENCH [22], while other results are directly taken from their original papers.

dataset distillation methods tend to overfit on networks they used in distillation, leading to inflated performance metrics. It's crucial to acknowledge that the results of different network architectures can not be directly compared.

		CIFAR-10			CIFAR-100)
IPC	10	20	50	10	20	50
none					63.0 ± 0.2	
constraint	$56.2{\pm}0.4$	$74.3{\scriptstyle \pm 0.2}$	84.5 ± 0.3	60.3±0.2	63.5 ± 0.3	$65.7{\pm}0.2$
	Table	e 9: Effect	of adversar	ial constra	int.	

Effect of Adversarial Constraint. We try to allow the existence of the adversarial term regardless of whether the teacher can correctly recognize the current data, as shown in Table 9. We find that applying adversarial constraints can demonstrate greater advantages under small storage budgets, as synthetic data patterns are relatively easy to classify.

Adaptation to Other Distillation Objectives. Our method primarily provides a framework to generate synthetic images in separate sequential curricula to improve diversity without introducing significant computational overhead. Theoretically, any dataset distillation objective can be applied within each curriculum. However, a major objective of this paper is to scale up to large-scale datasets. Therefore, we adopt SRe²L as our primary baseline, as it is the first to achieve satisfactory performance on large-scale datasets. To support this claim, we conduct an experiment where we apply our framework to MTT [4] on Tiny-ImageNet with IPC 50. The results of these experiments are presented in Table. 10. In this particular setup, synthetic images in each curriculum are optimized by MTT within our proposed framework, and the images are generated sequentially through multiple curricula. As evidence, this combination results in improved cross-architecture performance compared to applying MTT alone.

C Hyper-Parameters and Computational Costs

We detail the hyper-parameters for data synthesis and their subsequent evaluation in downstream model training within Table 11 and Table 12, respectively. All of our experiments can be conducted on a single 24GB RTX 3090 GPU. The wall clock distilling time of IPC-1 and peak GPU memory costs are concluded as follows: {35 seconds, 0.8 GB} for CIFAR-10, and {40 seconds, 2.1 GB} for CIFAR-100, {17 minutes, 6.3 GB} for Tiny-ImageNet, {86 minutes, 8.3 GB} for ImageNet-1K, {7.5 hours, 8.3 GB} for ImageNet-21K. It is important to note that the distillation time is primarily

Me	ethod	ConvNet-4	ResNet-18	DenseNet-121	RegNet-Y	7-800MF	MobileNet-V2	2 EfficientNet-B0	A
MT	T [4]	28.0±0.3	30.9 ± 0.2	29.0 ± 0.4	18.3	±0.5	19.8 ± 0.1	26.9 ± 0.2	2
CUDI	O (Ours)	45.2 ± 0.2	46.2±0.1	42.8 ± 0.2	41.2	±0.3	35.4±0.2	38.2 ± 0.4	4
MTT [4] w/	our framework	45.4±0.4	46.5±0.3	43.5±0.2	43.2	± 0.2	37.6±0.3	$38.7{\scriptstyle\pm0.5}$	4
	Table 10: A	Adapting ou	r curricul	lum framev	work to	other di	istillation o	bjectives.	
	config	CIFAR-10	CIFAR-	100 Tiny-Iı	nageNet	ImageN	let-1K Ima	geNet-21K	
	optimizer				Adam				
	momentum			β_1, β_2	$\beta_2 = 0.5, 0$).9			
	weight decay	r			1e-4				
	lr schedule				cosine				
	augmentatior	1		Randor	n Resized	Crop			
	α_{adv}				1.0	-			
	$\alpha_{\rm reg}$				1.0				
	learning rate	0.25	0.25	0	.25	0.2	25	0.05	
	batch size	10	100	1	00	10	0	100	
	iteration	1000	1000	40	000	40	00	2000	
	Tabl	e 11: Speci	fic hyper-	parameter	s emplo	yed in c	lata synthe	sis.	
	config	CIFAR-10	CIFAR-	100 Tiny-Iı	nageNet	ImageN	let-1K Ima	geNet-21K	
	optimizer				AdamW				
	momentum			B1. B	$_2 = 0.9, 0.$	999			
	learning rate			P* 17 P* .	1e-3				
	weight decay				1e-2				
	lr schedule				cosine				
	augmentation	1		Randor	n Resized	Crop			
	batch size	. 16	64		54	12	8	32	
	epoch	1000	1000		00	30		300	
	epoen	1000	1000	5	00	50		500	

Table 12: Comprehensive hyper-parameter configuration for evaluation in downstream model training.


influenced by factors such as the total number of classes, image resolution, and the number of iterations.

D Additional Visualizations

Additional visualizations are provided in the subsequent section. Figure 9 (a)-(e) depict comparisons between our synthetic data and that generated by SRe²L. Additionally, extensive collections of our synthetic data on ImageNet-1K and ImageNet-21K are displayed in Figure 10 and Figure 11, respectively.



(a) Water Ouzel



(b) Peacock



(c) Anemone Fish



(d) Jigsaw Puzzle



(e) Pomegranate Figure 9: Additional comparisons between synthetic data distilled by our method and SRe²L.







































Figure 10: Synthetic data on ImageNet-1K.

18



Figure 11: Synthetic data on ImageNet-21K.