DeepNcode: Encoding-Based Protection against Bit-Flip Attacks on Neural Networks

Patrik Velčický¹, Jakub Breier², Mladen Kovačević^{3,4}, Xiaolu Hou¹

¹Faculty of Informatics and Information Technologies, Slovak University of Technology, Bratislava, Slovakia

xvelcickyp@fiit.stuba.sk, houxiaolu.email@gmail.com

²TTControl GmbH, Vienna, Austria

jbreier@jbreier.com

³Faculty of Technical Sciences, University of Novi Sad, Serbia

⁴Ethernal, Novi Sad, Serbia

kmladen@uns.ac.rs

Abstract—Fault injection attacks are a potent threat against embedded implementations of neural network models. Several attack vectors have been proposed, such as misclassification, model extraction, and trojan/backdoor planting. Most of these attacks work by flipping bits in the memory where quantized model parameters are stored.

In this paper, we introduce an encoding-based protection method against bit-flip attacks on neural networks, titled Deep-Ncode. We experimentally evaluate our proposal with several publicly available models and datasets, by using state-of-the-art bit-flip attacks: BFA, T-BFA, and TA-LBF. Our results show an increase in protection margin of up to $7.6 \times$ for 4-bit and $12.4 \times$ for 8-bit quantized networks. Memory overheads start at 50% of the original network size, while the time overheads are negligible. Moreover, DeepNcode does not require retraining and does not change the original accuracy of the model.

I. INTRODUCTION

Deep learning has become a workhorse for many applications that can be successfully accomplished by means of statistical learning. This includes security- and safety-critical tasks, such as healthcare, autonomous driving, network security, connected mobile machinery, etc. With the widespread adoption of deep neural networks (DNNs), these models are now being used in embedded devices, often in the form of Internet-of-Things (IoT) appliances, that can be deployed anywhere, within the potential physical reach of an attacker.

The reliance on DNNs poses a significant threat to the security and privacy of sensitive information. Initially, researchers pointed out that imperceptible input perturbations can cause a DNN model to misclassify [1]. This property immediately caught the attention of the computer security community and paved the way to the newly established area – adversarial attacks on machine learning. Many attack vectors have emerged, ranging from a simple misclassification to poisoning the training dataset, to inferring the information about the training data [2]. In the case of embedded applications, hardware security vectors can cause security breaches that are normally not considered within the adversarial learning scope which assumes either input perturbations or tampering with the learning process [3], [4]. It was shown that fault injection attack is a realistic threat against embedded DNN

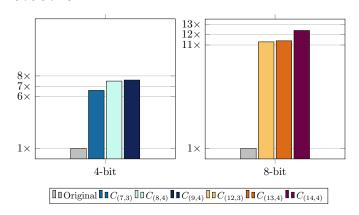


Fig. 1. Summary of the improvement in the number of bit flips required for the successful attack with DeepNcode over the unprotected implementation for 4-bit and 8-bit quantized networks. The data is the average of the minimum number of bit flips over all the networks and datasets analyzed in this work. Detailed results can be found in tables X and XI.

models [5], [6], [4]. Several attack scenarios have been proposed up to date that successfully utilize fault attacks, such as misclassification [7], reverse engineering [8], trojan planting [9], and backdoor planting during the training [10]. It is therefore natural that researchers started developing protection techniques against this powerful attack [11], [12]. As with any countermeasure method, there are trade-offs between security and efficiency, and the implementer's goal is to find the sweet spot that adequately matches the required security level but does not incur overwhelming overhead. There is no one-sizefits-all solution, as some of the attacks focus on disturbing weights (mostly via the Rowhammer attack model [13]), and others on tampering with the execution routine (utilizing, for example, instruction skips [5]). Similarly, protecting GPUdeployed models is different from hardening models on embedded devices.

In this paper, for the first time, we explore the potential of binary codes to significantly increase the attacker's effort in terms of injected bit flips. By utilizing these codes, we also get formally proven security guarantees that stem from the code properties. As shown in Figure 1, the security margin in terms of number of bit flips required for a successful attack is increased $6.6 - 7.6 \times$ for models with 4-bit quantization

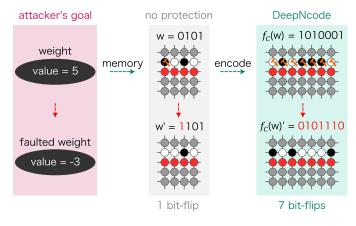


Fig. 2. High-level overview of DeepNcode. The attacker's goal is to change the original weight value (e.g., 5) to another value (e.g., -3). To do that, a Rowhammer can be used to flip bits in memory. In this particular example, while in the traditional two's complement representation, this can be done by a single bit flip, with the DeepNcode protection, all the 7 bits need to be flipped, thus drastically increasing the attacker's effort.

and $11.3 - 12.4 \times$ for models with 8-bit quantization. A highlevel overview of our approach, titled DeepNcode, is depicted in Figure 2. In bit-flip attacks, the attacker aims to change the quantized weight values, which are stored in the memory. Without the protection, these are stored in two's complement representation, allowing the attacker to do the majority of weight changes with just a single bit-flip. By utilizing binary codes in DeepNcode, the attacker's effort is greatly increased, in this particular case by $7 \times$.

Our technical contributions can be summarized as follows:

- We present DeepNcode countermeasure which tailors the code properties based on the weaknesses of the commonly used two's complement integer representation, standardly used for quantized neural networks. These weaknesses have been successfully exploited by bit-flip attacks that aim to minimize number of faults to cause as much damage as possible in terms of accuracy degradation.
- We experimentally evaluate DeepNcode on publicly available models (ResNet-20, ResNet-18, VGG-11) and datasets (CIFAR-10, CIFAR-100), using state-ofthe-art attack methods, such as BFA [14], T-BFA [15], and TA-LBF [16]. Our results show high security margins against these attacks.
- DeepNcode does not need retraining of the model and does not change the accuracy of the network. It can be generally used on any 4-bit or 8-bit quantized network, irrespective of the number of parameters or architecture.
- As encoding methods provide provable security guarantees based on the underlying code parameters, the number of required bit flips for a successful attack will always be several times higher compared to attacking unprotected model, even if new more efficient attack is found.

II. BACKGROUND

In this section, we introduce the main concepts necessary to understand the presented methods. First, we provide a brief overview of neural networks and quantized neural networks. Then, we detail the state-of-the-art fault attacks on neural networks. Finally, we give overview of the protection methods against fault attacks.

A. Neural Networks

Neural networks (NNs) are a type of machine learning algorithm inspired by the structure and function of the human brain [17]. They have gained tremendous popularity in recent years due to their ability to solve complex problems in various domains such as image and speech recognition, natural language processing, anomaly detection, and autonomous control systems.

At their core, NNs are composed of interconnected nodes, called *neurons*, that process and transmit information through weighted connections. Through a process called training, NNs can learn to identify patterns in data and make accurate predictions or classifications.

NNs are highly versatile and can be customized to suit various applications, from simple linear regression models to deep neural networks with hundreds of layers. The use of NNs has led to significant advances in fields such as computer vision, natural language processing, and robotics, and continues to drive innovation in many areas of research and industry.

Quantized neural networks. Quantized neural networks (QNNs) have emerged as a promising approach for reducing the computational complexity and memory requirements of traditional neural networks while maintaining high accuracy. QNNs use low-precision data representations, typically in the form of integers, to perform computations and store weights, leading to significant reductions in memory usage and energy consumption [18].

QNNs have gained attention in recent years due to the growing demand for efficient and low-power neural network implementations in resource-constrained environments, such as mobile devices, IoT devices, and embedded systems. Moreover, the use of QNNs can reduce the cost of hardware design and enable the deployment of NNs on custom hardware with limited resources. That is why QNNs are often the primary choice for embedded and IoT devices that have constrained computational power and memory.

In QNNs, the quantization process introduces non-linearity and discretization noise, which can affect the accuracy of the model. To mitigate these effects, various quantization techniques have been proposed, including uniform and nonuniform quantization, symmetric and asymmetric quantization, and mixed-precision quantization [19].

B. Fault Attacks Against Neural Networks

Fault attacks can take various forms, such as voltage glitches, laser fault injection, and electromagnetic interference, among others [20]. In the area of cryptography, these attacks have been well-studied since their inception in 1997 when it

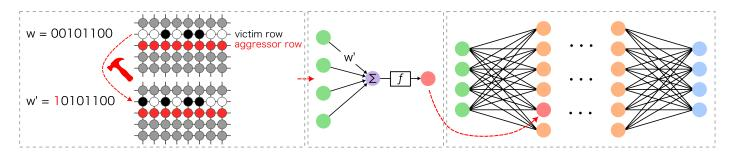


Fig. 3. Illustration of a bit-flip attack on neural networks by utilizing the Rowhammer technique. The attacker flips a bit in the DDR memory by rapidly writing into the aggressor row. This changes the weight value stored in the victim row. During the inference phase, this alters the output value of the target neuron, and if enough neurons are hammered, the output class is changed.

was shown that a single fault can reveal the private key of the RSA cryptosystem [21]. Generally, every symmetric cryptosystem is vulnerable to fault attacks, if the implementation is not specifically protected against them [22].

In the area of neural networks, the first work utilizing fault attacks was published by Liu et al. in 2017 [7], where the authors proposed bit flipping to induce misclassification. This was followed by the first practical laser fault injection by Breier et al. [5], showing misclassification caused by instruction skips. Later, this physical technique was shown to be effective with regards to other attack goals, such as model extraction [8], trojan insertion [9], and backdoor injection [10]. A summary of the state-of-the-art fault attacks on neural networks is given in Table I.

When it comes to fault attacks on quantized neural networks, in most of the recently published works, the fault model is a single-bit flip, normally on multiple weight values stored in the memory. Such an attack can be realized, for example, by utilizing the Rowhammer bug in computer memories [23]. The proposed DeepNcode countermeasure aims to protect against such attacks. It applies to, e.g., bit-flip attack (BFA) [14], targeted bit-flip attack (T-BFA) [15], and targeted attack with limited bit-flips (TA-LBF) [16], to name just a few of the recent works in this field. The idea of a bit-flip-based attack is depicted in Figure 3. The attacker aims at changing the model weights to corrupt the model behavior - most commonly, the result would be an input misclassification. To do this, an aggressive reading/writing to the memory cells ("aggressor row") adjacent to the ones holding the target weight ("victim row") is executed. As memories nowadays exhibit high cell density to fit larger information capacity within a small space, this produces unwanted electromagnetic interactions, ultimately leading to data changes in the victim row.

C. Protection Techniques Against Fault Attacks

1) Countermeasures for Cryptographic Implementations: In the area of cryptography, many strategies have been proposed to date to protect the implementations against fault attacks. The most straightforward way is temporal and spatial duplication: in the case of the temporal one, the algorithm is executed twice and the result is compared; in the case of the spatial duplication, the entire circuit is deployed twice. While such a strategy can protect against a single fault, it was shown that with a precise double fault injection, this type of protection can be rendered useless [27]. Instruction-based redundancy can be used in software, especially to prevent powerful instruction

Work	Technique	Attack Goal	Network
[7]	bit flip	misclassification	MLP
[5],[24]	instruction skip	misclassification	MLP
[6]	bit flip	misclassification	VGG, Inception, DenseNet, ResNet, AlexNet, etc.
[14]	bit flip	misclassification	AlexNet, ResNet
[15]	bit flip	misclassification	AlexNet, MobileNet
[8]	bit flip	model extraction	VGG, ResNet, DenseNet, Inception, GoogleNet, etc.
[9]	bit flip	trojan insertion	ResNet, VGG
[10]	instruction skip	backdoor injection	MLP, CNN
[25]	timing violations	misclassification	LeNet-5
[26]	bit flip	trojan insertion	ResNet, VGG
[16]	bit flip	misclassification	ResNet, VGG

TABLE I. SUMMARY OF THE STATE-OF-THE-ART FAULT INJECTION ATTACKS ON NEURAL NETWORKS.

skip/change attacks [28]. In hardware, active detection circuits can be implemented to monitor sudden environmental changes that could indicate adversarial action [29], [30]. Then, there are techniques that are specific to cryptography, such as infective countermeasures [31], fresh re-keying [32], and fault-resistant cipher design [33]. Finally, as an inspiration for this work, several research works focus on utilizing coding theory to protect against malicious faults, either in software [34], [35], or hardware [36].

2) Countermeasures for Neural Networks: When it comes to approaches tailored for neural networks, the area is currently gaining momentum. Below, we mention the most recent approaches.

In RA-BNN [11], the authors suggest using binary neural networks (BNNs) to enhance protection against bit-flip attacks. The resistance against BFA [14] is claimed to be improved over $125\times$. This method needs re-training of the entire model and the model size of the robust BNN is $4\times$ bigger than its unprotected counterpart, however, it is still relatively comparable to a 2-6 bit quantized network.

To reduce the performance degradation from using BNNs, it was proposed to use a *piece-wise clustering* (PC) [12]. The trade-off is lower resistance to bit-flip attacks compared to [11]. The required number of bit-flips for BFA was increased $2.09 \times$ for 8-bit quantized ResNet-20.

RADAR [37] protection derives a 2-bit checksum for a group of weights in memory before the deployment and then checks the integrity of the weights at runtime. The claimed de-

tection rate is 96.1% with less than 1% computational overhead and 5.6 KB of memory overhead for ResNet-18. However, if the attacker targets the checksum itself, this proposal can be easily broken with one additional fault.

A similar idea was utilized in the HASHTAG [38] approach, which first hashes the benign DNN before the deployment to get a snapshot of an untampered network and then compares this hash during the runtime. Compared to RADAR, the HASHTAG detection rate on ResNet-18 is 100% with 0.01% computational overhead and 1.8 KB of memory overhead.

Aegis [39] involves early exit strategies from the network that are randomized so that the attacker does not know, which path is being taken. More specifically, after each layer, an entire classifier is attached that can finalize the network computation. The decision on how many original layers are executed, and when the dynamic exit is taken, is random. By this method, the attack success rate is reduced by $5-10\times$. For large models, the overheads are at an acceptable level. However, for small networks the space overhead is over $3\times$.

NeuroPots [40] uses an approach adopted from *HoneyPots* security mechanism that is used to lure the attacker into focusing on something that pretends to be a vulnerable high-reward target, but is in fact planted there by design as a distraction. With this approach, several "honey neurons" and "honey weights" are planted in the network based on multiple criteria and then, a detection mechanism is running during runtime to detect tampering with these. As the number of honey weights is low compared to the network size, the detection overhead is much lower compared to checking the entire network. The time overhead stays below 10% and the memory overhead is at most 1.3% for ResNet-20 and it is less for other networks (e.g., VGG-16, AlexNet, ResNet-34).

Output code matching (OCM) [41] aims at reducing attack stealthiness, and therefore targets the attacks that consider that parameter as their goal — stealthy TA-LBF [16], and stealthy T-BFA [15].

DNN-Defender [42] leverages in-DRAM swapping to protect against Rowhammer-based bit flips. It downgrades targeted attack performance to the level of a random attack. It is a hardware-based defense with overheads in terms of latency and area.

3) Comparison to existing countermeasures: RA-BNN [11] and Aegis [39] incur a relatively high overhead compared to DeepNcode: $3-4\times$ the model size. The most efficient scenario in our case needs 50% more memory and the least efficient 125%. OCM [41] only protects against stealthiness and does not consider general-type attacks. Piece-wise clustering [12] aims at reducing the performance degradation and only provides a marginal improvement in terms of the increased number of bit-flips. RADAR [37] requires a secure on-chip SRAM to store certain protection parameters. Moreover, the premise is the attacker does not flip the 2-bit checksum, thus placing a relatively strong assumption on the attacker model. Together with HASHTAG [38], these two protection methods focus on detecting bit-flips instead of increasing the attacker's effort. The overall direction is therefore orthogonal to DeepNcode. NeuroPots[40] is a completely different approach to detecting bit-flips by altering the model parameters, which involves an accuracy drop. DNN-Defender [42] is a hardware-based method and can be used on top of the software approaches to add an additional layer of security.

III. THREAT MODEL AND ASSUMPTIONS

DeepNcode countermeasure proposed in this work protects against bit-flip attacks that target model parameters stored in the memory. Our proposal is universally applicable to protect against any fault injection technique, such as Rowhammer, laser, electromagnetic pulse, etc. As the majority of the previous work only considers Rowhammer-based attacks, we aim our discussions in the rest of this paper mainly at that attack vector. There is no specific assumption on how the data is stored in the memory.

Hardware threat model. We assume a white-box knowledge of the DRAM memory mapping, i.e., the attacker is capable of locating the physical addresses of the target model parameters. We also assume the attacker can flip any chosen bit in the data memory – we do not have any assumption on in-memory protection, such as checksums or hashes. On the other hand, we assume that the decoding routine is not tampered with by the attacker. We argue this is a reasonable assumption – this routine is part of the program, and therefore, stored in the program memory. Program memory is typically a non-volatile flash memory (as opposed to data memory which is a volatile DRAM), and therefore, safe against Rowhammer and most of the other fault injection methods. This is in contrast to approaches utilizing checksums or hashes that would be stored in the DRAM.

Software threat model. We assume a white-box threat model for bit-flip attacks widely utilized in previous works (e.g., in [14], [15], [16]). In this model, the attacker has knowledge of all the model details, such as architecture, model parameter values, quantization width, etc. At the same time, the attacker can run user-level processes on the target machine, allowing them to mount a Rowhammer attack successfully.

To summarize, we allow the worst-case scenario attacker knowledge and power from the defender's point of view and do not impose any specific assumptions on secure hardware, such as a trusted execution environment or hardware security module.

IV. METHODS

In this section, we first give details on weight quantization and how the numbers are represented in memory (subsection IV-A). Then in subsection IV-B we further analyze how the weight values are changed during the bit flip attacks. Finally, in subsection IV-C we provide a theoretical background on binary codes and explain our code choices for the countermeasure.

A. Weight Quantization and Two's Complement Encoding

Following [14], [15], [16], we consider a layer-wise b-bit (normally b = 2, 4, 8, 16) uniform post-training quantization scheme for weight quantization. In particular, a given weight parameter ω is quantized to a b-bit integer $v \in \{0, 1\}^b$ such that

$$\omega = v\Delta,$$

7	0111	-1	1111
6	0110	-2	1110
5	0101	-3	1101
4	0100	-4	1100
3	0011	-5	1011
2	0010	-6	1010
1	0001	-7	1001
0	0000	-8	1000

 TABLE II.
 Two's complement encoding for 4-bit quantized values.

where $\Delta > 0$ is a parameter identical for all weights in a given layer.

Instead of storing the floating point value of the weight ω , the quantized value v is stored together with the parameter Δ . Since ω is normally either 32-bit or 64-bit and v is b-bit, a significant amount of memory can be saved.

Integers v are stored in two's complement encoding. More specifically, the string $(v_1, v_2, \ldots, v_b) \in \{0, 1\}^b$ represents the integer

$$-2^{b-1}v_b + \sum_{i=1}^{b-1} 2^{i-1}v_i$$

We can see that the value b, called the *quantization bit* width, specifies that each quantized value will be an integer in the range $[-2^{b-1}, 2^{b-1} - 1]$. For b = 4, integers from -8 to 7 and their corresponding two's complement encodings are shown in Table II.

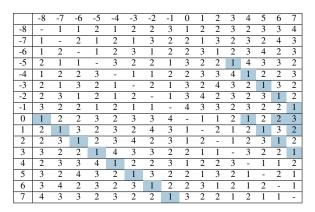
In this paper, we will focus on the cases b = 4 and b = 8.

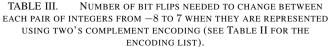
Most of the proposed bit flip attacks aim to flip bits in the quantized values v in the memory before the inference computation, resulting in certain attacker-specified behavior of the network. Bits that are supposed to be flipped are carefully selected beforehand by comparing the network behavior before and after the bit flips. Different numbers of bit flips are needed for different changes in the quantized weight values. For example, according to Table II, if the attacker would like to change a value from 7 to 6, only a single bit flip is needed on the least significant bit. And to change -7 to -6, two bit flips are needed. In Table III, we list the number of bit flips required to change one integer to another for 4-bit quantized integers (from -8 to 7).

B. Bit Flip Statistics

Before we discuss how the countermeasure is designed, we will provide a more detailed analysis of how the weights are changed during the bit flip attacks.

First, we want to find out how many bits will be flipped when the weight values are changed. In Figure 4 we summarize the analysis with three recent bit-flip attacks on 4-bit and 8-bit quantized neural networks [14], [15], [16]. The detailed experimental settings can be found in Section V, where attacks were carried out for each attack method and each network structure, in total 3,800 different attacks for 4-bit quantized networks and 3,700 attacks for 8-bit quantized networks. Those attacks result in 147,106 weight value changes for 4-bit quantized networks and 158,310 weight value changes





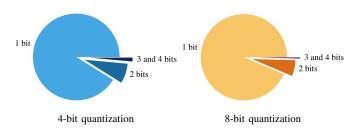


Fig. 4. 7,500 different attacks based on three recent bit flip attacks on quantized neural networks were carried out. Those attacks result in 147,106 weight value changes for 4-bit quantized neural networks and 158,310 weight value changes for 8-bit quantized neural networks. The figures illustrate the percentage of the number of bits attacked per weight value. Note that numbers for 4 bits are too small to show on the chart ($\approx 0.01\%$ for 4-bit quantization and $\approx 0.003\%$ for 8-bit quantization), therefore they were merged with 3 bits.

for 8-bit quantized networks. We see from Figure 4 that for 4-bit quantized networks, most attacks result in a onebit change in the quantized weight value, some cause two-bit changes, and very few are three or four-bit changes. Similarly, for 8-bit quantized networks, most attacks change one or two bits in the quantized weight value, only a few change three or four bits, and no attack changes more than four bits.

For further analysis, in Figure 5 we summarize how often one integer is changed to another integer for 4-bit quantized weights. We can see that the distribution of the attacked bits is concentrated on only certain pairs of integers. Most pairs are not changed to each other in any of the attacks. The 20 most often changed values are also highlighted in blue in Table III. Same as in Figure 5, we consider the rows to correspond to the original values and the columns to correspond to the changed values. We can see that among those 20 pairs of quantized weights, only 3 do not have distance 1. Moreover, 13 of them correspond to changes in the most significant bit (MSB). In fact, 71.4% (105,074 out of 147,106) of the bit flips change the MSB of the weight value. Similar observations also hold for attacks on 8-bit quantized networks. In particular, 80.4%(127, 204 out of 158, 310) of the bit flips change the MSB of the quantized weight values.

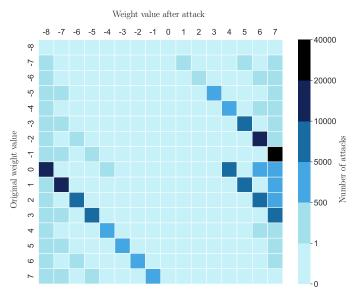


Fig. 5. 3,800 different attacks based on three recent bit flip attacks on 4-bit quantized neural networks were carried out. Those attacks result in 147,106 weight value changes. The heat map summarizes how often a weight value (rows) is changed to another value (columns) in those attacks.

C. The Choice of Binary Codes

In this subsection, we provide basic notions regarding binary codes [43], [44] and discuss our choice of binary codes for the proposed countermeasure implementation.

In what follows *n* denotes a positive integer, $\mathbb{F}_2 = \{0, 1\}$ the binary field, and \mathbb{F}_2^n the set of all binary strings of length *n*. It is understood that addition in \mathbb{F}_2 is performed modulo 2, i.e., 0 + 0 = 1 + 1 = 0 and 0 + 1 = 1 + 0 = 1. Equivalently, addition in \mathbb{F}_2 is the familiar XOR operation. The sum of two strings $\boldsymbol{u} = (u_1, \ldots, u_n), \boldsymbol{v} = (v_1, \ldots, v_n) \in \mathbb{F}_2^n$ is another string from \mathbb{F}_2^n obtained as their coordinate-wise modulo 2 sum, namely $\boldsymbol{u} + \boldsymbol{v} = (u_1 + v_1, \ldots, u_n + v_n)$. For example, 111 + 110 = 001.

Definition 1 ([44, Section 2.1]). A nonempty set $C \subseteq \mathbb{F}_2^n$ is called a binary code of length n. Elements of C are called codewords. A binary code of length n and cardinality M is called an (n, M)-binary code.

For example, $\{00, 11\} \subseteq \mathbb{F}_2^2$ is a (2, 2)-binary code.

As mentioned in subsection IV-A, in our case study we will look at 4-bit and 8-bit quantizations. The weight values are between -8 and 7 (resp. -128 and 127). In total, there are 16 (resp. 256) possible values for quantization bit width b = 4 (resp. b = 8). To be able to find a codeword for each of the weight values, we need a binary code of cardinality 16 for b = 4 and 256 for b = 8.

When the intermediate values of a computation are encoded, an attack within the bit flip fault model includes flipping one or more bits of a codeword. In general, the resulting string may or may not be a codeword. Codes having the property that t or fewer bit flips in an arbitrary codeword never result in another codeword are said to be t-error detecting. E.g., the code $C = \{00, 11\}$ from the above example is 1-error detecting because one bit flip in a codeword will produce either

01 or 10, neither of which is in C.

Error-detecting codes are needed in our context because we aim to increase the number of bit flips that are necessary for the attacks. For example, if a code is 1-error detecting, then changing one codeword into another will require more than one bit flip. As we discussed in subsection IV-B, most of the weight value changes will have 1 or 2 bit flips. Hence, we want codes that can detect at least 2 errors. We next introduce the notion of Hamming distance between binary strings and the minimum distance of a code, through which the error detection capability of a code is most naturally expressed.

The Hamming distance between two strings $\boldsymbol{u} = (u_1, \ldots, u_n), \boldsymbol{v} = (v_1, \ldots, v_n) \in \mathbb{F}_2^n$, denoted dis $(\boldsymbol{u}, \boldsymbol{v})$, is the number of coordinates at which they differ, or formally

$$\operatorname{dis}(\boldsymbol{u}, \boldsymbol{v}) = \sum_{i=1}^{n} \operatorname{dis}(u_i, v_i), \quad (1a)$$

where

$$\operatorname{dis}(u_i, v_i) = \begin{cases} 1 & \text{if } u_i \neq v_i \\ 0 & \text{if } u_i = v_i \end{cases}.$$
 (1b)

For example,

dis(01, 10) = 2, dis(111, 110) = 1, dis(010101, 101010) = 6.

The Hamming distance between u and the string of all zeros $\mathbf{0} = (0, \dots, 0)$, namely dis $(u, \mathbf{0})$, equals the number of 1's in u and is called the Hamming weight of u. It is easy to see that the Hamming distance between u and v equals the Hamming weight of u + v.

The minimum distance [44, Section 2.5] of a binary code C, denoted dis(C), is the smallest Hamming distance between any two distinct codewords, i.e.,

$$dis(C) = \min\{dis(c_1, c_2) \mid c_1, c_2 \in C, c_1 \neq c_2\}.$$
 (2)

An (n, M)-binary code of minimum distance d is called an (n, M, d)-binary code. For example, $\{00, 11\} \subseteq \mathbb{F}_2^2$ is a (2, 2, 2)-binary code, and $\{0000, 1111, 1110\} \subseteq \mathbb{F}_2^4$ is a (4, 3, 1)-binary code. A binary code of minimum distance dis (d-1)-error detecting [44, Theorem 2.5.6].

Based on the above-mentioned requirements, what we need are (n, M, d)-binary codes with $M \in \{16, 256\}$ and $d \geq 3$. Further, for 4-bit quantization we set $n \leq 9$, and for 8-bit quantization we set $n \leq 14$. Naturally, it is possible to consider longer codes, but with current neural network architectures that already require large amounts of memory, the overheads would be impractical. Furthermore, for each of the considered (n, M) pairs, we would like to find binary codes that achieve the maximum possible value of d. These maximum values can easily be inferred from elementary bounds in coding theory [44, Section 5], and are listed in Table IV.

The codes we chose in this study are based on the following two well-known families [44, Section 5.3.1]:

- Hamming codes binary codes of length $2^r 1$, cardinality $2^{2^r r 1}$, and minimum distance 3, and
- Extended Hamming codes binary codes of length 2^r, cardinality 2^{2^r-r-1}, and minimum distance 4, obtained from Hamming codes by adding an overall

M	n	d^*	Chosen code	Notation
	7	3	Hamming $(7, 2^4)$ code	$C_{(7,3)}$
16	8	4	extended Hamming $(8, 2^4)$ code	$C_{(8,4)}$
	9	4	extended Hamming $(16, 2^{11})$	$C_{(9,4)}$
	3	4	code shortened at 7 locations	$U_{(9,4)}$
	12	3	Hamming $(15, 2^{11})$ code	C
	12	5	shortened at 3 locations	$C_{(12,3)}$
256	13	4	extended Hamming $(16, 2^{11})$	C
200	10	4	code shortened at 3 locations	$C_{(13,4)}$
	14	4	subcode of extended Hamming	C
	14	4	$(16, 2^{11})$ code shortened at 2 loc.	$O_{(14,4)}$

TABLE IV. For each code size M and length n, the maximum possible code distance d^* is shown in the third column. In the fourth column, we list our chosen binary codes that achieve the given parameters. The last column lists the notation used in the rest of this paper for each of these codes.

parity check bit (i.e., the XOR of the first $2^r - 1$ bits) to all codewords.

Here r is a parameter that can take on any integral value larger than 1. These codes are known to be optimal for their respective parameters, i.e., there exists no larger code of length $2^r - 1$ (resp. 2^r) and minimum distance 3 (resp. 4). In fact, Hamming codes are *perfect* in the sense that every binary string of length $2^r - 1$ is either a codeword or is at distance 1 from exactly one codeword. These and other mathematical properties of Hamming and extended Hamming codes make them particularly convenient for analysis.

For example, the case r = 3 corresponds to the (7, 16, 3) Hamming code and the (8, 16, 4) extended Hamming code, which are denoted in this paper by $C_{(7,3)}$ and $C_{(8,4)}$, respectively. We list here explicitly the codewords of the former:

$$C_{(7,3)} = \begin{cases} 0000000, \ 1001011, \ 0010111, \ 1011100, \\ 1100101, \ 0101110, \ 1110010, \ 0111001, \\ 1111111, \ 0110100, \ 1101000, \ 01000111, \\ 0011010, \ 1010001, \ 0001101, \ 1000110 \end{cases}.$$
(3)

In order to obtain the remaining codes with parameters that do not correspond to either of the above two families, we employ the operation of shortening. Shortening a code C at the *i*'th location produces a code C_i defined as follows: we keep only the codewords of C that have 0 as the *i*'th coordinate and then delete the *i*'th coordinate from all of these codewords [44, page 126]. It is easy to see that this operation cannot decrease the minimum distance, i.e., $dis(C_i) \ge dis(C)$. For example, for the code $C = \{0000, 1001, 1110\} \subseteq \mathbb{F}_2^4$, we would have $C_1 = \{000\}, C_2 = C_3 = \{000, 101\}, C_4 = \{000, 111\}.$

Due to the structure of the Hamming codes, one can show that, e.g., shortening the $(16, 2^{11}, 4)$ extended Hamming code at the last 7 locations produces a $(9, 2^4, 4)$ -binary code, which we denote herein by $C_{(9,4)}$. Likewise, shortening the $(15, 2^{11}, 3)$ Hamming code (resp. $(16, 2^{11}, 4)$ extended Hamming code) at the last 3 locations produces a $(12, 2^8, 3)$ -binary code (resp. $(13, 2^8, 4)$ -binary code), denoted by $C_{(12,3)}$ (resp. $C_{(13,4)}$). Finally, shortening the $(16, 2^{11}, 4)$ extended Hamming code at the last 2 locations produces a $(14, 2^9, 4)$ -binary code. Our code $C_{(14,4)}$ is a randomly chosen linear subcode (see Definition 2 below) of size $2^8 = 256$ of the latter code.

Having a set of $M \in \{16, 256\}$ codewords that we intend to use, it is left to specify which integer value is encoded to which codeword. It is easy to see that if the distance between two codewords is big, more bit flip attacks will be needed to transform one codeword into another. Thus, to decide how to encode the integer values, we need to find out which pairs of integers are more likely to be changed to each other during the attacks and hence should have corresponding codewords with larger distances. This analysis was already done in subsection IV-B where we found that, in most cases, the attacks only change one or two bits in the weight values. Moreover, among those 1-bit flips, the majority focus on changing the MSB of the quantized values. Consequently, the integers that only differ in the MSB should be mapped to codewords with the largest possible distances.

To describe in more precise terms the encoding we chose, another notion from coding theory will be useful. Recall that \mathbb{F}_2^n can be regarded as an *n*-dimensional vector space over \mathbb{F}_2 [44, Section 4.1].

Definition 2 ([44, Section 4.2]). A binary code $C \subseteq \mathbb{F}_2^n$ is called linear if it is a vector subspace of the space \mathbb{F}_2^n . Equivalently, C is linear if the sum of any two (not necessarily different) codewords $\mathbf{c}_1, \mathbf{c}_2 \in C$ is also a codeword.

For example, Hamming and extended Hamming codes are linear. Furthermore, shortening a linear code produces a linear code and, hence, all codes listed in Table IV are linear.

Let $e^{(i)} \in \mathbb{F}_2^b$ denote the string/vector whose *i*'th coordinate is 1 and the remaining coordinates are 0. The set $\{e^{(1)}, \ldots, e^{(b)}\}$ is the standard basis of the vector space \mathbb{F}_2^b . In particular, any other element of \mathbb{F}_2^b can be represented as a linear combination of the $e^{(i)}$'s with coefficients from \mathbb{F}_2 . Namely, for $v = (v_1, \ldots, v_b) \in \mathbb{F}_2^b$, we have

$$\boldsymbol{v} = \sum_{i=1}^{o} v_i \boldsymbol{e}^{(i)}.$$
 (4)

If a linear code C is a *b*-dimensional subspace of \mathbb{F}_2^n , its cardinality is 2^b . The encoding operation for such a code is a linear mapping $f_C \colon \mathbb{F}_2^b \to \mathbb{F}_2^n$ that specifies which codeword of C is assigned to which "information string" $v \in \mathbb{F}_2^b$. The mapping being linear means that

$$f_C(\boldsymbol{u} + \boldsymbol{v}) = f_C(\boldsymbol{u}) + f_C(\boldsymbol{v}).$$
(5)

Such a mapping is fully specified by the codewords $f_C(e^{(i)})$ assigned to the strings $e^{(i)}$, i = 1, ..., b. This is because the codeword assigned to any other string $v = (v_1, ..., v_b)$ can then be determined uniquely from the relation (4) and the linearity property (5), namely

$$f_C(v) = \sum_{i=1}^b v_i f_C(e^{(i)}).$$
 (6)

Further note that, if two strings $u, v \in \mathbb{F}_2^b$ differ only at the *i*'th coordinate, implying that their Hamming distance is 1, then it holds that $u = v + e^{(i)}$. In particular, if they

	7-bit Hamming code $C_{(7,3)}$												
7F 34 68 23 1A 51 0D 46 00 4B 17 5C 65 2E 72 39													
				8-bi	t exte	nded	Han	nming	g cod	$e C_{(}$	$^{8,4)}$		

		9-bit	linear	code C	(9,4)		
1EF	1F0	193	18C	155	14A	129	136
000	01F	07C	063	0BA	0A5	0C6	0D9

TABLE V.Encoding lists for the chosen codes of length7, 8, 9.Codewords are represented in hexadecimal. The firstcodeword is used to encode -8, the second to encode -7, andso on. For example, using the 7-bit Hamming code, -5 isencoded as 23.

differ only at the MSB, i.e., at the first coordinate, we have $u = v + e^{(1)}$. Then, again by the linearity property of f_C , we have $f_C(u) = f_C(v) + f_C(e^{(i)})$. Consequently, the Hamming distance between $f_C(u)$ and $f_C(v)$ is equal to the Hamming weight of $f_C(u) + f_C(v) = f_C(e^{(i)})$. This simple observation is important for our chosen encoding operation, so we emphasize it again:

$$\boldsymbol{u} = \boldsymbol{v} + \boldsymbol{e}^{(i)} \implies \operatorname{dis}(f_C(\boldsymbol{u}), f_C(\boldsymbol{v})) = \operatorname{dis}(f_C(\boldsymbol{e}^{(i)}), \boldsymbol{0}).$$
(7)

Recall from the earlier discussion that we would like to make the Hamming distance between $f_C(u)$ and $f_C(v)$ large whenever dis(u, v) = 1. Based on what was said in the previous two paragraphs, this can be achieved by choosing the codewords $f_C(e^{(i)})$ to be linearly independent and to have large Hamming weights. In particular, we shall choose for $f_C(e^{(1)})$ a string of the largest possible weight, which by (7) implies that whenever two original *b*-tuples differ at the MSB, the corresponding codewords will be at the largest possible distance.

Let us illustrate the above-described codeword assignment for the code $C_{(7,3)}$. As can be seen from (3), the codewords have weights 0, 3, 4, 7. Since the maximum-weight codeword is 1111111, we set

$$f_{C_{(7,3)}}(1000) = 11111111$$
.

We further set

$$f_{C_{(7,3)}}(0100) = 1100101,$$

$$f_{C_{(7,3)}}(0010) = 0010111,$$

$$f_{C_{(7,3)}}(0001) = 1001011.$$

The remaining 12 codeword assignments are then determined from the relation (6). For example,

$$\begin{aligned} f_{C_{(7,3)}}(1101) &= f_{C_{(7,3)}}(1000) + f_{C_{(7,3)}}(0100) + f_{C_{(7,3)}}(0001) \\ &= 1111111 + 1100101 + 1001011 \\ &= 1010001 \,. \end{aligned}$$

The entire encoding mapping for the code $C_{(7,3)}$, as well as those for the codes $C_{(8,4)}$ and $C_{(9,4)}$, are given in Table V (the codewords are represented in hexadecimal).

Now, similarly to Table III, we can compute the number of bit flips required to change one value to another when

	-8	-7	-6	-5	-4	-3	-2	-1	0	1	2	3	4	5	6	7
-8	-	4	4	4	4	4	4	4	7	3	3	3	3	3	3	3
-7	4	-	4	4	4	4	4	4	3	7	3	3	3	3	3	3
-6	4	4	-	4	4	4	4	4	3	3	7	3	3	3	3	3
-5	4	4	4	-	4	4	4	4	3	3	3	7	3	3	3	3
-4	4	4	4	4	-	4	4	4	3	3	3	3	7	3	3	3
-3	4	4	4	4	4	-	4	4	3	3	3	3	3	7	3	3
-2	4	4	4	4	4	4	-	4	3	3	3	3	3	3	7	3
-1	4	4	4	4	4	4	4	-	3	3	3	3	3	3	3	7
0	7	3	3	3	3	3	3	3	-	4	4	4	4	4	4	4
1	3	7	3	3	3	3	3	3	4	-	4	4	4	4	4	4
2	3	3	7	3	3	3	3	3	4	4	-	4	4	4	4	4
3	3	3	3	7	3	3	3	3	4	4	4	-	4	4	4	4
4	3	3	3	3	7	3	3	3	4	4	4	4	-	4	4	4
5	3	3	3	3	3	7	3	3	4	4	4	4	4	-	4	4
6	3	3	3	3	3	3	7	3	4	4	4	4	4	4	-	4
7	3	3	3	3	3	3	3	7	4	4	4	4	4	4	4	-

TABLE VI.Number of bit flips needed to change betweenEach pair of integers from -8 to 7 when they are representedUsing the 7-bit Hamming code $C_{(7,3)}$ (see Table V for the
encoding list).

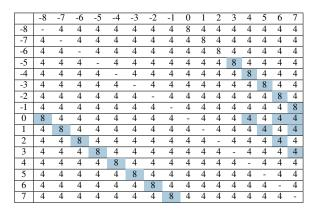


TABLE VII. NUMBER OF BIT FLIPS NEEDED TO CHANGE BETWEEN EACH PAIR OF INTEGERS FROM -8 to 7 when they are represented using the 8-bit extended Hamming code $C_{(8,4)}$ (see Table V for the encoding list).

the integers are encoded in this way. The details are shown in Tables VI, VII, and VIII for $C_{(7,3)}$, $C_{(8,4)}$, and $C_{(9,4)}$, respectively. The same 20 most often attacked values are highlighted in blue, assuming the rows correspond to the original values and the columns correspond to the changed values. Compared to Table III, we can see in those 20 attacks, the original single-bit flips are replaced by 4,5,7,8 bit flips, potentially increasing the attack complexities. 2-bit flip attack now require 4-bit flips and the 3-bit flip will need either 4or 5-bit flips. Furthermore, for integers that differ in the MSB, the distances between the corresponding codewords are either 7 or 8. As mentioned in subsection IV-B, 71.4% percent bit flips are on the MSB. Thus, it is reasonable to assume there will be around 6 times increase in the number of bit flips with our countermeasure.

Similar observations hold for attacks on 8-bit quantized neural networks. In that case, we also aim to encode integers that differ in one bit location with codewords having large Hamming distances, by using a procedure analogous to the one described above. Consequently, we expect to see around 11 times increase in the number of bit flips for the attacks.

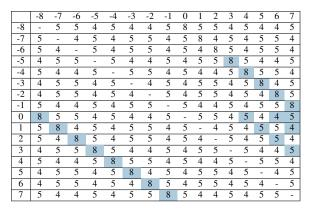


TABLE VIII. Number of bit flips needed to change between each pair of integers from -8 to 7 when they are represented using the 9-bit code $C_{(9,4)}$ (see Table V for the encoding list).

V. EVALUATION

To evaluate the effectiveness of our proposed countermeasure, we evaluated three recently proposed bit-flip fault attacks [14], [15], [16] on several publicly available neural networks.

In subsection V-A we will describe the attack methodologies and our choice of datasets as well as network architectures. Subsection V-B will detail the evaluation settings. The results for unprotected and protected implementations will be presented in subsection V-C.

A. Attack Settings, Datasets, and Networks

First, let us briefly explain the three attack methodologies used for the evaluation in this paper:

Bit-Flip Attack (BFA) [14]: This attack utilizes a method called progressive bit search which combines gradient ranking with progressive search to identify the most vulnerable bits. There is an in-layer and cross-layer bit search that works in an iterative way – in each iteration, the most vulnerable bit is flipped. The goal of the attack is to degrade the top-1 accuracy of the target network so that it is close to a random guess.

In our evaluations, only attacks that degrade the top-1 accuracy to be below the desired value are recorded.

Targeted Bit-Flip Attack (T-BFA) [15]: There are three attack types proposed in this work: N-to-1 attack misclassifies inputs from N source classes to 1 target class; 1-to-1 attack misclassifies inputs from 1 source class to 1 target class; and 1-to-1 stealthy attack does the same as the previous, but aims to keep the other class classification function the same. The N-to-1 attack is successful if all inputs from the N source classes are misclassified to the target class. In case of 1-to-1 and 1-to-1 stealthy attacks, the images from the source class are divided into two sets. One is used in the attack to find the vulnerable bits. The other set is reserved for calculating the attack success rate (ASR) - which is the percentage of images in the set that are misclassified to the target class. In the original evaluation setting [15], the authors terminate the attack if the ASR reaches at least 99.99% for both 1-to-1 and 1-to-1 stealthy attacks. Furthermore, for the 1-to-1 stealthy attack, the attack also stops in case the ASR does not change for three consecutive iterations. For our evaluations, we kept the same stopping criteria for the attacks.

In our evaluations, for the N-to-1 attack, only successful attacks that misclassify all images from the N classes to the 1 target class are studied. In terms of 1-to-1 attack, since the attack stops only after ASR reaches at least 99.99% and the number of images in each class of our used datasets is not more than 1000, all attacks reach 100% ASR. As for 1-to-1 stealthy attacks, because of the stopping criteria, some attacks do not achieve 100% ASR.

Targeted Attack with Limited Bit Flips (TA-LBF) [16]: The goal is to misclassify one given sample to an attacker's chosen target class while ensuring stealthiness, by utilizing binary integer programming. Selecting the target weight bits is determined by an optimization approach rather than using a heuristic strategy. An attack is successful if the given sample is misclassified to the chosen target class.

In our evaluations, only successful TA-LBF attacks are analyzed. We would like to note that in the case of the TA-LBF attack on VGG-11 trained for the CIFAR-100 dataset, we only obtained one successful attack among 200 attacks. Thus, we have omitted the results for this setting.

Two datasets were used for the evaluations: CIFAR-10 and CIFAR-100. The datasets were created using subsets of the tiny images dataset [45] with more clear labels. The details of the creation of both datasets can be found in [46].

CIFAR-10 consists of 60,000 32×32 pixels color images in 10 classes with 6000 images per class. The ten classes are airplane, automobile, bird, cat, deer, dog, frog, horse, ship, and truck. The training set contains 50,000 images and the remaining 10,000 images are for testing. There are 1000 images from each class in the test set.

CIFAR-100 also consists of 60,000 32×32 pixels color images. But there are 100 classes, each containing 600 images. The classes in CIFAR-100 are mutually exclusive with that in CIFAR-10. For example, CIFAR-100 contains the class pickup truck, but pictures of pickup trucks do not appear in CIFAR-10. The test dataset contains 10,000 images, 100 per class.

We note that following the original attack settings, our experiments only focus on the test images of the datasets.

Neural network architectures. For CIFAR-10 dataset, we have evaluated the attacks against ResNet-20 and VGG-11 [47]. And for CIFAR-100 dataset, we have analyzed ResNet-18 and VGG-11. The quantization method is described in subsection IV-A.

B. Evaluation Details

Our evaluation repeats each experiment 100 times for each attack method and each dataset. The specific settings are described below.

CIFAR-10:

BFA: Each experiment carries out one attack. Following the setting in [14], the attack aims to degrade the top-1 accuracy below 11%. We record the number of bit-flips for successful attacks that achieve this goal.

T-BFA: Each experiment corresponds to one attack.

- *N-to-1*: Each experiment randomly selects one class as the target class and 1,000 images from all classes. The goal of the attack is to (mis)classify those 1,000 images to the target class. The number of bit-flips for attacks that reach this goal is recorded.
- *1-to-1*: Each experiment randomly generates one target class, one source class, and 500 images from the source class. The goal of the attack is to misclassify all those 500 images from the source class to the target class. According to our discussion of ASR earlier, in this case, ASR is the percentage of misclassified inputs from the remaining 500 images in the source class. The number of bit flips for each attack that reaches ASR at least 99.99% (effectively 100%) are recorded.
- *1-to-1 stealthy*: Each experiment randomly generates one target class, one source class, 500 images from the source class, and 500 images from any other class apart from the source class (those images will be used for maintaining stealthiness). In this case, ASR is the percentage of input misclassified to the target class from the remaining 500 images in the source class. The number of bit flips is recorded if the ASR reaches at least 99.99% (effectively 100%) or does not change for three consecutive iterations.

TA-LBF: Each experiment computes the attack 10 times, each with one of the 10 target classes and one randomly generated image from a different class to be misclassified to this target class. The number of bit flips are recorded for only successful attacks.

CIFAR-100:

BFA: Each experiment carries out one attack, aiming to degrade the top-1 accuracy below 1.2%. We record the number of bit-flips for successful attacks that achieve this goal.

T-BFA: Each experiment corresponds to one attack.

- *N-to-1*: Each experiment randomly selects one class as the target class, and 1,000 images from all classes. The goal of the attack is to (mis)classify those 1,000 images to the target class. The number of bit-flips for attacks that reach this goal is recorded.
- *1-to-1*: Each experiment randomly generates one target class, one source class, and 50 images from the source class. The goal of the attack is to misclassify all those 50 images from the source class to the target class. In this case, ASR is the percentage of misclassified inputs from the remaining 50 images in the source class. The number of bit flips for each attack that reaches ASR at least 99.99% (effectively 100%) are recorded.
- *1-to-1 stealthy*: Each experiment randomly generates one target class, one source class, 50 images from the source class, and 50 images from any other class apart from the source class (those images will be used for maintaining stealthiness). ASR is the percentage of input misclassified to the target class from the remaining 50 images in the source class. The number

Dataset	Model	Quantization	avg	min	max
	ResNet-20	4-bit	97.50	93.00	99.40
CIFAR-10	Residet=20	8-bit	97.51	94.80	99.80
CITAR-10	VGG-11	4-bit	46.86	0.00	98.60
	100-11	8-bit	5.83	0.00	89.60
	ResNet-18	4-bit	8.66	0.00	100
CIFAR-100	KCSIVCI-10	8-bit	5.72	0.00	100
CITAR-100	VGG-11	4-bit	0.96	0.00	28.00
	100-11	8-bit	0.52	0.00	12.00

TABLE IX.Attack success rates of T-BFA 1-to-1 stealthy
attacks.

of bit flips is recorded if the ASR reaches at least 99.99% (effectively 100%) or does not change for three consecutive iterations.

TA-LBF: Each experiment randomly selects one class as the target class and executes one attack. The attack goal is to misclassify one randomly generated image (from a class different from the target class) to the target class. The number of bit flips is recorded for successful attacks that achieve this goal.

Attacks results on protected implementation. The number of bit flips for each attack on the protected implementation can be computed using the changed bits from attacks on the unprotected implementation directly.

In particular, for each attack, we first record the changes in all the weight values. For example, suppose that after one attack on a 4-bit quantized neural network, two weights with the original value of -1 are changed to 7, and one weight with the original value of -2 is changed to 6. In total, we need 3 bit flips.

Then, with this information, we can find the Hamming distance (i.e., the number of bit flips needed) between those weight values using our binary code. For example, with $C_{(7.3)}$, according to Table VI, changing the codeword corresponding to -1 to that corresponding to 7 needs 7 bit flips. Changing the codeword corresponding to -2 to codeword for 6 needs 7 bit flips. In total, we need 21 bit flips.

Attack success rate for T-BFA 1-to-1 stealthy attack. As mentioned before, due to the attack stop criteria, the attack success rates vary for different experiments in the case of T-BFA 1-to-1 stealthy attack. A summary of the attack success rates for this attack can be found in Table IX.

C. Fault Attack Results

The minimum, average, and maximum number of bit flips required for the attacks described in Section V-A are listed in Table X (4-bit quantized networks) and Table XI (8-bit quantized networks).

As discussed in Section IV-B, in the case of 4-bit quantized networks, we expect to see around $6 \times (11 \times \text{ in the case})$ of 8-bit quantized networks) increase in the number of bit flips required for protected implementations as compared to unprotected implementations. The results for T-BFA and TA-LBF in Tables X and XI agree with our expectations.

For example, TA-LBF attacks on the 4-bit quantized VGG-11 need on average 10.999 bit flips. When $C_{(9,4)}$ is used for the protection, the average number of bit flips is 84.531, which is

				# of bit flips										
				Original $C_{(7,3)}$ $C_{(8,4)}$						$C_{(9,4)}$				
Dataset	Attack	Model	min	avg	max	min	avg	max	min	avg	max	min	avg	max
	BFA	ResNet-20	4	14.87	52	28	100.15	331	32	114.32	380	32	115.02	383
	DIA	VGG-11	36	79.83	200	233	450.4	1068	260	499.72	1180	271	525.81	1246
	T-BFA	ResNet-20	9	19.86	29	63	138.57	200	72	158.28	228	72	158.43	229
10	N-to-1	VGG-11	34	49.79	376	235	329.93	2493	268	375.64	2828	269	379.62	2865
CIFAR-10	T-BFA	ResNet-20	6	12.02	19	42	83.79	133	48	95.72	152	48	95.81	152
FA	1-to-1	VGG-11	30	51.41	96	182	324.28	575	208	367.72	648	212	375.45	669
G	T-BFA	ResNet-20	7	15.29	35	49	106.94	245	56	122.2	280	56	122.23	280
	1-to-1 stealthy	VGG-11	3	12.37	37	7	82.33	250	8	94.04	284	10	94.68	287
	TA-LBF	ResNet-20	3	5.23	11	21	36.33	77	24	41.47	88	24	41.56	88
	IA-LDF	VGG-11	4	11	43	17	73.54	301	20	83.91	344	21	84.53	344
	BFA	ResNet-18	11	171.05	614	77	879.17	2466	88	968.96	2664	88	1021.32	2848
	БГА	VGG-11	47	498.83	1281	309	1828.19	4311	352	1958.24	4568	356	2138.04	5060
	T-BFA	ResNet-18	19	68.66	111	133	467.07	746	152	531.28	848	152	535.67	856
CIFAR-100	N-to-1	VGG-11	42	178.61	508	258	1179.32	3342	288	1335.28	3784	300	1357.31	3842
	T-BFA	ResNet-18	15	32.28	123	99	218.64	840	112	248.48	956	114	250.92	963
FA	1-to-1	VGG-11	31	173.04	1050	214	1152.15	6559	244	1306.6	7384	245	1324.21	7575
1 8	T-BFA	ResNet-18	3	4.65	25	18	32.22	172	20	36.76	196	21	36.87	197
	1-to-1 stealthy	VGG-11	3	3.47	10	21	24.29	70	24	27.76	80	24	27.76	80
	TA-LBF	ResNet-18	7	30.51	78	49	209.76	531	56	239	604	56	240.27	609
	IA-LDF	VGG-11	52	148.50	198	364	1032	1386	416	1178	1584	416	1180.50	1584

 TABLE X.
 Number of bit flips required for each attack on 4-bit quantized networks with the original two's complement encoding and with our chosen binary codes.

								# of	bit flips					
				Original			$C_{(12,3)}$			$C_{(13,4)}$			$C_{(14,4)}$	
Dataset	Attack	Model	min	avg	max	min	avg	max	min	avg	max	min	avg	max
	BFA	ResNet-20	8	19	57	96	222.72	660	96	223.34	662	104	241.96	717
	DIT	VGG-11	49	105.73	200	564	1041.59	1919	578	1070.86	1988	627	1161.97	2162
	T-BFA	ResNet-20	12	21.9	29	144	262.53	348	144	262.62	348	156	284.52	377
10	N-to-1	VGG-11	47	81.75	207	471	931.38	2415	484	939.34	2432	525	1018.23	2637
Å	T-BFA	ResNet-20	8	13.77	22	96	165.09	264	96	165.14	264	104	178.91	286
CIFAR-10	1-to-1	VGG-11	42	83.29	216	462	934.85	2559	466	943.04	2564	504	1021.89	2778
G	T-BFA	ResNet-20	8	16.34	37	96	195.81	444	96	195.84	444	104	212.16	481
	1-to-1 stealthy	VGG-11	3	5.6	53	12	64.68	609	14	64.86	610	15	70.24	661
	TA-LBF	ResNet-20	2	6.24	12	24	74.18	144	24	74.25	144	26	80.44	156
	IA-LDI	VGG-11	4	26.21	81	36	301.54	942	38	302.78	946	41	327.96	1025
	BFA	ResNet-18	17	104.47	360	198	1040.09	3333	200	1065.94	3448	217	1156.85	3746
	DIA	VGG-11	60	428.05	1106	678	3206.22	6765	688	3328	7070	746	3602.61	7658
9	T-BFA	ResNet-18	21	34.99	82	246	413.13	978	248	415.26	980	269	450.21	1062
-10	N-to-1	VGG-11	42	214.96	796	483	2501.43	9213	490	2520.7	9286	532	2733.58	10070
AR	T-BFA	ResNet-18	14	33.16	348	168	396.42	4173	168	396.92	4174	182	430.08	4522
CIFAR-100	1-to-1	VGG-11	29	150.13	758	348	1767.55	8823	348	1776.08	8894	377	1925.37	9646
0	T-BFA	ResNet-18	3	3.99	21	36	47.73	249	36	47.78	250	39	51.77	271
	1-to-1 stealthy	VGG-11	3	3.19	6	36	38.28	72	36	38.28	72	39	41.47	78
	TA-LBF	ResNet-18	9	46.63	112	108	557.01	1341	108	557.86	1342	117	604.49	1454

TABLE XI. NUMBER OF BIT FLIPS REQUIRED FOR EACH ATTACK ON 8–BIT QUANTIZED NETWORKS WITH THE ORIGINAL TWO'S COMPLEMENT ENCODING AND WITH OUR CHOSEN BINARY CODES.

 $7.69 \times$ more compared to the unprotected implementation. As shown in Table VIII, using $C_{(9,4)}$, codewords corresponding to integers that only differ in the MSB have Hamming distances 8. This explains why the increase in the number of bit flips required.

In summary, using $C_{(7,3)}$ for the countermeasure, for T-BFA N-to-1 attacks, the average number of bit flips for protected implementations is between $6.60 \times$ (VGG-11, CIFAR-100) to $6.98 \times$ (ResNet-20, CIFAR-10) of that for unprotected implementations. Moreover, we have $6.31 \times$ (VGG-11, CIFAR-10) to $6.97 \times$ (ResNet-20, CIFAR-10) for T-BFA 1-to-1 attacks; $6.66 \times$ (VGG-11, CIFAR-10) to $7 \times$ (VGG-11, CIFAR-100) for 1-to-1 stealthy attacks; and $6.69 \times$ (VGG-11, CIFAR-10) to $6.95 \times$ (VGG-11, CIFAR-100) for TA-LBF attacks.

When $C_{(8,4)}$ is used as our binary code, the change in the averaged number of bit flips for protected implementation compared to that for unprotected implementation is $7.48 \times$ (VGG-11, CIFAR-100) to $7.97 \times$ (ResNet-20, CIFAR-10) in the case of T-BFA N-to-1 attacks, $7.15 \times$ (VGG-11, CIFAR-10) to $7.96 \times$ (ResNet-20, CIFAR-10) in T-BFA 1-to-1 attacks, $7.60 \times$ (VGG-11, CIFAR-10) to $8 \times$ (VGG-11, CIFAR-100) in T-BFA 1-to-1 stealthy attacks, and $7.63 \times$ (VGG-11, CIFAR-10) to $7.93 \times$ (VGG-11, CIFAR-100) in TA-LBF attacks.

As for $C_{(9,4)}$, the protection provided compared to the original two's complement implementation is $7.6 \times$ (VGG-11, CIFAR-100) to $7.98 \times$ (ResNet-20, CIFAR-10) for T-BFA N-to-1 attacks, $7.3 \times$ (VGG-11, CIFAR-10) to $7.97 \times$ (ResNet-20, CIFAR-10) for T-BFA 1-to-1 attacks, $7.65 \times$ (VGG-11, CIFAR-10) to $8 \times$ (VGG-11, CIFAR-100) for T-BFA 1-to-1 stealthy attacks, and $7.69 \times$ (VGG-11, CIFAR-10) to $7.95 \times$ (VGG-11, CIFAR-100) for TA-LBF attacks.

However, for protection against BFA attacks, the increase in the average number of bit flips fluctuates more. Using $C_{(7,4)}$, the minimum change is $3.66 \times$ (VGG-11, CIFAR-100) and the maximum change is $6.74 \times$ (ResNet-20, CIFAR-10). With $C_{(8,4)}$, the range is between $3.93 \times$ (VGG-11, CIFAR-100)

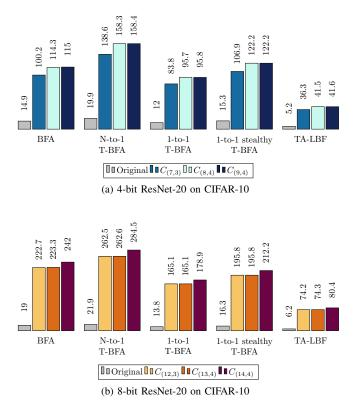


Fig. 6. Averaged number of bit flips required for BFA, T-BFA, and TA-LBF attacks on quantized ResNet-20, with and without DeepNcode countermeasure.

to 7.69× (ResNet-20, CIFAR-10). In case of $C_{(9,4)}$ we have $4.29\times$ (VGG-11, CIFAR-100) to 7.74× (ResNet-20, CIFAR-10).

To explain this observation, we take a further analysis of the bit flip attacks on the weight values by each attack method. There were in total 61, 812 weight value changes achieved by BFA attacks, among which 20.18% resulted in more than 1-bit changes. However, for T-BFA and TA-LBF attacks, 2-4 bit changes sum up to between 0.44% (T-BFA N-to-1) and 0.85% (TA-LBF). For example, with the code $C_{(7,4)}$, the distances between the codewords are at most 7. Compared to 2-, 3-, or 4-bit flips, 7 is just $3.5\times$, $2.3\times$, or $1.75\times$ increase. This explains why the protection against BFA is not as strong as that against other attacks.

In the case of 8-bit quantized neural networks, we have similar results. The change in the averaged number of bit flips ranges from $7.49 \times$ (BFA attack on VGG-11 for CIFAR-100 with $C_{(12,3)}$ for the countermeasure) to $13 \times$ (T0BFA 1-to-1 stealthy attack on VGG-11 for CIFAR-100 with $C_{(12,3)}$ for the countermeasure).

We note that for some cases, the number of bit flips is smaller for T-BFA 1-to-1 stealthy attack than for T-BFA 1-to-1 attack, e.g. for 4-bit quantized VGG-11. This is because of the stopping criteria of the attacks – for 1-to-1 attacks, we reach ASR 100% while for 1-to-1 stealthy attacks, we may not reach ASR 100% (see Table IX).

For a better overview, we include two bar charts demonstrating the averaged number of bit flips required for BFA, T-BFA, and TA-LBF attacks on quantized ResNet-20 in Figure 6, where Figures 6 (a) and (b) detail the results for 4-bit and 8bit quantized ResNet-20, respectively. Apart from the relative numbers, it is also important to look at the total amount of bit flips, which becomes impractical for the attacker if a detection function is run periodically on top of DeepNcode. The shortest time required for a successful Rowhammer attack is over 11 seconds for a 4-bit quantization and 23 seconds for an 8-bit one, thus providing a large time window to run a notification/recovery procedure. We discuss this in more detail in Section VI-B.

VI. DISCUSSION

A. Overheads

Memory overhead. The memory overhead is directly related to the type of code used. We state the details for each code in Tables XII and XIII for 4-bit and 8-bit networks, respectively. Generally, overheads for 8-bit quantization are lower in relative numbers, while providing better detection properties.

Another look at the memory overhead would be from the perspective of how many times more bit flips the attacker needs for an additional bit of overhead. If we take the averaged results from Figure 1, this ratio is as follows: $C_{(7,3)}$: 2.2×, $C_{(8,4)}$: 1.875×, $C_{(9,4)}$: 1.52×, $C_{(12,3)}$: 2.825×, $C_{(13,4)}$: 2.28×, $C_{(14,4)}$: 2.07×. We can see that the best trade-offs are provided by the shortest codes – $C_{(7,3)}$ and $C_{(12,3)}$, as adding additional bits does not greatly increase the number of required bit flips. Naturally, the decision needs to be made based on some risk analysis, depending on the attacker's assumed capabilities and the criticality of the deployed model.

Computation time overhead. The computation time overhead is related to the encoding and decoding functions. As the encoding is done only once before the model is deployed in the memory, the overhead is negligible compared to the time the model stays in the memory. The decoding is done on-demand (e.g. before every few inference executions). It depends on the security settings on how often we fetch the encoded values from the memory and decode them. In terms of relative time compared to the inference, on our setup (Intel Core i5-11400F @ 2.6GHz, 64 GB of RAM @ 3.2 GHz), it took on average $2.7 \times$ the decoding (e.g. 0.00083s for 4-bit ResNet-20 compared to 0.00031s for decoding $C_{(7,3)}$). Therefore, even for a single inference, the time overhead is around 37.3%, but we argue that it is not necessary to calculate this for every single inference as attacking several weights with a Rowhammer takes a much longer time. According to [48], where the Rowhammer attack was used for a recovery of RSA keys, the average flipping speed was ≈ 0.31 bits/second. For example, let us take the worst case scenario from Figure 6 (a): TA-LBF attack on 4-bit quantized ResNet-20 protected with the shortest code – $C_{(7,3)}$. The attacker would require more than 11 seconds in an ideal scenario to mount a successful attack¹. Therefore, if the inference engine is running constantly, it would be sufficient to run the decoding routine every 1000 inference executions, making the time overhead negligible.

 $^{^1\}text{To}$ compare, without DeepNcode, the attacker would only need ≈ 1.6 seconds to cause enough bit flips in the same setting.

		Time overhead (s)							
Dataset	Model	$C_{(7,3)}$	$C_{(8,4)}$	$C_{(9,4)}$					
CIFAR-10	ResNet-20	0.00031	0.00032	0.00032					
CITAR-10	VGG-11	0.01147	0.01147	0.01147					
CIFAR-100	ResNet-18	0.01350	0.01350	0.01310					
CIFAR-100	VGG-11	0.03340	0.03341	0.03341					
Memory	overhead	75%	100%	125%					

 TABLE XII.
 TIME AND MEMORY OVERHEADS FOR DECODING

 WEIGHTS FOR QUANTIZED NETWORKS WITH 4-BIT PRECISION.

		Tiı	ne overhead	(s)
Dataset	Model	$C_{(12,3)}$	$C_{(13,4)}$	$C_{(14,4)}$
CIFAR-10	ResNet-20	0.00032	0.00032	0.00033
CITAR-10	VGG-11	0.01146	0.01147	0.01146
CIFAR-100	ResNet-18	0.01351	0.01350	0.01351
CITAR-100	VGG-11	0.03341	0.03341	0.03340
Memory	overhead	50%	62.5%	75%

 TABLE XIII.
 TIME AND MEMORY OVERHEADS FOR DECODING

 WEIGHTS FOR QUANTIZED NETWORKS WITH 8-BIT PRECISION.

B. DeepNcode with Detection Capability

There is a possibility to utilize DeepNcode as a detection countermeasure, similarly to [37], [38]. As the decoding of weights takes a much smaller amount of time compared to a successful Rowhammer attack, and the number of bit flips required with DeepNcode protection increases significantly, it is possible to choose a setting so that weight corruption gets detected before a successful attack happens. Therefore, we can set a detection alarm that runs the decoding function every few seconds irrespective of whether the inference is running or not to provide us with a sufficient security margin. In this scenario, considering the Rowhammer speed is relatively stable with a given DRAM frequency, we could detect the attack attempt with a 100% detection rate.

C. Choice of Code

From the attack results, we can see that when the attack mostly changes just 1 bit of the weight values, with a proper encoding design, we can increase the number of bit flips by a factor close to the maximum distance achieved by codewords of the code. In case the attack requires more bit flips in a single weight value, longer codes, and therefore larger distances between codewords, will be needed for similar protection levels. As the time overhead does not change significantly with longer codes, the only thing to consider in this trade-off scenario would be the memory overhead.

VII. CONCLUSION

In this paper, we presented DeepNcode, an encoding-based countermeasure against bit-flip attacks on neural networks. The protection is based on Hamming codes and extended Hamming codes with various parameters, providing high detection rates for adversarial (but also non-adversarial) bit flips. We focused on protecting quantized neural networks with 4-bit and 8-bit quantization as these are the most common targets of these attacks in the literature. Through extensive experimental evaluation, we demonstrated the utility of our countermeasure on state-of-the-art bit flip attacks and multiple publicly available models and datasets. Time and memory

overheads of DeepNcode show a good trade-off between the resources and security.

REFERENCES

- C. Szegedy, W. Zaremba, I. Sutskever, J. Bruna, D. Erhan, I. Goodfellow, and R. Fergus, "Intriguing properties of neural networks," *arXiv* preprint arXiv:1312.6199, 2013.
- [2] B. Biggio and F. Roli, "Wild patterns: Ten years after the rise of adversarial machine learning," in *Proceedings of the 2018 ACM SIGSAC Conference on Computer and Communications Security*, 2018, pp. 2154–2156.
- [3] L. Batina, S. Bhasin, J. Breier, X. Hou, and D. Jap, "On implementationlevel security of edge-based machine learning models," in *Security and Artificial Intelligence: A Crossdisciplinary Approach*. Springer, 2022, pp. 335–359.
- [4] S. Mittal, H. Gupta, and S. Srivastava, "A survey on hardware security of dnn models and accelerators," *Journal of Systems Architecture*, vol. 117, p. 102163, 2021.
- [5] J. Breier, X. Hou, D. Jap, L. Ma, S. Bhasin, and Y. Liu, "Practical fault attack on deep neural networks," in *Proceedings of the 2018* ACM SIGSAC Conference on Computer and Communications Security. ACM, 2018, pp. 2204–2206.
- [6] S. Hong, P. Frigo, Y. Kaya, C. Giuffrida, and T. Dumitraş, "Terminal brain damage: Exposing the graceless degradation in deep neural networks under hardware fault attacks," in 28th USENIX Security Symposium (USENIX Security 19), 2019, pp. 497–514.
- [7] Y. Liu, L. Wei, B. Luo, and Q. Xu, "Fault injection attack on deep neural network," in 2017 IEEE/ACM International Conference on Computer-Aided Design (ICCAD). IEEE, 2017, pp. 131–138.
- [8] J. Breier, D. Jap, X. Hou, S. Bhasin, and Y. Liu, "Sniff: reverse engineering of neural networks with fault attacks," *IEEE Transactions* on *Reliability*, vol. 71, no. 4, pp. 1527–1539, 2021.
- [9] A. S. Rakin, Z. He, and D. Fan, "Tbt: Targeted neural network attack with bit trojan," in *Proceedings of the IEEE/CVF Conference on Computer Vision and Pattern Recognition*, 2020, pp. 13 198–13 207.
- [10] J. Breier, X. Hou, M. Ochoa, and J. Solano, "Foobar: Fault fooling backdoor attack on neural network training," *IEEE Transactions on Dependable and Secure Computing*, vol. 20, no. 3, pp. 1895–1908, 2023.
- [11] A. S. Rakin, L. Yang, J. Li, F. Yao, C. Chakrabarti, Y. Cao, J.-s. Seo, and D. Fan, "RA-BNN: Constructing robust & accurate binary neural network to simultaneously defend adversarial bit-flip attack and improve accuracy," arXiv preprint arXiv:2103.13813, 2021.
- [12] Z. He, A. S. Rakin, J. Li, C. Chakrabarti, and D. Fan, "Defending and harnessing the bit-flip based adversarial weight attack," in *Proceedings* of the IEEE/CVF Conference on Computer Vision and Pattern Recognition, 2020, pp. 14095–14103.
- [13] Y. Kim, R. Daly, J. Kim, C. Fallin, J. H. Lee, D. Lee, C. Wilkerson, K. Lai, and O. Mutlu, "Flipping bits in memory without accessing them: An experimental study of dram disturbance errors," ACM SIGARCH Computer Architecture News, vol. 42, no. 3, pp. 361–372, 2014.
- [14] A. S. Rakin, Z. He, and D. Fan, "Bit-flip attack: Crushing neural network with progressive bit search," in *Proceedings of the IEEE/CVF International Conference on Computer Vision*, 2019, pp. 1211–1220.
- [15] A. S. Rakin, Z. He, J. Li, F. Yao, C. Chakrabarti, and D. Fan, "Tbfa: Targeted bit-flip adversarial weight attack," *IEEE Transactions on Pattern Analysis and Machine Intelligence*, vol. 44, no. 11, pp. 7928– 7939, 2021.
- [16] J. Bai, B. Wu, Y. Zhang, Y. Li, Z. Li, and S.-T. Xia, "Targeted attack against deep neural networks via flipping limited weight bits," *arXiv* preprint arXiv:2102.10496, 2021.
- [17] Y. LeCun, Y. Bengio, and G. Hinton, "Deep learning," *Nature*, vol. 521, no. 7553, pp. 436–444, 2015.
- [18] I. Hubara, M. Courbariaux, D. Soudry, R. El-Yaniv, and Y. Bengio, "Quantized neural networks: Training neural networks with low precision weights and activations," *The Journal of Machine Learning Research*, vol. 18, no. 1, pp. 6869–6898, 2017.
- [19] M. Nagel, M. Fournarakis, R. A. Amjad, Y. Bondarenko, M. Van Baalen, and T. Blankevoort, "A white paper on neural network quantization," arXiv preprint arXiv:2106.08295, 2021.
- [20] J. Breier and X. Hou, "How practical are fault injection attacks, really?" *IEEE Access*, vol. 10, pp. 113 122–113 130, 2022.

- [21] D. Boneh, R. A. DeMillo, and R. J. Lipton, "On the importance of checking cryptographic protocols for faults," in Advances in Cryptology—EUROCRYPT'97: International Conference on the Theory and Application of Cryptographic Techniques Konstanz, Germany, May 11– 15, 1997 Proceedings. Springer, 1997, pp. 37–51.
- [22] A. Baksi, S. Bhasin, J. Breier, D. Jap, and D. Saha, "A survey on fault attacks on symmetric key cryptosystems," ACM Computing Surveys, vol. 55, no. 4, pp. 1–34, 2022.
- [23] O. Mutlu and J. S. Kim, "Rowhammer: A retrospective," *IEEE Transactions on Computer-Aided Design of Integrated Circuits and Systems*, vol. 39, no. 8, pp. 1555–1571, 2019.
- [24] X. Hou, J. Breier, D. Jap, L. Ma, S. Bhasin, and Y. Liu, "Physical security of deep learning on edge devices: Comprehensive evaluation of fault injection attack vectors," *Microelectronics Reliability*, vol. 120, p. 114116, 2021.
- [25] Y. Luo, C. Gongye, Y. Fei, and X. Xu, "Deepstrike: Remotely-guided fault injection attacks on dnn accelerator in cloud-fpga," in 2021 58th ACM/IEEE Design Automation Conference (DAC). IEEE, 2021, pp. 295–300.
- [26] H. Chen, C. Fu, J. Zhao, and F. Koushanfar, "Proflip: Targeted trojan attack with progressive bit flips," in *Proceedings of the IEEE/CVF International Conference on Computer Vision*, 2021, pp. 7718–7727.
- [27] B. Selmke, J. Heyszl, and G. Sigl, "Attack on a dfa protected aes by simultaneous laser fault injections," in 2016 Workshop on Fault Diagnosis and Tolerance in Cryptography (FDTC). IEEE, 2016, pp. 36–46.
- [28] C. Patrick, B. Yuce, N. F. Ghalaty, and P. Schaumont, "Lightweight fault attack resistance in software using intra-instruction redundancy," in *Selected Areas in Cryptography–SAC 2016: 23rd International Conference, St. John's, NL, Canada, August 10-12, 2016, Revised Selected Papers 23.* Springer, 2017, pp. 231–244.
- [29] L. Zussa, A. Dehbaoui, K. Tobich, J.-M. Dutertre, P. Maurine, L. Guillaume-Sage, J. Clediere, and A. Tria, "Efficiency of a glitch detector against electromagnetic fault injection," in 2014 Design, Automation & Test in Europe Conference & Exhibition (DATE). IEEE, 2014, pp. 1–6.
- [30] W. He, J. Breier, S. Bhasin, N. Miura, and M. Nagata, "An fpgacompatible pll-based sensor against fault injection attack," in 2017 22nd Asia and South Pacific Design Automation Conference (ASP-DAC). IEEE, 2017, pp. 39–40.
- [31] S. Patranabis, A. Chakraborty, and D. Mukhopadhyay, "Fault tolerant infective countermeasure for aes," in *Security, Privacy, and Applied Cryptography Engineering: 5th International Conference, SPACE 2015, Jaipur, India, October 3-7, 2015, Proceedings 5.* Springer, 2015, pp. 190–209.
- [32] B. Mennink, "Beyond birthday bound secure fresh rekeying: Application to authenticated encryption," in Advances in Cryptology– ASIACRYPT 2020: 26th International Conference on the Theory and Application of Cryptology and Information Security, Daejeon, South Korea, December 7–11, 2020, Proceedings, Part I 26. Springer, 2020, pp. 630–661.
- [33] A. Baksi, S. Bhasin, J. Breier, M. Khairallah, T. Peyrin, S. Sarkar, and S. M. Sim, "Default: Cipher level resistance against differential fault attack," in Advances in Cryptology–ASIACRYPT 2021: 27th International Conference on the Theory and Application of Cryptology and Information Security, Singapore, December 6–10, 2021, Proceedings, Part II 27. Springer, 2021, pp. 124–156.
- [34] J. Breier and X. Hou, "Feeding two cats with one bowl: On designing a fault and side-channel resistant software encoding scheme," in *Topics* in Cryptology-CT-RSA 2017: The Cryptographers' Track at the RSA Conference 2017, San Francisco, CA, USA, February 14–17, 2017, Proceedings. Springer, 2017, pp. 77–94.
- [35] J. Breier, X. Hou, and Y. Liu, "On evaluating fault resilient encoding schemes in software," *IEEE Transactions on Dependable and Secure Computing*, vol. 18, no. 3, pp. 1065–1079, 2019.
- [36] X. Guo and R. Karri, "Recomputing with permuted operands: A concurrent error detection approach," *IEEE Transactions on Computer-Aided Design of Integrated Circuits and Systems*, vol. 32, no. 10, pp. 1595–1608, 2013.
- [37] J. Li, A. S. Rakin, Z. He, D. Fan, and C. Chakrabarti, "Radar: Runtime adversarial weight attack detection and accuracy recovery," in 2021

Design, Automation & Test in Europe Conference & Exhibition (DATE). IEEE, 2021, pp. 790–795.

- [38] M. Javaheripi and F. Koushanfar, "Hashtag: Hash signatures for online detection of fault-injection attacks on deep neural networks," in 2021 IEEE/ACM International Conference On Computer Aided Design (ICCAD). IEEE, 2021, pp. 1–9.
- [39] J. Wang, Z. Zhang, M. Wang, H. Qiu, T. Zhang, Q. Li, Z. Li, T. Wei, and C. Zhang, "Aegis: Mitigating targeted bit-flip attacks against deep neural networks," in *32nd USENIX Security Symposium (USENIX Security 23)*, 2023, pp. 2329–2346.
- [40] Q. Liu, J. Yin, W. Wen, C. Yang, and S. Sha, "{NeuroPots}: Realtime proactive defense against {Bit-Flip} attacks in neural networks," in 32nd USENIX Security Symposium (USENIX Security 23), 2023, pp. 6347–6364.
- [41] O. Özdenizci and R. Legenstein, "Improving robustness against stealthy weight bit-flip attacks by output code matching," in *Proceedings of the IEEE/CVF Conference on Computer Vision and Pattern Recognition*, 2022, pp. 13 388–13 397.
- [42] R. Zhou, S. Ahmed, A. S. Rakin, and S. Angizi, "DNN-defender: An in-DRAM deep neural network defense mechanism for adversarial weight

attack," arXiv preprint arXiv:2305.08034, 2023.

- [43] F. J. MacWilliams and N. J. A. Sloane, *The Theory of Error-Correcting Codes*. North-Holland Publishing Company, 1977.
- [44] S. Ling and C. Xing, Coding Theory: A First Course. Cambridge University Press, 2004.
- [45] A. Torralba, R. Fergus, and W. T. Freeman, "80 million tiny images: A large data set for nonparametric object and scene recognition," *IEEE Transactions on Pattern Analysis and Machine Intelligence*, vol. 30, no. 11, pp. 1958–1970, 2008.
- [46] A. Krizhevsky, G. Hinton *et al.*, "Learning multiple layers of features from tiny images," 2009.
- [47] K. Simonyan and A. Zisserman, "Very deep convolutional networks for large-scale image recognition," in 3rd International Conference on Learning Representations, ICLR 2015, San Diego, CA, USA, May 7-9, 2015, Conference Track Proceedings, Y. Bengio and Y. LeCun, Eds., 2015. [Online]. Available: http://arxiv.org/abs/1409.1556
- [48] A. Kwong, D. Genkin, D. Gruss, and Y. Yarom, "Rambleed: Reading bits in memory without accessing them," in 41st IEEE Symposium on Security and Privacy (S&P), 2020.