Learning to Transform Dynamically for Better Adversarial Transferability

* †Rongyi Zhu * †Zeliang Zhang Susan Liang Zhuo Liu ‡ Chenliang Xu University of Rochester

{rongyi.zhu, zeliang.zhang, susan.liang, zhuo.liu, chenliang.xu}@rochester.edu

Abstract

Adversarial examples, crafted by adding perturbations imperceptible to humans, can deceive neural networks. Recent studies identify the adversarial transferability across various models, i.e., the cross-model attack ability of adversarial samples. To enhance such adversarial transferability, existing input transformation-based methods diversify input data with transformation augmentation. However, their effectiveness is limited by the finite number of available transformations. In our study, we introduce a novel approach named Learning to Transform (L2T). L2T increases the diversity of transformed images by selecting the optimal combination of operations from a pool of candidates, consequently improving adversarial transferability. We conceptualize the selection of optimal transformation combinations as a trajectory optimization problem and employ a reinforcement learning strategy to effectively solve the problem. Comprehensive experiments on the ImageNet dataset, as well as practical tests with Google Vision and GPT-4V, reveal that L2T surpasses current methodologies in enhancing adversarial transferability, thereby confirming its effectiveness and practical significance. The code is available at https://github.com/RongyiZhu/L2T.

1. Introduction

Neural networks have been adopted as the building block for various real-world applications, such as face detection [28, 39, 44], autonomous driving [12, 25], and medical diagnosis [1, 37]. However, neural networks are vulnerable to adversarial examples, which contain human imperceptible adversarial perturbations on the benign input. This issue is increasingly concerning researchers, as it is essential for ensuring the trustworthy use of neural networks [3, 19, 69–73].

In real-world scenarios of adversarial attacks [29, 42, 56], the target model is usually inaccessible. To attack these inaccessible models, many studies instead rely on surrogate mod-

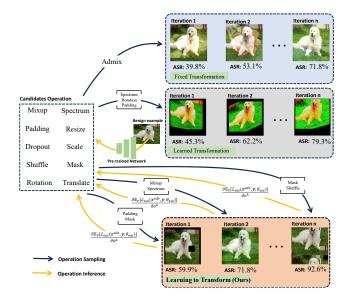


Figure 1. For input transformation-based attacks, most works design a fixed transformation and use it to craft the adversarial perturbation. The learning-based methods preliminarily predict augmentation strategies for current images for better adversarial transferability. These methods cannot respond to the distribution shifts between benign images and adversarial examples. We propose Learning to Transform (L2T), which uses the dynamic of the optimal transformation in each iteration to further boost the adversarial transferability.

els to generate adversarial examples [7, 61, 74] and use generated samples to mislead the target model. This cross-model attack ability of samples generated on the surrogate models is called "adversarial transferability." Numerous research studies are dedicated to enhancing adversarial transferability, which can be classified into four categories: gradient-based methods [7, 26, 47, 50], input transformation-based methods [8, 26, 49, 61], architecture-based methods [23, 55], and ensemble-based methods [30, 64]. Among these attack methodologies, input transformation-based methods gain much popularity because of their plug-n-play advantage, which can be seamlessly integrated into other attack techniques [7, 47]. However, we discover that existing input

^{*}Equal contribution

[†]Project lead

[‡]Corresponding author

transformation-based methods adopt the same transformation when crafting adversarial examples, limiting the flexibility of transformation operations. We hypothesize that we should select the optimal transformation dynamically in each iteration to enhance the adversarial transferability.

As shown in Fig. 1, prior input transformation-based methods often revolve around designing fixed augmentation strategies like resizing inputs [61], block masking [10], or mix-up [49]. A more dynamic approach is presented by [67], advocating the precomputation of various sequences of augmentation strategies to apply to each iteration to enhance the attack performance. Complementing this, Wu et al. [57] proposes the use of generative models for image augmentation to boost the adversarial transferability. Some studies go further, combining multiple augmentation strategies to amplify input diversity to improve the performance. For example, Yuan et al. [68] introduces a neural network that generates a prediction of the optimal transformation strategy and applies the strategy to improve performance. A further improvement is hindered by the limited number of transformations.

To fully utilize the limited number of transformations, a natural idea is to use a combination of operations. However, it is not always efficient to combine different transformations together for attack, as reported in [53]. We expect to find an optimal combination of transformations to achieve a tradeoff between operation diversity and adversarial transferability. Nonetheless, the enormity of the search space presents a significant challenge, impeding the identification of the most efficacious combination of transformations during an attack for optimal adversarial transferability. To surmount this hurdle, we conceptualize the search process of the optimal combination of transformations as a problem of optimal trajectory search. Each node within this trajectory represents an individual transformation, and each directed edge means a transfer of the optimal transformation from the current step to the next step. To effectively obtain the optimal trajectory in such a large search space, we design a reinforcement learning-based approach, capitalizing on its demonstrated efficacy in navigating expansive search domains.

In this paper, we introduce a novel framework called Learning to Transform (L2T) to improve the adversarial transferability of generated adversarial examples. L2T dynamically learns and applies the optimal input transformation in each iteration. Instead of exhaustively enumerating all possible input transformation methods, we employ a reinforcement learning-based approach to reduce the search space and better utilize the transformations to improve the diversity. In each iteration of the adversarial attack, we sample a subset of transformations and apply them to the adversarial examples. Subsequently, we update the sampling probabilities by conducting gradient ascent to maximize the loss. Our method effectively learns the dynamics of optimal transformations in attacks, leading to a significant enhancement in

adversarial transferability. Additionally, compared to other learn-based adversarial attack methods, our approach is more efficient for adversarial example generation, as it obviates the need for additional training modules.

We summarize our contributions as follows,

- We formulate the problem of optimal transformation in adversarial attacks, which studies finding the optimal combination of transformations to increase the input diversities, thus improving the adversarial transferability.
- We propose Learning to Transform (L2T) that exploits the optimal transformation in each iteration and dynamically adjusts transformations to boost adversarial transferability.
- Extensive experiments on the ImageNet dataset demonstrate that L2T outperforms other baselines. We also validate L2T's superiority in real-world scenarios, such as Google Vision and GPT-4V.

2. Related Work

2.1. Adversarial Attack

Various adversarial attacks have been proposed, e.g., gradient-based attack [13, 20, 34], transfer-based attack [7, 33, 54, 61], score-based attack [4, 18, 22], decision-based attack [2, 21, 52], generation-based attack [48, 58]. Among these, transfer-based attacks do not require the information of the victim models, making it popular to attack the deep models in the real world and raise more research interests. To improve adversarial transferability, various momentumbased attacks have been proposed, such as MI-FGSM [7], NI-FGSM [26], VMI-FGSM [47], EMI-FGSM [50], etc. Several input transformation methods are also proposed, such as DIM [61], TIM [8], SIM [26], Admix [49], SIA [53], STM [11], BSR [46], etc., which augment images used for adversarial perturbation computation to boost transferability. The input transformation-based methods can be integrated into the gradient-based attacks for better performance.

Delving into the input transformation-based methods, most works are limited to designing a fixed transformation to augment the images, which limits the diversity of transformed images and the adversarial transferability. To address this issue, some researchers [57, 67, 68] propose to augment the images with a set of multiple transformations predicted by a pre-trained network. Automatic Model Augmentation (AutoMA) [67] adopts a Proximal Policy Optimization (PPO) algorithm in search of a strong augmentation policy. Adversarial Transformation-enhanced Transfer Attack (ATTA) [57] proposes to employ an adversarial transformation network in modeling the most harmful distortions. Adaptive Image Transformation Learner (AITL) [68] incorporates different image transformations into a unified framework to learn adaptive transformations for each benign sample to boost adversarial transferability. By applying optimal multiple transformations, the adversarial attack performance is largely improved.

2.2. Adversarial Defense

Various defense approaches have been proposed to mitigate the threat of adversarial attacks, such as adversarial training [34, 43, 51], input preprocessing [35, 59], feature denoising [24, 60, 66], certified defense [6, 14, 36], etc. Liao et al. [24] train a denoising autoencoder, namely the High-level representation guided denoiser (HGD), to purify the adversarial perturbations. Xie et al. [59] propose to randomly resize the image and add padding to mitigate the adversarial effect, namely the Randomized resizing and padding (R&P). Xu et al. [65] propose the Bit depth reduction (Bit-Red) method, which reduces the number of bits for each pixel to squeeze the perturbation. Liu et al. [31] defend against adversarial attacks by applying a JPEG-based compression method to adversarial images. Cohen et al. [6] adopt randomized smoothing (RS) to train a certifiably robust classifier. Naseer et al. [35] propose a Neural Representation Purifier (NRP) to eliminate perturbation.

3. Learning to Transform

3.1. Task definition

The crafting of adversarial examples usually takes an iterative framework to update the adversarial perturbation. Given a benign sample \boldsymbol{x} and the corresponding label y, a transferable attack takes a surrogate classifier f_{θ} and iteratively updates the adversarial example \boldsymbol{x}^{adv} to maximize the loss of classifying $f_{\theta}(\boldsymbol{x}^{adv})$ to y. Take I-FGSM [40] as an example. The adversarial example \boldsymbol{x}^{adv}_t at the t-th iteration can be formulated as follows:

$$\boldsymbol{x}_{t}^{adv} = \boldsymbol{x}_{t-1}^{adv} + \alpha \cdot \text{sign}(\nabla_{\boldsymbol{x}_{t}^{adv}} J(f_{\boldsymbol{\theta}}(\boldsymbol{x}_{t-1}^{adv}, y))), \quad (1)$$

$$\begin{split} \boldsymbol{x}_{t}^{adv} &= \boldsymbol{x}_{t-1}^{adv} \\ &+ \alpha \cdot \mathrm{sign}(\nabla_{\boldsymbol{x}_{t-1}^{adv}} J(f_{\boldsymbol{\theta}}(\boldsymbol{x}_{t-1}^{adv}, y))), \end{split}$$

where we denote α as the step size, $J(\cdot,\cdot)$ as the classification loss function. As identified by previous studies, the adversarial example exhibits a characteristic of transferability, where the adversarial examples generated by the surrogate model can fool other neural networks.

Input transformation-based methods are one of the most effective methods to boost adversarial transferability. With these methods, the adversarial samples are firstly transformed by a set of image transformations and then proceeded to gradient calculation. Let φ denote a set of image transformations operation o, where $\varphi = \{o^i | i \in \{1, 2, ..., k\}\}$. At the t-th iteration, the adversarial example \boldsymbol{x}_t^{adv} is transformed sequentially by o^i as follows,

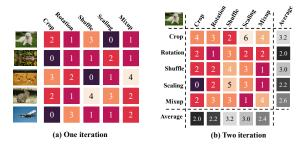


Figure 2. Comparsion for different operations in boosting the adversarial transferability. The number in the box denotes the number of fooled models (Maximum: 9). In (a), the horizontal axis denotes different transformation operations and the vertical axis denotes different benign examples. In (b), the vertical axis denotes the transformation used in the first iteration and the horizontal axis denotes the transformation used in the second iteration

$$\varphi(\boldsymbol{x}_{t}^{adv}) = o^{k} \oplus o^{k-1} \oplus \cdots \oplus o^{1}(\boldsymbol{x}_{t}^{adv}), \tag{2}$$

where $o^2 \oplus o^1(\boldsymbol{x})$ denotes the operation $o^2(o^1(\boldsymbol{x}))$, o^1 , $o^2 \in \varphi$. We use the gradient of $\varphi(\boldsymbol{x}_t^{adv})$ with respect to the loss function to update the adversarial perturbation as Eq. (1).

There are two categories for selecting the operation set φ in the previous study. One line of research focuses on designing fixed transformation-based methods, which use a pre-defined transformation φ . For example, Admix chooses mixup and scaling for transformation φ . The other line of research proposes the learning-based transformation methods, which usually use a generative model to directly generate the transformed $\varphi(x)$. Compared with the fixed transformation-based methods, learning-based methods enjoy more diversity of transformed images, leading to a better performance in adversarial transferability. In our work, we study the learning-based transformation methods.

3.2. Motivation

Previous research designs lots of transformations to improve the diversity of images, thus guiding the adversarial attacks to focus more on the invariant robust features. However, it does not always work by increasing the number of transformed images for attacks to boost the adversarial transferability. Because some combination of transformations can cause damage to original examples, losing massive amounts of information used for transferable attacks. A natural question occurs to us, for one image, does there exist the optimal combination of transformations for the best adversarial transferability?

To answer this question, we start by generating adversarial examples in one iteration. We take an example of crafting adversarial examples using ResNet-18 to attack other 9 models¹. We denote 5 operations for input transformation meth-

¹ResNet-101, DenseNet-121, ResNext-50, Inception-v3, Inception-v4,

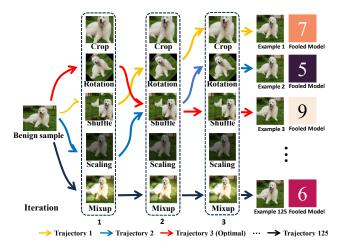


Figure 3. There exists an optimal transformation trajectory for boosting adversarial transferability. However, the search space increases exponentially with iteration number and operation number.

ods, namely the crop, rotation, shuffle, scaling, and mix-up. We use these operations on five images for attacks and report the number of models fooled. We report the results in Fig. 2. It can be seen that by shuffle, we can achieve the maximum transferable attack success rates on a dog image, indicating the optimal transformations in all possible 5 operations.

We continue our discussion in the two-iteration scenario. Following the same setting in one iteration, we report the number of fooled models. It can be seen that by choosing crop in the first iteration and scaling for the second iteration, which successfully fooled 6 models out of 9. We also notice that shuffle, the optimal transformation in one iteration, can not maintain the optimal performance. The average fooled model for shuffle is less than crop in 0.2.

Following the aforementioned discussion, we move on to generating adversarial examples in 3 iterations, where we only take one operation as the image transformation to attack the image. As exemplified in Fig. 3, there are $5\times 5\times 5$ possible trajectories to transform the image for attacks. Among these trajectories, it can achieve the best performance by first shuffling, then rotating, and last shuffling the image. It should be noted it cannot consistently achieve the best performance by increasing the number of transformations for a higher diversity. As shown in Fig. 3, we respectively take the scaling, shuffle, and rotation operations at each iteration in trajectory 2. However, it has the worst attack success rate among the presented results.

Generalizing the previous problem to common cases, we are motivated to identify an optimal transformation trajectory \mathcal{T} , which is defined as the sequence of transformation used in each iteration as $(\varphi_1, \varphi_2, \dots, \varphi_T)$, for the best adversarial transferability. Each element φ_T denotes the transformation

used in iteration t. It can be formulated as follows:

$$\mathcal{T}^* = \underset{\mathcal{T}}{\operatorname{argmax}} (\mathbb{E}[\mathcal{L}(f_{\theta}(\boldsymbol{x}_{\mathcal{T}}^{adv}), y)]), \tag{3}$$

$$\mathcal{T} = (\varphi_1, \varphi_2, \dots, \varphi_T) \tag{4}$$

where we denote x_T^{adv} as the adversarial example generated by the surrogate model under transformation trajectory T.

However, finding \mathcal{T}^* is hard. First, the search space is large. For example, supposing five candidate transformations, even if we only take one operation in one iteration to transform the image, we will still have an enormous search space for ten iterations that will be 5^{10} . The number of possible transformation trajectories grows exponentially with increasing the number of iterations and candidate transformations. Second, we can not access the black-box model f, making it hard to optimize the Eq. (3) directly. Besides, as identified in the previous work [68], each image has a different optimal transformation to boost the adversarial transferability. There is no optimal transformation trajectory shared for all images.

3.3. Methodology

The problem of Eq. (3) can be transformed into an optimal trajectory search problem, on which reinforcement learning has shown great compatibility. We are inspired to take a reinforcement learning-based approach in solving this optimization problem to enhance adversarial transferability.

Supposing we have M operations $\{o^1, o^2, \ldots, o^M\}$ in total, the optimal transformation trajectory \mathcal{T} is a temporal sequence of the combination of different operations. The probability \boldsymbol{p} contains M possibilities $\{p_{o^1}, p_{o^2}, \ldots, p_{o^M}\}$ for each iteration. Each element p_{o^m} denotes the possibility of sampling operation $o^m, m \in \{1, 2, \ldots, M\}$. And p_{o^m} follows $\sum\limits_{m=1}^M p_{o^m} = 1$. A transformation φ consists K operations $o^k, k \in \{1, 2, \ldots, M\}$. We sampled K operations from \boldsymbol{p} . We have the possibility of a transformation φ by $P(\varphi) = \prod\limits_{k=1}^K p_{o^k}$. For each iteration t, we sample a combination of transformation φ

For each iteration t, we sample a combination of transformation φ_t . Each transformation in φ_t is sampled from candidates depending on \boldsymbol{p} . To get an optimal trajectory $\mathcal{T}=(\varphi_1,...,\varphi_T)$, we need to dynamically optimize the sampling distribution \boldsymbol{p} in each iteration t. We formulate the problem of searching optima \boldsymbol{p}^* in each iteration as follows,

$$\begin{aligned} \boldsymbol{p}^* &= \arg\max_{\boldsymbol{p}} \mathbb{E}_{\varphi \sim \mathbf{p}}[\mathcal{L}(f_{\boldsymbol{\theta}}(\varphi(\tilde{\boldsymbol{x}}^{adv})), y)] \\ s.t. \quad \tilde{\boldsymbol{x}}^{adv} &= \arg\max_{\boldsymbol{x}^{adv}} \mathbb{E}_{\varphi \sim \mathbf{p}}[\mathcal{L}(f_{\boldsymbol{\theta}}(\varphi(\boldsymbol{x}^{adv})), y)], \end{aligned} \tag{5}$$

which is a bi-level optimization. The inner optimization targets to optimize the adversarial example, and the outer

optimization tries to find the optimal sampling probability. Following [27], we adopt an one-step optimization strategy to derive the approximated p^* :

$$p^* \approx p + \rho \cdot g_p, \tag{6}$$

where the ρ is the learning rate and g_p is the gradient for p.

Algorithm 1 Gradient policy for optimal augmentation search.

Input: Classifier $f(\cdot)$; The benign sample x with groundtruth label y; Loss function $\mathcal{L}(\cdot,\cdot)$; candidate operation pool Γ , the number of iterations T, perturbation scale ϵ , policy learning rate ρ , number of operations K, number of transformations L, decay factor μ ;

$$\alpha = \epsilon/T, \boldsymbol{g}_0 = 0, \boldsymbol{x}_0^{adv} = \boldsymbol{x}, \boldsymbol{p} \sim \mathcal{N}(0, 1)$$

while $t = 1 \leftarrow T$ do

- 1. Under the distribution p, sample L transformation φ_t , each consisting of K operations.

2. Transform adversarial examples:
$$\varphi_t^l(x_t^{adv}) = o^K \oplus o^{K-1} \oplus \cdots \oplus o^1(\boldsymbol{x}_t^{adv}).$$

3. Calculate the average gradient:

$$\begin{split} \bar{\pmb{g}} &= \frac{1}{L} \sum_{l=1}^{L} \nabla_{\pmb{x}_{t-1}^{adv}} \mathcal{L}(\varphi_t^l(\pmb{x}_{t-1}^{adv}), y). \\ \text{4. Update the momentum:} \end{split}$$

$$\mathbf{g}_t = \mu \mathbf{g}_{t-1} + \frac{\mathbf{g}}{||\bar{\mathbf{g}}||_1}.$$

$$g_t = \mu g_{t-1} + \frac{\bar{g}}{||\bar{g}||_1}.$$
5. Update the adversarial example:
$$x_t^{adv} = \text{clip}(x_{t-1}^{adv} + \alpha \cdot \text{sign}(g_t), 0, 1).$$
6. Calculate the probability gradient:

$$g_p = \frac{\partial \left(\frac{1}{L}\sum\limits_{l=1}^{L}\mathbf{P}(\varphi_t^l)\mathcal{L}(f_{\boldsymbol{\theta}}(\varphi_t^l(\mathbf{x}_t^{adv})),y)]\right)}{\partial \mathbf{P}(\varphi_t^l)}.$$

7. Update the probability

$$\boldsymbol{p} = \boldsymbol{p} + \rho \cdot \boldsymbol{g}_{\boldsymbol{p}}.$$

end while

Output: x_T^{adv} .

Implementation details. We present the overview of our method in Fig. 4. First, we sample L sequences of transformation $\varphi_t^l, l \in [1, 2, ..., L],$ depending on the sampling distribution p. Next, we get the transformed examples denoted as $\varphi_t^l(x_t^{adv})$. The probability of each sequence φ_t^l is $P(\varphi_t^l)$. We use φ_t to denotes all L transformation, $\varphi_t = \{\varphi_t^1, \varphi_t^2, ..., \varphi_t^L\}$. Then, we use Eq. (1) to update the adversarial examples for each iteration. The gradient is calculated by loss between L transformed examples and their corresponding labels. Last, after updating the adversarial example, we recompute the approximate p. Specifically, we

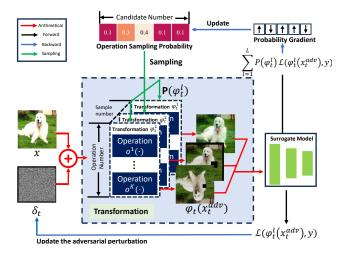


Figure 4. Overview of the pipeline in L2T. We use probability in sampling L transformations and update this probability through gradient ascent.

compute the gradient g_{o^k} of each sampled operation o^k as:

$$g_{o^{k}} = \frac{\partial \mathbb{E}_{\varphi_{t} \sim \mathbf{p}}[\mathcal{L}(f_{\theta}(\varphi_{t}(\mathbf{x}_{t}^{adv})), y)]}{\partial \mathbf{P}(\varphi_{t})} \cdot \frac{\partial \mathbf{P}(\varphi_{l})}{\partial p_{o^{k}}}$$

$$= \frac{\partial \sum_{l=1}^{L} \mathbf{P}(\varphi_{t}^{l}) \mathcal{L}(f_{\theta}(\varphi_{t}^{l}(\mathbf{x}_{t}^{adv})), y)])}{\partial \mathbf{P}(\varphi_{t}^{l})} \cdot \frac{\partial \mathbf{P}(\varphi_{l})}{\partial p_{o^{k}}} \cdot \frac{\partial \mathbf{P}(\varphi_{l})}{\partial p_{o^{k}}}$$

$$= \sum_{l=1}^{L} \mathcal{L}(f_{\theta}(\varphi_{t}^{l}(\mathbf{x}_{t}^{adv}), y)) \cdot \frac{\partial \mathbf{P}(\varphi_{t}^{l})}{\partial p_{o^{k}}}.$$
(7)

We concat the gradients for each operation as $[g_{o^1}, g_{o^2}, \dots, g_{o^K}]$, which is denoted as g_p . We use gradient ascent to update p by g_p with the learning rate ρ .

4. Experiments

4.1. Setup

Models. We evaluate the proposed method in three categories of target models. (1) Normally trained model: We select ten well-known models for experiments. ResNet-18 [15], ResNet-101 [15], ResNext-50 [63], DenseNet-121 [17], Inception-v3 [41], and Inception-v4 [41], ViT-B [9], PiT [16], Visformer [5], and Swin [32]. All of these models are pre-trained on the ImageNet dataset. (2) Adversarial trained models: we select four defense methods in our experiments. They are adversarial training (AT) [43], highlevel representation guided denoiser (HGD) [24], neural representation purifier (NRP) [35], and randomized smoothing (RS) [6]. (3) Vision API: to imitate a practical scenario, we compare the attack performance on popular vision API. We chose Google Vision, Azure AI, GPT-4V, and Bard, For categories (2) and (3), we use ensemble-based attack. We choose two CNN-based models, ResNet18 and Inception-v4,

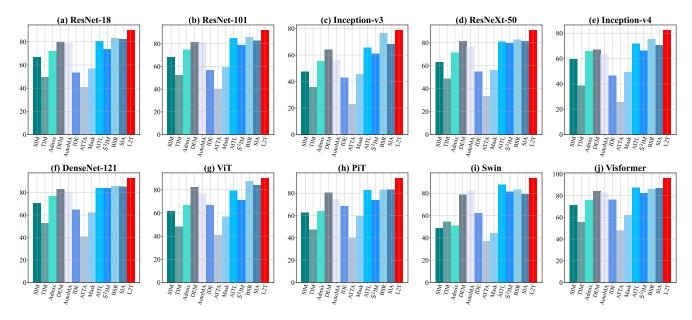


Figure 5. Average attack success rates (%) of ten models on the adversarial examples crafted on each model. The x-axis of each sub-figure denotes different attack methods. We include the detail number in our supplementary material.

and two transformer-based models, Visformer and Swin, to construct the ensemble surrogate model.

Dataset. Following previous works [49, 53, 61], we randomly choose 1,000 images from ILSVRC 2012 validation set [38]. All images are classified correctly by the models.

Baseline. We compare L2T with other input transformation adversarial methods. There are two categories of previous methods. The fixed transformation attack followed a fixed transformation scheme. We select TIM [8], SIM [26], Admix [49], DEM [75], IDE [62], Mask [10], S²IM [33], BSR [45], and SIA [53] for comparison. The learned transformation attack followed a set of transformations predicted by a trained network to generate adversarial examples. We also compare our method with learned transformation attacks, such as AutoMA [67], ATTA [57], and AITL [68]. All these methods are integrated with MI-FGSM [7] to generate adversarial examples.

Evaluation Settings. We follow the hyper-parameter setting of MI-FGSM and set the perturbation budget $\epsilon=16$, number of iteration T=10, step size $\alpha=\epsilon/T=1.6$ and decay factor $\mu=1$. For our method, we adopt the number of operations as 2, the number of samples as 10, and the learning rate ρ as 0.01. For the candidate operation, we chose ten categories of transformations. Each category contains ten specific operations with different parameters. We will discuss the detailed settings of our method and other baselines in the supplementary materials.

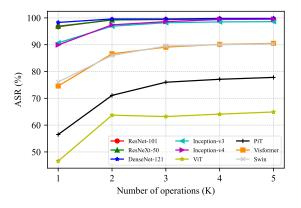


Figure 6. Attack success rates (ASR) (%) of adversarial examples generated by L2T with various number of operations K. We include the detail number in our supplementary material.

4.2. Evaluations on single models

Our proposed L2T exhibits better adversarial transferability to various input transformation based attacks. We take a single model as the surrogate model and evaluate the average attack success rate (ASR), *i.e.*, the average misclassification rates across ten models. We summarized our results in Figure 5. Each subfigure denotes the attacker generates the adversarial examples on the corresponding models and its x-axis denotes the attack algorithm used.

First, we observe that L2T consistently outperforms all other attackers, regardless of the surrogate model. Other baseline methods have various adversarial transferability

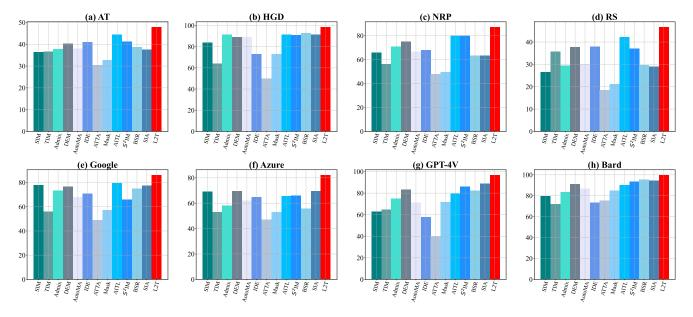


Figure 7. We integrate the ensemble-based attack with input transformation and evaluate the performance on defense methods and popular vision APIs. We include the detail number in our supplementary material.

according to the surrogate models. For example, the BSR performs to be the strongest baseline on ResNet-18. However, the BSR cannot remain efficient when the surrogate model is changed to Swin or PiT. In contrast, our proposed L2T is suitable for all the surrogate models being tested. These results also strengthen our argument that we should dynamically choose the transformation to fit the surrogate models. Specifically, in the worst case (subfig. c), our proposed L2T still outperforms the strongest baseline (S^2 IM) by 2.1%. Overall, L2T outperforms the other baseline by 22.9% on average ASR.

4.3. Evaluations on defense methods

L2T is also capable of adversarial robust mechanisms. We test the attack performance of L2T against several defense mechanisms, including AT, HGD, NRP, and RS. We choose the ensemble setting to attack these defense approaches. We use the ensemble of four models, ResNet-18, Inception-v4, Visformer, and Swin, as the surrogate model. We summarized our results in Figure 7 (a), (b), (c), and (d). Each subfigure denotes the model to be attacked and its x-axis denotes the attack algorithm used.

From Fig. 7, it is clear that L2T remains efficient. L2T consistently outperforms other methods against various defense methods. Notably, it achieves the attack success rate of 47.9%, 98.5%, 87.2%, and 46.7% on AT, HGD, NRP, and RS, respectively. Even on the certified defense RS, the strongest defense among the four, L2T achieves the attack success rate of 46.7%, which exceeds the best baseline (AITL) by 4.6%. This is also the biggest improvement L2T

made compared to other defenses. This indicates that the dynamic of iteration also exists in the adversarial robust mechanism, which can be used to dimish the its performance.

4.4. Evaluations on vision API

Our proposed L2T can also perform well in realistic scenarios. To imitate the real-world application, we test the performance of L2T on Vision API. We use the same setting in sec. 4.3 to craft adversarial examples. We choose Google Vision (Figure 7 (e)) and Azure AI (Figure 7 (f)) to evaluate attacks on vision-only API. We also choose ChatGPT-4V (Figure 7 (g)) and Gemini (Figure 7 (f)) to evaluate attacks on the foundation model API.

As shown in Fig. 7, L2T is generally the best attacker to the real-world API. All attacks perform better on foundation model API than vision-only API. For vision-only API, L2T outperforms the strongest baseline by 8.7% and 12.6%, respectively. For foundation model API, L2T achieves nearly 100% attack success rate on both GPT-4V and Gemini.

4.5. Ablation study

On the numbers of operation K. As shown in Fig. 6, we study the impact of K on adversarial transferability. We craft the adversarial example on ResNet-18 and evaluate them on the other nine models. There is a clear difference between one operation and two operations. The average attack success rate increases by 8.09%, from 80.89% to 88.98%. However, when the $K \geq 3$, the improvement becomes marginal. The average attack success rate only increases by 2.29% when K is increased from 2 to 5. Thus,

Table 1. Attack success rates (%) of adversarial examples by L2T and Rand (randomly choose transformation in each iteration).

ResNet-18	ResNet-101	ResNeXt-50	DenseNet-121	Inception-v3	Inception-v4	ViT	PiT	Visformer	swin
Rand	52.35	59.06	53.19	56.64	43.01	44.41	58.41	54.48	65.08
L2T (Ours)	90.00	91.90	91.00	92.80	78.80	82.40	90.10	93.50	96.20

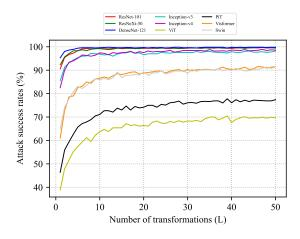


Figure 8. Attack success rates (ASR) (%) of adversarial examples generated by L2T with various number of transformations L. We include the detail number in our supplementary material.

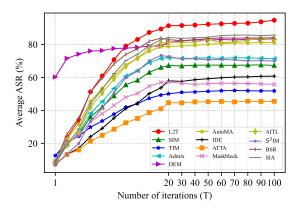


Figure 9. Average attack success rates (ASR) (%) of adversarial examples generated by L2T with various number of steps T. We include the detail number in our supplementary material.

K should be moderately settled as 2.

On the number of transformations L. We conducted experiments on the number of transformations L. We craft the adversarial example on ResNet-18 and evaluate them on the other nine models. We choose L from 1 to 50. From Fig. 8, we observe that the adversarial transferability improves steadily with the number of transformations. The increase is significant when the number of transformations grows from 1 to 20, which improves from an average attack success rate of 75.7% to an average attack success rate of

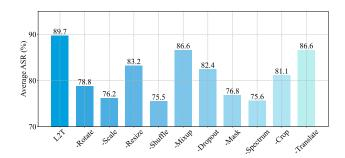


Figure 10. The average attack success rates (%) of adversarial examples crafted by L2T and L2T without a single transformation.

— indicates removing such transformation.

91.1%. However, transferability does not increase significantly after the number exceeds 20, where the average attack success rate only increases 1.5%. To keep the balance between computation efficiency and adversarial transferability, we suggest the number of samples set to 20.

On the number of iterations T. We discuss the number of iterations among different attack approaches. We craft the adversarial example on ResNet-18 and compare the average attack success rate of 10 models. As shown in Fig. 9, for all the attack methods, the attack success rate increased steadily for the first 10 iterations. L2T achieves the fastest speed of increase, which reaches 89.47% at iteration 10. After 10 iterations, most of the methods struggled to make improvements. For example, the Admix goes around 71%. The performance of S^2IM even decreases from 73% to 70%. Meanwhile, L2T still maintains a stable increase, from 89.47% to 94.77%.

Comparison with random sampling. We compare the learnable strategy with random sampling. As shown in Tab. 1, there is a clear gap of the attack success rate between random sampling and gradient-guided sampling. The minimum difference is 31.12% with setting Visformer as the surrogate model. For other surrogate models, the gap is even larger. This experiment indicates random sampling cannot effectively sample the best transformation trajectory, and the transformation in each iteration needs to be chosen carefully.

Operation candidates analysis. We conducted an ablation study for the operation candidates. We subtract each operation in the candidates and conduct L2T on the updated operation candidates. From Fig. 10, we observe that subtracting any operations will lead to a performance decrease. For example, by subtracting the scale operation, the performance decreases for 23.5%. Meanwhile, subtracting mixup and

translation only results in a 3.1% decrease.

5. Conclusion

In this paper, we study the dynamic property for input transformation. Utilizing this property, we propose L2T to optimize the input transformation in each iteration. By updating a sampling probability, our method provides an approximate solution to input transformation optimization. Our experiments further study the effectiveness of our methods. Our method performs consistently well among different targeted models. This paper provides a new perspective to understand the transferability of adversarial examples.

Acknowledgement. This work was supported by NSF under grant 2202124 and the Center of Excellence in Data Science, an Empire State Development-designated Center of Excellence. The content of the information does not necessarily reflect the position of the Government, and no official endorsement should be inferred.

References

- [1] Mihalj Bakator and Dragica Radosav. Deep learning and medical diagnosis: A review of literature. *Multimodal Technologies and Interaction*, 2(3):47, 2018. 1
- [2] Wieland Brendel, Jonas Rauber, and Matthias Bethge. Decision-Based Adversarial Attacks: Reliable Attacks Against Black-Box Machine Learning Models. In Proceedings of the International Conference on Learning Representations, 2018. 2
- [3] Raja Chatila, Virginia Dignum, Michael Fisher, Fosca Giannotti, Katharina Morik, Stuart Russell, and Karen Yeung. Trustworthy ai. *Reflections on Artificial Intelligence for Hu*manity, pages 13–39, 2021.
- [4] Pin-Yu Chen, Huan Zhang, Yash Sharma, Jinfeng Yi, and Cho-Jui Hsieh. Zoo: Zeroth order optimization based blackbox attacks to deep neural networks without training substitute models. In *Proceedings of the 10th ACM workshop on artificial intelligence and security*, pages 15–26, 2017. 2
- [5] Zhengsu Chen, Lingxi Xie, Jianwei Niu, Xuefeng Liu, Longhui Wei, and Qi Tian. Visformer: The vision-friendly transformer. In *Proceedings of the IEEE/CVF international* conference on computer vision, pages 589–598, 2021. 5
- [6] Jeremy Cohen, Elan Rosenfeld, and J. Zico Kolter. Certified Adversarial Robustness via Randomized Smoothing. In *Proceedings of the International Conference on Machine Learning*, pages 1310–1320, 2019. 3, 5
- [7] Yinpeng Dong, Fangzhou Liao, Tianyu Pang, Hang Su, Jun Zhu, Xiaolin Hu, and Jianguo Li. Boosting adversarial attacks with momentum. In *Proceedings of the IEEE conference on computer vision and pattern recognition*, pages 9185–9193, 2018. 1, 2, 6
- [8] Yinpeng Dong, Tianyu Pang, Hang Su, and Jun Zhu. Evading Defenses to Transferable Adversarial Examples by Translation-Invariant Attacks. In *Proceedings of the IEEE/CVF Conference on Computer Vision and Pattern Recognition*, pages 4312–4321, 2019. 1, 2, 6

- [9] Alexey Dosovitskiy, Lucas Beyer, Alexander Kolesnikov, Dirk Weissenborn, Xiaohua Zhai, Thomas Unterthiner, Mostafa Dehghani, Matthias Minderer, Georg Heigold, Sylvain Gelly, et al. An image is worth 16x16 words: Transformers for image recognition at scale. arXiv preprint arXiv:2010.11929, 2020. 5
- [10] Mingyuan Fan, Cen Chen, Ximeng Liu, and Wenzhong Guo. Maskblock: Transferable adversarial examples with bayes approach. arXiv preprint arXiv:2208.06538, 2022. 2, 6
- [11] Zhijin Ge, Fanhua Shang, Hongying Liu, Yuanyuan Liu, Liang Wan, Wei Feng, and Xiaosen Wang. Improving the Transferability of Adversarial Examples with Arbitrary Style Transfer. arXiv preprint arXiv:2308.10601, 2023. 2
- [12] Andreas Geiger, Philip Lenz, and Raquel Urtasun. Are we Ready for Autonomous Driving? The KITTI Vision Benchmark Suite. In Proceedings of the IEEE/CVF Conference on Computer Vision and Pattern Recognition, pages 3354–3361, 2012.
- [13] Ian J Goodfellow, Jonathon Shlens, and Christian Szegedy. Explaining and harnessing adversarial examples. arXiv preprint arXiv:1412.6572, 2014. 2
- [14] Sven Gowal, Krishnamurthy Dvijotham, Robert Stanforth, Rudy Bunel, Chongli Qin, Jonathan Uesato, Relja Arandjelovic, Timothy Arthur Mann, and Pushmeet Kohli. Scalable Verified Training for Provably Robust Image Classification. In Proceedings of the IEEE/CVF International Conference on Computer Vision, pages 4841–4850, 2019. 3
- [15] Kaiming He, Xiangyu Zhang, Shaoqing Ren, and Jian Sun. Deep Residual Learning for Image Recognition. In Proceedings of the IEEE/CVF Conference on Computer Vision and Pattern Recognition, pages 770–778, 2016. 5
- [16] Byeongho Heo, Sangdoo Yun, Dongyoon Han, Sanghyuk Chun, Junsuk Choe, and Seong Joon Oh. Rethinking spatial dimensions of vision transformers. In *Proceedings of the IEEE/CVF International Conference on Computer Vision*, pages 11936–11945, 2021. 5
- [17] Gao Huang, Zhuang Liu, Laurens van der Maaten, and Kilian Q. Weinberger. Densely Connected Convolutional Networks. In *Proceedings of the IEEE/CVF Conference on Computer Vision and Pattern Recognition*, pages 2261–2269, 2017.
- [18] Andrew Ilyas, Logan Engstrom, Anish Athalye, and Jessy Lin. Black-box Adversarial Attacks with Limited Queries and Information. In *Proceedings of the International Conference* on Machine Learning, pages 2142–2151, 2018. 2
- [19] Jinyang Jiang, Zeliang Zhang, Chenliang Xu, Zhaofei Yu, and Yijie Peng. One forward is enough for neural network training via likelihood ratio method. In *The Twelfth International Conference on Learning Representations*, 2023. 1
- [20] Alexey Kurakin, Ian J Goodfellow, and Samy Bengio. Adversarial examples in the physical world. In *Artificial intelligence safety and security*, pages 99–112. Chapman and Hall/CRC, 2018. 2
- [21] Huichen Li, Xiaojun Xu, Xiaolu Zhang, Shuang Yang, and Bo Li. QEBA: Query-Efficient Boundary-Based Blackbox Attack. In Proceedings of the IEEE/CVF Conference on Computer Vision and Pattern Recognition, pages 1218–1227, 2020. 2

- [22] Yandong Li, Lijun Li, Liqiang Wang, Tong Zhang, and Boqing Gong. NATTACK: Learning the Distributions of Adversarial Examples for an Improved Black-Box Attack on Deep Neural Networks. In *Proceedings of the International Conference on Machine Learning*, pages 3866–3876, 2019. 2
- [23] Yingwei Li, Song Bai, Yuyin Zhou, Cihang Xie, Zhishuai Zhang, and Alan L. Yuille. Learning Transferable Adversarial Examples via Ghost Networks. In *Proceedings of the AAAI Conference on Artificial Intelligence*, pages 11458–11465, 2020. 1
- [24] Fangzhou Liao, Ming Liang, Yinpeng Dong, Tianyu Pang, Xiaolin Hu, and Jun Zhu. Defense Against Adversarial Attacks Using High-Level Representation Guided Denoiser. In Proceedings of the IEEE/CVF Conference on Computer Vision and Pattern Recognition, pages 1778–1787, 2018. 3, 5
- [25] Timothy P. Lillicrap, Jonathan J. Hunt, Alexander Pritzel, Nicolas Heess, Tom Erez, Yuval Tassa, David Silver, and Daan Wierstra. Continuous Control with Deep Reinforcement Learning. In *Proceedings of the International Conference on Learning Representations*, 2016. 1
- [26] Jiadong Lin, Chuanbiao Song, Kun He, Liwei Wang, and John E Hopcroft. Nesterov accelerated gradient and scale invariance for adversarial attacks. *arXiv preprint arXiv:1908.06281*, 2019. 1, 2, 6
- [27] Aoming Liu, Zehao Huang, Zhiwu Huang, and Naiyan Wang. Direct differentiable augmentation search. In *Proceedings of the IEEE/CVF international conference on computer vision*, pages 12219–12228, 2021. 5
- [28] Pinxin Liu, Luchuan Song, Daoan Zhang, Hang Hua, Yunlong Tang, Huaijin Tu, Jiebo Luo, and Chenliang Xu. Emo-avatar: Efficient monocular video style avatar through texture rendering. arXiv preprint arXiv:2402.00827, 2024. 1
- [29] Xiao-Yang Liu, Rongyi Zhu, Daochen Zha, Jiechao Gao, Shan Zhong, and Meikang Qiu. Differentially private lowrank adaptation of large language model using federated learning. arXiv preprint arXiv:2312.17493, 2023. 1
- [30] Yanpei Liu, Xinyun Chen, Chang Liu, and Dawn Song. Delving into Transferable Adversarial Examples and Black-box Attacks. In *Proceedings of the International Conference on Learning Representations*, 2017. 1
- [31] Zihao Liu, Qi Liu, Tao Liu, Nuo Xu, Xue Lin, Yanzhi Wang, and Wujie Wen. Feature Distillation: DNN-Oriented JPEG Compression Against Adversarial Examples. In *Proceedings of the IEEE/CVF Conference on Computer Vision and Pattern Recognition*, pages 860–868, 2019. 3
- [32] Ze Liu, Yutong Lin, Yue Cao, Han Hu, Yixuan Wei, Zheng Zhang, Stephen Lin, and Baining Guo. Swin transformer: Hierarchical vision transformer using shifted windows. In *Proceedings of the IEEE/CVF international conference on computer vision*, pages 10012–10022, 2021. 5
- [33] Yuyang Long, Qilong Zhang, Boheng Zeng, Lianli Gao, Xian-glong Liu, Jian Zhang, and Jingkuan Song. Frequency domain model augmentation for adversarial attack. In *European Conference on Computer Vision*, pages 549–566. Springer, 2022. 2, 6
- [34] Aleksander Madry, Aleksandar Makelov, Ludwig Schmidt, Dimitris Tsipras, and Adrian Vladu. Towards Deep Learning

- Models Resistant to Adversarial Attacks. In *Proceedings of the International Conference on Learning Representations*, 2018. 2, 3
- [35] Muzammal Naseer, Salman H. Khan, Munawar Hayat, Fahad Shahbaz Khan, and Fatih Porikli. A Self-supervised Approach for Adversarial Robustness. In *Proceedings of the IEEE/CVF Conference on Computer Vision and Pattern Recognition*, pages 259–268, 2020. 3, 5
- [36] Aditi Raghunathan, Jacob Steinhardt, and Percy Liang. Certified Defenses against Adversarial Examples. In *Proceedings of the International Conference on Learning Representations*, 2018.
- [37] Jonathan G Richens, Ciarán M Lee, and Saurabh Johri. Improving the accuracy of medical diagnosis with causal machine learning. *Nature communications*, 11(1):3923, 2020.
- [38] Olga Russakovsky, Jia Deng, Hao Su, Jonathan Krause, Sanjeev Satheesh, Sean Ma, Zhiheng Huang, Andrej Karpathy, Aditya Khosla, Michael Bernstein, Alexander C. Berg, and Li Fei-Fei. ImageNet Large Scale Visual Recognition Challenge. *International Journal of Computer Vision (IJCV)*, 115 (3):211–252, 2015. 6, 13
- [39] Florian Schroff, Dmitry Kalenichenko, and James Philbin. FaceNet: A Unified Embedding for Face Recognition and Clustering. In Proceedings of the IEEE/CVF Conference on Computer Vision and Pattern Recognition, pages 815–823, 2015. 1
- [40] Dawn Song, Kevin Eykholt, Ivan Evtimov, Earlence Fernandes, Bo Li, Amir Rahmati, Florian Tramer, Atul Prakash, and Tadayoshi Kohno. Physical adversarial examples for object detectors. In 12th USENIX workshop on offensive technologies (WOOT 18), 2018. 3
- [41] Christian Szegedy, Sergey Ioffe, Vincent Vanhoucke, and Alexander A. Alemi. Inception-v4, Inception-ResNet and the Impact of Residual Connections on Learning. In *Proceedings* of the AAAI Conference on Artificial Intelligence, pages 4278– 4284, 2017. 5
- [42] Xiaoou Tang and Zhifeng Li. Video based face recognition using multiple classifiers. In *IEEE International Conference* on Automatic Face and Gesture Recognition. IEEE, 2004. 1
- [43] Florian Tramèr, Alexey Kurakin, Nicolas Papernot, Ian J. Goodfellow, Dan Boneh, and Patrick D. McDaniel. Ensemble Adversarial Training: Attacks and Defenses. In *Proceedings* of the International Conference on Learning Representations, 2018. 3, 5
- [44] Hao Wang, Yitong Wang, Zheng Zhou, Xing Ji, Dihong Gong, Jingchao Zhou, Zhifeng Li, and Wei Liu. CosFace: Large Margin Cosine Loss for Deep Face Recognition. In Proceedings of the IEEE/CVF Conference on Computer Vision and Pattern Recognition, pages 5265–5274, 2018. 1
- [45] Kunyu Wang, Xuanran He, Wenxuan Wang, and Xiaosen Wang. Boosting adversarial transferability by block shuffle and rotation. *arXiv preprint arXiv:2308.10299*, 2023. 6
- [46] Kunyu Wang, Xuanran He, Wenxuan Wang, and Xiaosen Wang. Boosting Adversarial Transferability by Block Shuffle and Rotation. arXiv preprint arXiv:2308.10299, 2023. 2
- [47] Xiaosen Wang and Kun He. Enhancing the transferability of adversarial attacks through variance tuning. In *Proceedings*

- of the IEEE/CVF Conference on Computer Vision and Pattern Recognition, pages 1924–1933, 2021. 1, 2
- [48] Xiaosen Wang, Kun He, Chuanbiao Song, Liwei Wang, and John E Hopcroft. AT-GAN: An adversarial generator model for non-constrained adversarial examples. *arXiv preprint arXiv:1904.07793*, 2019. 2
- [49] Xiaosen Wang, Xuanran He, Jingdong Wang, and Kun He. Admix: Enhancing the Transferability of Adversarial Attacks. In Proceedings of the IEEE/CVF International Conference on Computer Vision, pages 16138–16147, 2021. 1, 2, 6
- [50] Xiaosen Wang, Jiadong Lin, Han Hu, Jingdong Wang, and Kun He. Boosting Adversarial Transferability through Enhanced Momentum. In *Proceedings of the British Machine Vision Conference*, page 272, 2021. 1, 2
- [51] Xiaosen Wang, Chuanbiao Song, Liwei Wang, and Kun He. Multi-stage Optimization Based Adversarial Training. arXiv preprint arXiv:2106.15357, 2021. 3
- [52] Xiaosen Wang, Zeliang Zhang, Kangheng Tong, Dihong Gong, Kun He, Zhifeng Li, and Wei Liu. Triangle Attack: A Query-Efficient Decision-Based Adversarial Attack. In Proceedings of the European Conference on Computer Vision, pages 156–174, 2022. 2
- [53] Xiaosen Wang, Zeliang Zhang, and Jianping Zhang. Structure Invariant Transformation for better Adversarial Transferability. In *Proceedings of the IEEE/CVF International Conference* on Computer Vision, 2023. 2, 6
- [54] Xingxing Wei, Siyuan Liang, Ning Chen, and Xiaochun Cao. Transferable Adversarial Attacks for Image and Video Object Detection. In *Proceedings of the International Joint Confer*ence on Artificial Intelligence, pages 954–960, 2019. 2
- [55] Dongxian Wu, Yisen Wang, Shu-Tao Xia, James Bailey, and Xingjun Ma. Skip Connections Matter: On the Transferability of Adversarial Examples Generated with ResNets. In Proceedings of the International Conference on Learning Representations, 2020. 1
- [56] Han Wu and Wenjie Ruan. Adversarial Driving: Attacking End-to-End Autonomous Driving Systems. *arXiv preprint arXiv:2103.09151*, 2021. 1
- [57] Weibin Wu, Yuxin Su, Michael R Lyu, and Irwin King. Improving the transferability of adversarial samples with adversarial transformations. In *Proceedings of the IEEE/CVF conference on computer vision and pattern recognition*, pages 9024–9033, 2021. 2, 6
- [58] Chaowei Xiao, Bo Li, Jun-Yan Zhu, Warren He, Mingyan Liu, and Dawn Song. Generating Adversarial Examples with Adversarial Networks. In *Proceedings of the International Joint Conference on Artificial Intelligence*, pages 3905–3911, 2018. 2
- [59] Cihang Xie, Jianyu Wang, Zhishuai Zhang, Zhou Ren, and Alan L. Yuille. Mitigating Adversarial Effects Through Randomization. In *Proceedings of the International Conference* on Learning Representations, 2018. 3
- [60] Cihang Xie, Yuxin Wu, Laurens van der Maaten, Alan L. Yuille, and Kaiming He. Feature Denoising for Improving Adversarial Robustness. In *Proceedings of the IEEE/CVF Conference on Computer Vision and Pattern Recognition*, pages 501–509, 2019. 3

- [61] Cihang Xie, Zhishuai Zhang, Yuyin Zhou, Song Bai, Jianyu Wang, Zhou Ren, and Alan L Yuille. Improving transferability of adversarial examples with input diversity. In *Proceedings of the IEEE/CVF conference on computer vision and pattern recognition*, pages 2730–2739, 2019. 1, 2, 6
- [62] Pengfei Xie, Linyuan Wang, Ruoxi Qin, Kai Qiao, Shuhao Shi, Guoen Hu, and Bin Yan. Improving the transferability of adversarial examples with new iteration framework and input dropout. arXiv preprint arXiv:2106.01617, 2021. 6
- [63] Saining Xie, Ross B. Girshick, Piotr Dollár, Zhuowen Tu, and Kaiming He. Aggregated Residual Transformations for Deep Neural Networks. In *Proceedings of the IEEE/CVF Conference on Computer Vision and Pattern Recognition*, pages 5987–5995, 2017. 5
- [64] Yifeng Xiong, Jiadong Lin, Min Zhang, John E Hopcroft, and Kun He. Stochastic variance reduced ensemble adversarial attack for boosting the adversarial transferability. In *Proceedings of the IEEE/CVF Conference on Computer Vision and Pattern Recognition*, pages 14983–14992, 2022. 1
- [65] Weilin Xu, David Evans, and Yanjun Qi. Feature Squeezing: Detecting Adversarial Examples in Deep Neural Networks. In Proceedings of the Network and Distributed System Security Symposium, 2018. 3
- [66] Yichen Yang, Xiaosen Wang, and Kun He. Robust Textual Embedding against Word-level Adversarial Attacks. In Proceedings of the Conference on Uncertainty in Artificial Intelligence, page 2214–2224, 2022. 3
- [67] Haojie Yuan, Qi Chu, Feng Zhu, Rui Zhao, Bin Liu, and Neng-Hai Yu. Automa: towards automatic model augmentation for transferable adversarial attacks. *IEEE Transactions on Multimedia*, 2021. 2, 6
- [68] Zheng Yuan, Jie Zhang, and Shiguang Shan. Adaptive image transformations for transfer-based adversarial attack. In European Conference on Computer Vision, pages 1–17. Springer, 2022, 2, 4, 6
- [69] Yechao Zhang, Shengshan Hu, Leo Yu Zhang, Junyu Shi, Minghui Li, Xiaogeng Liu, Wei Wan, and Hai Jin. Towards understanding adversarial transferability from surrogate training. arXiv preprint arXiv:2307.07873, 2023. 1
- [70] Zeliang Zhang, Jinyang Jiang, Minjie Chen, Zhiyuan Wang, Yijie Peng, and Zhaofei Yu. A novel noise injection-based training scheme for better model robustness. arXiv preprint arXiv:2302.10802, 2023.
- [71] Zeliang Zhang, Mingqian Feng, Jinyang Jiang, Rongyi Zhu, Yijie Peng, and Chenliang Xu. Forward learning for gradientbased black-box saliency map generation. arXiv preprint arXiv:2403.15603, 2024.
- [72] Zeliang Zhang, Mingqian Feng, Zhiheng Li, and Chenliang Xu. Discover and mitigate multiple biased subgroups in image classifiers. *arXiv preprint arXiv:2403.12777*, 2024.
- [73] Zeliang Zhang, Wei Yao, Susan Liang, and Chenliang Xu. Random smooth-based certified defense against text adversarial attack. In *Findings of the Association for Computational Linguistics: EACL 2024*, pages 1251–1265, 2024.
- [74] Zeliang Zhang, Rongyi Zhu, Wei Yao, Xiaosen Wang, and Chenliang Xu. Bag of tricks to boost adversarial transferability. *arXiv* preprint arXiv:2401.08734, 2024. 1

[75] Junhua Zou, Zhisong Pan, Junyang Qiu, Xin Liu, Ting Rui, and Wei Li. Improving the transferability of adversarial examples with resized-diverse-inputs, diversity-ensemble and region fitting. In *European Conference on Computer Vision*, pages 563–579. Springer, 2020. 6

Appendix

A. Experiments Settings

A.1. Baseline methods

- TIM: TIM adopts a translation operation that shifts the benign example by i and i pixels along the two dimensions, respectively. TIM uses a kernel matrix in gradient calculation to replace the translation. In our experiments, we chose the Gaussian kernel as $\tilde{W}_{i,j} = \frac{1}{2\pi\sigma^2} \exp\left(-\frac{i^2+j^2}{2\sigma^2}\right)$ and $W_{i,j} = \frac{\tilde{W}_{i,j}}{\sum_{i,j} \tilde{W}_{i,j}}$.

 • SIM: The scale-invariant method (SIM) scales every pixel by a set of levels and uses these scaled images for gradient
- calculation. In our experiments, we choose the number of scale samples m=5 and the scale factor $\gamma_i=1/2^i$.
- Admix: Admix randomly mixes the benign examples with images from other categories and scales the mixed examples in different scales. We set the scale copies $m_1 = 5$ and scale factor $\gamma_i = 1/2^i$ and random sample images $m_2 = 3$ and mixup strength as 0.2.
- **DEM:** DEM provided an ensemble version of diversity invariant methods, which uses five transformed copies for gradient calculation. In our experiments, we set the diversity list to [340, 380, 420, 460, 500].
- Masked: Maskblock separates the images into several blocks and sequentially masks every block in the benign examples. Thus, the number of transformed copies is equal to the number of blocks. We set the number of blocks to 16 in our experiments.
- IDE: IDE conducts input dropout on a being example at different rates and gets multiple transformed examples to form an ensemble attack. In our experiments, we choose the dropout rate to be 0.0, 0.1, 0.2, 0.3, 0.4, and the weight factor as equal.
- S²IM: S²IM provides a frequency domain perspective of input transformation, which utilizes DCT and IDCT techniques in transformation. In our experiments, we set the tuning factor $\rho = 0.5$ and the standard deviation σ the same with perturbation scale ϵ and the number of spectrum transformations N=20.
- BSR: BSR splits the input image into several blocks and then randomly shuffles and rotates these blocks. In our experiments, we split the image into 2x2 blocks with the maximum rotation angle 24% and calculate the gradients on N=20 transformed images.
- SIA: SIA decomposed the images into several blocks and transformed each block with an input transformation choosing from seven transformation candidates 2 . We followed the suggested settings in the paper and chose splitting number s=3, number of transformed images for gradient calculation N=20.
- AutoMA: AutoMA targeted finding a strong model augmentation policy to boost adversarial transferability. Following the setting in the paper, we trained the augmentation policy search network on 1000 images from ImageNet [38] validation set, which does not overlap with the benign example set. We adopt the transformation number m=5 and set the ten operation types and their corresponding magnitude the same as the original paper.
- ATTA: ATTA uses a two-layer network to mimic the transformation function. The benign examples are first passed through this transformation network and then sent for calculating the adversarial perturbations. We use the data from ImageNet [38] training partition to train the transformation network. We trained different transformation networks according to the surrogate models. For the training hyperparameters, we follow the settings from the authors.
- AITL: AITL introduces selecting input transformations by different benign examples. AITL trains three networks to predict the input transformations for every image. We adopt the 20 image transformations in the same paper and use the pre-train model weights from the authors to initialize the above networks. We set the number of iterations during optimizing the image transformation feature to 1, the corresponding step size to 15, and the number of image transformation operations to 4.

A.2. Learning to Transform

We decomposed the existing methods and concluded their input transformation methods. We formulate the transformation candidates in 10 categories.

- (1) Rotate: Rotate refers to turning the image around a fixed point, usually its center, by a certain angle. The domain of angle is [0, 360]. We choose 10 angles from the domain, and the interval between the two angles is identical. Thus, we form 10 operations for the rotate category. The smallest rotation angle is 36°, and the biggest rotation angle is 360°.
- (2) Scale: the scale category comes from SIM. we form 10 operations in our experiments. Each operation differs in scale

²Vertical Shift, Horizontal Shift, Vertical Flip, Horizontal Flip, Rotate, Scale, Add noise, Resize, DCT, Dropout

- factor $\gamma = 1/2^i, i \in [1, 2, ..., 10]$.
- (3) **Resize**: Resize refers to removing the margin part of examples and resizing the main body of the benign examples. We chose 10 resize rates for our experiments, which are 0,0.1, 0.2, 0.3, 0.4, 0.5, 0.6, 0.7, 0.8, and 0.9 respectively.
- (4) Pad: the pad category comes from DIM. We choose to pad the bengin examples to different sizes where the size of the padded example will be [size × size]. We chose 10 different sizes, which are 246.5, 257.6, 268.8, 280.0, 291.2, 302.4, 313.6, 324.8, 336.0, and 347.2.
- (5) Mask: The mask category comes from Masked, which separates the examples into several blocks and randomly blocks one of the blocks. We control the number of blocks and choose 4,9,16,25,36,49,64,81,100,121 in specific.
- (6) **Translate**: the translated category comes from **TIM**. We shift the benign examples into 10 levels, which are 10pixel, 20pixel, 30pixel, 40pixel, 50pixel, 60pixel, 70pixel, 80pixel, 90pixel, 100pixel, along the x-axis and y-axis.
- (8) Shuffle: The shuffle category comes from BSR, which separates the examples into several blocks and randomly reorders these blocks. We control the number of blocks and choose 4,9,16,25,36,49,64,81,100,121 in specific.
- (9) **Spectrum**: the spectrum category comes from S^2 **IM**, which adds noise in the spectrum domain of benign examples determined by strength ρ . We set ten different ρ as 0.1, 0.2, 0.3, 0.4, 0.5, 0.6, 0.7, 0.8, 0.9, 1.0.
- (10) Mixup: the mixup category comes from Admix. We choose two mixup strengths, 0.2 and 0.4, and five mixup numbers as 1, 2, 3, 4, 5. Thus, we form 10 operations by combining the two settings.

B. Numerical Results

Comparison with advanced methods: We include detailed results of the comparison with different baselines in Tab. 2, Tab. 3, Tab. 4, Tab. 5, Tab. 7, Tab. 6, Tab. 8, Tab. 9, Tab. 10, Tab. 11. For each table, we choose one model from ten models as the surrogate model and use the adversarial examples to attack all these ten models.

We show the attack success rate on adversarial examples crafted on ten different models corresponding to Fig. 5. Tab. 2 is the detailed results for Fig. 5(a). Tab. 3 is the detailed results for Fig. 5(b). Tab. 6 is the detailed results for Fig. 5(c). Tab. 5 is the detailed results for Fig. 5(d). Tab. 7 is the detailed results for Fig. 5(e). Tab. 4 is the detailed results for Fig. 5(f). Tab. 8 is the detailed results for Fig. 5(g). Tab. 9 is the detailed results for Fig. 5(h). Tab. 11 is the detailed results for Fig. 5(j). Tab. 10 is the detailed results for Fig. 5(j). The effectiveness of each attack varies significantly across different models. The L2T attack shows remarkably high effectiveness across all models, which outperforms all the other methods on all ten models.

Evaluation on the defense methods and cloud APIs: We include the detailed results across different defense methods and vision API in Tab. 12 corresponding to Fig. 7. The L2T attack, highlighted in gray, shows exceptionally high success rates across almost all defense methods and APIs, particularly against Bard and GPT-4V.

Ablation study on the number of iterations: We include the detailed results on the different iterations in Tab. 13 corresponding to Fig. 9. For most attacks, success rates increase as the number of iterations increases. This indicates that more iterations generally lead to more effective adversarial examples. After a certain number of iterations (around 20-30 for many attacks), the increase in success rate slows down or plateaus. For example, the L2T attack's success rate increases significantly up to about 30 iterations and then grows more slowly.

Ablation study on the number of samples: We include the detailed results on the different iterations in Tab. 15 corresponding to Fig. 8. This suggests that using more samples to generate adversarial examples can lead to more effective attacks.

Ablation study on the number of operations: We include the detailed results on the different iterations in Tab. 14 corresponding to Fig. 6. As the number of operations increases, there is a general trend of increasing success rates across most models. However, the increase is not significant after the number of operations exceeds 2.

C. Examples on attacking the Multi-modal Large Language Models

To show the scalability of L2T, we also conducted experiments on multi-modal large language models (MLLMs). As shown in Fig. 13Fig. 11, both GPT-4V and Bard can classify the benign example correctly into the "bee-eater". We use L2T to generate the adversarial examples against ResNet-18. As shown in Fig. 14Fig. 12, the Bard classified the adversarial example as a crocodile, and GPT-4V classified it as a dragonfly. It shows the vulnerability of MLLMs, posing great challenges in developing robust MLLMs.

Table 2. Attack success rate (%) across ten models on the adversarial examples crafted on ResNet-18 by different attack

Attack	Res-18	Res-101	NeXt-50	Dense-121	Inc-v3	Inc-v4	ViT	PiT	Visformer	Swin	Average
I-FGSM	100.0	30.3	28.5	36.2	25.9	20.6	7.2	8.9	11.6	16.8	28.6
MI-FGSM	100.0	66.6	71.1	77.7	54.8	50.6	18.6	25.5	35.3	42.7	54.3
Admix	100.0	89.6	90.5	94.6	80.3	77.3	31.8	38.5	56.0	60.4	71.9
BSR	100.0	95.8	96.6	98.1	88.9	90.2	46.1	58.7	77.7	77.6	83.0
DEM	100.0	95.5	95.8	98.1	92.2	90.4	46.9	45.0	67.7	64.3	79.6
DIM	100.0	84.6	87.8	93.6	77.6	73.3	31.1	37.7	53.1	56.8	69.6
SIA	100.0	96.5	97.1	98.6	90.0	89.2	44.4	56.8	74.3	76.0	82.3
IDE	99.9	66.0	68.4	75.5	56.3	51.3	18.8	23.4	34.2	40.9	53.5
Masked	100.0	71.6	76.2	80.5	58.7	54.7	20.1	26.1	37.4	44.4	57.0
SIM	100.0	83.0	85.9	90.7	74.0	69.3	26.2	35.2	48.4	52.4	66.5
S^2IM	100.0	90.4	92.6	94.1	83.8	80.4	32.9	41.6	56.2	62.4	73.4
TIM	100.0	58.7	67.4	72.4	52.1	48.6	18.3	17.4	26.8	34.6	49.6
ATTA	88.0	47.9	50.1	58.3	42.7	35.4	14.0	17.7	24.6	30.7	40.9
AutoMA	100	93.2	95.1	97.4	86.4	87.0	41	50.7	67.7	67.8	78.6
AITL	99.6	93.3	95.2	96.8	91.8	91.2	47.5	51.8	68.9	71.2	80.7
L2T (Ours)	100.0	99.3	99.2	99.6	96.9	97.4	63.7	71.1	86.6	86.0	90.0

Table 3. Attack success rate (%) across ten models on the adversarial examples crafted on ResNet-101 by different attack

Attack	Res-18	Res-101	NeXt-50	Dense-121	Inc-v3	Inc-v4	ViT	PiT	Visformer	Swin	Average
I-FGSM	36.6	100.0	35.4	33.2	25.8	20.6	8.0	10.3	13.0	16.3	29.9
MI-FGSM	72.6	100.0	73.8	71.7	54.1	49.6	22.7	27.2	34.5	38.3	54.4
Admix	94.6	100.0	94.0	94.6	82.9	78.0	38.2	46.9	57.9	60.3	74.7
BSR	97.4	100.0	97.9	97.8	89.2	90.9	56.4	67.4	80.6	81.1	85.9
DEM	97.6	100.0	96.8	97.5	91.7	89.5	52.2	51.9	66.8	68.4	81.2
DIM	86.0	99.9	89.9	89.3	75.1	74.5	38.5	45.6	56.8	57.3	71.3
SIA	98.1	100.0	97.9	98.0	87.8	89.4	48.9	58.9	75.0	74.3	82.8
IDE	78.5	96.4	72.8	73.6	59.9	56.6	23.8	25.6	34.7	43.0	56.5
Masked	80.9	100.0	80.9	80.2	58.8	54.5	25.0	30.4	40.2	43.2	59.4
SIM	86.8	100.0	88.0	89.2	74.9	68.7	33.1	39.1	50.1	51.7	68.2
$\mathrm{S}^2\mathrm{IM}$	95.9	100.0	94.8	94.7	88.3	84.3	45.7	51.7	62.3	67.1	78.5
TIM	69.3	100.0	72.8	67.2	50.9	47.8	23.2	23.2	30.7	36.8	52.2
ATTA	51.7	73.1	50.7	49.6	41.2	35.8	15.9	19.8	25.4	27.8	39.9
AutoMA	95.5	99.7	95.4	95.2	85.6	86.1	50.5	59.8	70.3	70.9	80.9
AITL	96.6	99.1	96.5	97.8	92.0	92.5	57.1	64.9	76.0	76.3	84.9
L2T (Ours)	99.3	100.0	99.2	99.5	97.1	96.8	72.3	77.9	88.9	88.1	91.9

Table 4. Attack success rate (%) across ten models on the adversarial examples crafted on DenseNet-121 by different attack

Attack	Res-18	Res-101	NeXt-50	Dense-121	Inc-v3	Inc-v4	ViT	PiT	Visformer	Swin	Average
I-FGSM	44.5	34.0	36.6	100.0	28.6	23.9	8.1	11.3	14.7	20.8	32.2
MI-FGSM	78.6	68.9	74.8	100.0	56.6	53.6	24.5	31.1	44.0	45.6	57.8
Admix	94.3	91.1	93.4	100.0	82.5	81.1	40.8	50.7	68.3	65.8	76.8
BSR	97.4	85.7	97.3	100.0	89.7	91.5	52.2	68.3	84.7	80.0	84.7
DEM	97.8	94.5	97.1	100.0	92.2	91.5	53.8	56.0	74.4	70.8	82.8
DIM	88.4	84.1	89.7	100.0	76.4	75.5	36.5	44.0	62.0	59.5	71.6
SIA	98.4	96.4	97.5	100.0	89.1	92.8	49.7	64.1	83.4	78.1	85.0
IDE	87.8	77.3	80.6	99.4	70.6	68.5	26.3	35.0	49.5	51.8	64.7
Masked	82.8	74.0	81.2	100.0	60.6	60.8	25.7	35.7	49.3	51.3	62.1
SIM	89.7	84.2	88.3	100.0	75.3	74.2	32.6	42.8	59.2	57.3	70.4
S^2IM	97.2	94.9	96.9	100.0	90.7	90.2	50.7	61.6	78.5	76.9	83.8
TIM	74.7	62.4	70.9	100.0	52.2	51.6	20.1	21.7	33.9	38.9	52.6
ATTA	54.8	45.6	49.7	79.4	42.2	36.8	15.3	20.6	28.3	32.3	40.5
AutoMA	95.3	93.8	95.2	99.9	85.4	86.9	46.5	59.6	73.0	71.3	80.7
AITL	97.1	94.3	96.0	99.5	91.3	92.6	53.7	61.5	76.0	74.6	83.7
L2T (Ours)	99.5	98.9	99.3	100.0	97.4	98.3	71.3	79.7	92.9	90.2	92.8

Table 5. Attack success rate (%) across ten models on the adversarial examples crafted on ResNeXt-50 by different attack

Attack	Res-18	Res-101	NeXt-50	Dense-121	Inc-v3	Inc-v4	ViT	PiT	Visformer	Swin	Average
I-FGSM	32.4	29.4	99.4	31.8	25.0	18.5	7.3	9.8	13.1	15.8	28.2
MI-FGSM	64.7	62.9	99.9	69.2	49.3	45.7	19.1	27.0	35.6	38.8	51.2
Admix	88.7	87.4	100.0	94.3	78.0	73.7	33.6	44.0	58.5	57.3	71.5
BSR	95.8	95.7	100.0	97.5	83.3	86.9	47.9	66.8	79.5	74.5	82.8
DEM	96.6	94.8	100.0	97.9	89.5	90.5	49.5	55.1	70.9	67.5	81.2
DIM	81.7	80.7	99.8	85.1	67.7	69.0	33.7	42.4	53.1	54.2	66.7
SIA	97.0	95.1	100.0	97.2	83.5	85.8	44.6	60.6	76.9	73.7	81.4
IDE	76.2	66.1	96.3	71.0	54.8	55.0	20.7	26.8	36.1	42.6	54.6
Masked	74.8	70.6	100.0	76.1	52.5	50.8	22.3	31.2	41.2	43.3	56.3
SIM	79.3	76.9	100.0	86.3	66.2	62.2	25.9	36.6	48.0	47.5	62.9
S^2IM	95.5	94.3	99.9	96.6	86.2	85.3	45.5	56.3	67.3	71.4	79.8
TIM	65.6	58.6	99.8	64.3	45.5	44.2	18.4	20.9	30.1	37.7	48.5
ATTA	43.1	39.8	66.9	42.9	34.3	29.9	14.0	17.5	22.9	25.1	33.6
AutoMA	89.6	91.0	99.7	93.4	78.4	80.8	42.3	57.7	67.7	66.9	76.8
AITL	94.0	92.4	98.9	96.6	88.7	88.9	47.5	59.8	72.5	70.1	80.9
L2T (Ours)	99.4	99.2	100.0	99.3	95.6	97.2	67.2	78.2	88.1	85.8	91.0

Table 6. Attack success rate (%) across ten models on the adversarial examples crafted on Inception-v3 by different attack

Attack	Res-18	Res-101	NeXt-50	Dense-121	Inc-v3	Inc-v4	ViT	PiT	Visformer	Swin	Average
I-FGSM	19.7	13.7	14.6	16.8	98.5	21.9	6.7	7.7	8.8	13.4	22.2
MI-FGSM	48.0	37.5	38.5	42.9	98.7	49.3	16.4	20.7	23.8	29.0	40.5
Admix	66.7	57.6	58.5	67.2	99.8	76.5	23.5	28.8	34.4	41.1	55.4
BSR	88.4	81.9	84.3	88.2	99.8	91.7	39.3	48.4	60.8	64.0	74.7
DEM	77.5	68.7	71.4	75.3	99.5	85.0	34.8	34.1	43.7	50.5	64.0
DIM	59.4	48.2	51.7	57.4	99.0	66.4	21.5	24.3	31.2	37.9	49.7
SIA	82.9	73.0	76.0	81.6	99.3	88.2	31.9	41.4	51.7	55.6	68.2
IDE	56.4	41.9	44.9	46.5	95.4	56.7	15.6	19.1	23.0	29.3	42.9
Masked	55.7	45.8	45.1	50.4	100.0	58.3	17.5	22.7	27.3	32.8	45.6
SIM	60.2	47.7	46.8	54.1	99.8	64.2	19.6	23.7	26.4	33.1	47.6
S^2IM	71.5	64.5	66.1	70.7	99.6	82.7	27.6	36.4	42.1	50.2	61.1
TIM	44.6	31.7	37.6	38.9	98.2	42.3	13.5	13.3	16.2	23.0	35.9
ATTA	31.0	21.0	22.1	23.8	50.9	28	10.4	11.6	13.3	19.2	23.1
AutoMA	65.6	58.0	62.2	65.6	98.5	76.1	27.1	32.6	38.8	44.2	56.7
AITL	77.1	69.9	72.2	79.6	98.9	85.8	34.3	38.9	46.6	53.4	65.7
L2T (Ours)	89.9	86.5	88.1	91.9	99.6	94.8	48.7	54.1	65.4	69.3	78.8

Table 7. Attack success rate (%) across ten models on the adversarial examples crafted on Inception-v4 by different attack

Attack	Res-18	Res-101	NeXt-50	Dense-121	Inc-v3	Inc-v4	ViT	PiT	Visformer	Swin	Average
I-FGSM	22.4	15.0	17.3	18.4	30.5	95.7	6.3	8.6	11.4	13.9	23.9
MI-FGSM	50.1	41.3	43.7	47.6	58.2	97.1	17.4	21.4	28.4	31.5	43.7
Admix	74.9	69.0	71.7	78.6	88.2	99.7	33.3	39.4	50.6	52.8	65.8
BSR	87.3	79.1	85.6	89.3	89.3	99.9	38.5	52.4	66.6	65.2	75.3
DEM	79.0	71.0	76.2	79.4	87.9	99.2	35.6	37.4	52.3	52.8	67.1
DIM	63.0	55.4	60.4	63.8	73.2	96.8	24.7	31.5	39.6	40.8	54.9
SIA	83.0	73.3	78.5	85.5	87.6	99.7	34.1	44.6	59.0	59.8	70.5
IDE	56.8	45.8	48.5	54.9	64.2	92.5	17.4	23.3	28.0	33.6	46.5
Masked	56.0	47.7	49.3	57.3	65.2	99.7	19.9	26.1	33.9	36.5	49.2
SIM	66.3	60.2	64.4	71.1	80.8	99.5	28.9	35.0	44.0	44.6	59.5
S^2IM	76.5	69.9	72.9	77.8	85.4	99.4	33.6	42.4	50.6	54.7	66.3
TIM	46.6	35.8	41.6	44.1	50.8	96.2	13.3	14.8	19.0	24.5	38.7
ATTA	32.6	24.1	25.6	28.4	36.2	46.2	11.3	13.3	17.0	20.0	25.5
AutoMA	71.8	63.8	69.4	75.1	84.1	97.9	32	39.5	50.3	49.8	63.4
AITL	81.1	75.3	79.4	86.1	90.8	99.3	41	47.3	59.5	59.2	71.9
L2T (Ours)	91.5	88.8	91.1	94.5	95.4	99.9	51.7	61.9	75.1	74.0	82.4

Table 8. Attack success rate (%) across ten models on the adversarial examples crafted on ViT by different attacks

Attack	Res-18	Res-101	NeXt-50	Dense-121	Inc-v3	Inc-v4	ViT	PiT	Visformer	Swin	Average
I-FGSM	26.3	19.8	21.7	23.6	23.4	20.6	99.7	20.0	20.6	33.1	30.9
MI-FGSM	52.9	44.7	48.3	51.3	45.6	42.2	99.7	44.6	45.7	60.6	53.6
Admix	64.9	59.8	61.2	64.1	62.1	57.3	99.2	60.6	62.2	74.4	66.6
BSR	83.6	83.8	86.2	87.8	79.9	81.8	99.7	90.3	90.4	89.6	87.3
DEM	76.6	78.5	80.8	81.8	79.6	79.0	99.9	82.1	81.7	81.0	82.1
DIM	63.2	60.7	62.5	65.3	61.1	59.8	98.7	66.5	64.1	71.4	67.3
SIA	82.0	79.9	82.0	83.4	75.2	78.1	99.7	85.4	85.8	88.4	84.0
IDE	67.1	60.8	64.2	66.3	62.5	59.7	99.3	56.8	58.8	72.6	66.8
Masked	55.6	47.5	50.9	54.8	49.3	44.5	99.8	49.2	49.7	65.6	56.7
SIM	60.8	53.0	55.6	60.8	55.1	51.7	99.3	53.7	56.4	68.4	61.5
S^2IM	67.8	63.2	65.6	69.4	68.3	65.5	99.9	66.7	67.3	78.3	71.2
TIM	49.1	42.3	46.3	47.1	40.3	37.6	98.9	34.5	37.7	46.5	48.0
ATTA	41.9	33.6	36.1	39.3	39.3	32.9	79.8	32.7	32.6	42.0	41.0
AutoMA	72.1	71.0	73.0	75.8	70.9	71.4	97.9	77.9	77.6	78.6	76.6
AITL	76.8	74.4	77.7	78.6	77.7	75.8	94.9	79.5	78.9	79.6	79.4
L2T (Ours)	89.7	87.3	88.7	89.6	87.4	86.8	98.2	90.6	90.8	92.3	90.1

Table 9. Attack success rate (%) across ten models on the adversarial examples crafted on PiT by different attacks

Attack	Res-18	Res-101	NeXt-50	Dense-121	Inc-v3	Inc-v4	ViT	PiT	Visformer	Swin	Average
I-FGSM	22.1	15.9	18.4	19.9	23.3	17.7	11.3	85.1	21.6	24.8	26.0
MI-FGSM	52.3	41.8	48.3	51.8	46.4	43.0	30.9	97.6	53.1	55.9	52.1
Admix	63.0	55.1	61.8	63.5	57.3	56.8	46.7	97.5	67.5	70.4	64.0
BSR	80.9	77.6	84.0	85.0	74.7	76.8	70.9	99.2	89.5	90.0	82.9
DEM	79.4	74.7	78.5	80.5	78.3	76.9	68.7	99.9	84.9	83.0	80.5
DIM	63.3	58.7	64.6	64.8	61.5	62.4	50.9	94.3	70.1	71.7	66.2
SIA	81.3	77.2	85.6	84.9	75.8	77.3	69.7	99.0	90.6	91.6	83.3
IDE	68.8	61.5	64.0	68.4	66.1	64.0	53.1	94.2	70.2	71.2	68.2
Masked	59.1	51.7	57.2	59.0	53.5	49.1	39.1	99.3	61.8	63.9	59.4
SIM	62.0	54.2	59.9	61.6	55.7	53.6	43.6	99.2	65.1	68.5	62.3
S^2IM	71.6	68.9	70.9	73.8	71.7	69.9	61.2	96.4	76.1	78.3	73.9
TIM	48.7	37.9	47.7	47.3	40.7	37.7	27.9	93.8	42.2	48.0	47.2
ATTA	44.4	32.1	38.1	40.3	39.7	35.4	23.7	71.6	37.6	40.2	40.3
AutoMA	71.1	67.9	74.8	76.2	69.8	67.5	62.8	96.6	80.4	81.2	74.8
AITL	79.6	79.0	82.5	83.5	81.2	80.1	74.6	93.5	86.7	86.4	82.7
L2T (Ours)	93.2	90.1	93.0	94.3	90.7	90.7	89.8	99.5	96.9	97.1	93.5

Table~10.~Attack~success~rate~(%)~across~ten~models~on~the~adversarial~examples~crafted~on~Visformer~by~different~attacks

Attack	Res-18	Res-101	NeXt-50	Dense-121	Inc-v3	Inc-v4	ViT	PiT	Visformer	Swin	Average
I-FGSM	25.4	20.9	24.4	26.6	25.4	21.4	12.0	22.4	93.3	32.6	30.2
MI-FGSM	59.8	50.1	55.3	60.2	50.2	50.8	34.5	54.6	98.3	64.3	57.8
Admix	77.1	70.0	77.4	80.0	69.4	71.0	55.4	77.3	97.8	83.7	75.9
BSR	86.0	82.9	88.8	90.5	79.5	83.7	65.7	90.4	99.5	91.7	85.9
DEM	84.3	81.4	86.6	87.8	83.5	85.1	65.8	83.0	99.9	85.0	84.3
DIM	71.9	68.5	74.9	79.1	69.2	70.5	52.2	75.1	96.8	79.5	73.8
SIA	86.6	84.5	89.9	91.7	80.2	84.2	69.7	90.9	98.9	92.8	86.9
IDE	77.9	71.6	75.8	79.6	73.5	73.8	57.4	73.7	97.0	81.2	76.2
Masked	63.5	54.3	61.4	64.6	54.7	54.6	37.1	60.0	99.2	68.5	61.8
SIM	71.1	65.7	71.2	75.3	64.5	66.5	49.5	71.6	97.8	79.6	71.3
S^2IM	82.1	78.3	81.6	86.1	81.6	82.2	66.4	81.7	97.2	87.3	82.5
TIM	57.4	47.7	56.9	58.9	46.6	47.5	33.9	48.1	97.6	60.0	55.5
ATTA	50.0	39.5	45.7	49.5	41.5	41.8	26.8	42.8	85.9	51.8	47.5
AutoMA	79.3	78.0	85.4	86.7	77.3	80.9	66.8	85.4	98.2	87.8	82.6
AITL	87.2	85.0	88.4	89.3	84.1	87.0	76.6	88.7	96.5	90.5	87.3
L2T (Ours)	96.8	95.6	97.1	97.9	94.4	96.5	89.9	96.6	100.0	97.5	96.2

Table 11. Attack success rate (%) across ten models on the adversarial examples crafted on Swin by different attacks

Attack	Res-18	Res-101	NeXt-50	Dense-121	Inc-v3	Inc-v4	ViT	PiT	Visformer	Swin	Average
I-FGSM	14.3	10.8	9.9	13.2	17.5	11.6	5.9	8.1	10.8	72.3	17.4
MI-FGSM	44.9	32.6	36.6	39.9	37.1	31.7	22.5	32.0	40.1	98.8	41.6
Admix	56.0	41.6	47.2	51.7	45.0	41.6	31.4	43.8	53.7	99.2	51.1
BSR	86.9	79.1	86.3	87.3	76.4	78.6	65.6	88.8	92.0	99.3	84.0
DEM	79.4	75.6	78.3	80.0	76.5	77.2	61.5	79.1	81.4	100.0	78.9
DIM	70.9	64.8	70.4	72.0	66.8	67.3	52.3	73.4	76.4	98.0	71.2
SIA	82.7	74.5	79.3	84.2	70.5	72.1	59.3	82.5	88.7	99.1	79.3
IDE	67.3	54.8	59.1	63.9	61.4	56.8	43.8	54.2	61.9	98.4	62.2
Masked	46.5	33.4	39.7	43.8	39.7	33.2	26.7	35.0	44.8	99.5	44.2
SIM	53.0	38.3	44.6	48.2	42.2	40.4	29.9	39.9	49.5	99.2	48.5
S^2IM	83.4	75.6	80.1	83.9	77.9	79.2	67.8	80.8	85.7	99.1	81.4
TIM	58.7	46.9	58.0	58.9	48.1	46.2	33.5	45.0	51.7	99.0	54.6
ATTA	38.3	28.1	32.1	34.6	34.6	28.2	20.3	28.2	34.9	92.0	37.1
AutoMA	81.9	78.2	83.3	84.5	76.0	78.0	65.7	86.9	89.0	98.7	82.2
AITL	87.8	84.0	89.8	90.9	86.9	88.5	72.0	89.4	90.5	97.1	87.7
L2T (Ours)	94.4	91.9	94.2	95.9	90.7	93.1	85.9	94.5	96.3	99.6	93.6

Table 12. Attack success rate(%) on adversarial examples on ensemble attack across four defense methods and four vision API.

Attack	AT	HGD	NRP	RS	Google	Azure	GPT-4V	Bard
SIM	36.3	83.8	65.7	26.4	77.5	69.8	62.4	79.7
TIM	36.6	63.8	56.0	35.7	55.3	52.6	64.1	71.4
Admix	37.8	91.1	70.8	29.4	73.6	57.1	76.0	83.2
DEM	40.3	88.9	74.9	37.8	76.4	69.3	83.3	91.3
AutoMA	37.9	89.1	66.5	30.0	67.4	61.9	71.4	86.2
IDE	40.9	73.1	68.0	38.0	71.0	64.8	57.1	73.1
ATTA	30.3	49.9	47.8	18.4	49.0	47.9	39.4	75.9
Masked	32.6	72.9	49.6	21.1	57.3	52.7	72.0	84.3
AITL	44.3	91.1	79.9	42.1	79.4	65.2	79.6	90.2
S^2IM	41.1	90.6	80.1	37.0	67.0	65.1	86.2	93.6
BSR	38.7	92.6	63.4	29.7	74.4	55.8	82.5	95.1
SIA	37.6	91.5	63.1	28.9	77.5	69.1	89.6	94.2
L2T (Ours)	47.9	98.5	87.2	46.7	86.5	82.7	96.7	99.9

Table 13. Attack success rate(%) on adversarial examples crafts on ResNet-18 by different iterations.

Iteration	SIM	TIM	Admix	DEM	AutoMA	IDE	ATTA	Masked	AITL	S^2IM	BSR	SIA	L2T(Ours)
1	9.1	12.5	7.9	60.3	8.5	7.3	7.7	9.3	7.7	6.6	8.5	7.4	8.4
2	19.7	20.2	19.2	71.6	22.9	13.1	13.2	20.8	18.7	13.6	25.5	19.3	23.5
3	25.2	24.4	26.2	74.2	31.5	17.1	16.0	24.8	26.9	19.9	35.4	28.7	34.1
4	35.9	29.8	38.1	76.0	45.5	24.0	21.3	33.0	41.8	33.2	51.1	44.0	51.3
5	42.0	33.5	45.4	76.3	53.4	29.1	24.8	37.9	50.6	41.4	59.7	52.9	60.9
6	48.8	37.7	53.3	77.6	61.0	35.3	28.6	43.0	59.0	50.8	68.1	62.4	70.8
7	55.5	41.9	60.4	77.7	67.7	41.0	32.5	48.0	66.8	59.7	74.5	70.2	79.1
8	58.3	44.1	64.2	78.3	71.7	44.4	35.3	50.3	71.8	63.8	77.3	74.1	83.1
9	63.1	47.3	68.9	79.0	75.9	50.2	38.7	54.7	77.8	70.1	81.9	79.4	87.3
10	66.1	49.3	71.5	79.0	78.6	53.7	40.9	57.0	81.0	73.4	83.9	82.9	89.4
20	67.2	50.1	72.0	81.3	78.8	57.9	44.7	57.2	81.3	72.6	83.0	84.3	91.4
30	67.0	50.9	71.6	82.2	79.1	57.6	44.6	56.4	81.5	71.2	82.2	83.7	91.5
40	67.4	51.2	71.6	82.8	79.4	58.6	45.1	55.8	81.4	71.4	83.0	84.1	91.8
50	67.5	51.6	71.9	82.7	80.1	59.2	45.3	56.2	83.2	70.7	83.5	84.4	92.3
60	67.4	51.9	71.6	83.0	80.5	59.8	45.4	56.5	81.1	71.0	84.0	85.5	92.6
70	67.3	52.1	71.9	82.8	81.0	60.2	45.1	56.3	81.6	70.6	83.8	85.7	92.8
80	67.5	51.9	71.9	83.2	80.9	60.3	45.5	56.3	82.8	70.1	84.0	85.7	93.0
90	67.6	51.8	71.6	83.1	81.3	60.7	45.4	56.1	83.7	70.2	83.9	85.4	93.8
100	67.3	51.8	71.3	83.3	81.1	60.8	45.5	55.8	82.9	70.0	84.1	85.7	94.7

Table~14.~Attack~success~rate~(%)~across~ten~models~on~adversarial~examples~crafted~on~ResNet-18~by~different~operation~number~adversarial~examples~crafted~on~ResNet-18~by~different~operation~number~adversarial~examples~crafted~on~ResNet-18~by~different~operation~number~adversarial~examples~crafted~on~ResNet-18~by~different~operation~number~adversarial~examples~crafted~on~ResNet-18~by~different~operation~number~adversarial~examples~crafted~on~ResNet-18~by~different~operation~number~adversarial~examples~crafted~on~ResNet-18~by~different~operation~number~adversarial~examples~crafted~on~ResNet-18~by~different~operation~number~adversarial~examples~crafted~on~ResNet-18~by~different~operation~number~adversarial~examples~crafted~on~ResNet-18~by~different~operation~operat

Operation Number	Res-18	Res-101	NeXT-50	Denset-121	Inc-v3	Inc-v4	ViT	PiT	Visformer	Swin	Average
1	100.0	96.7	96.9	98.3	90.7	89.9	46.6	56.5	74.6	76.1	82.6
2	100.0	99.3	99.2	99.6	96.9	97.4	63.7	71.1	86.6	86.0	90.0
3	100.0	99.4	99.5	99.6	98.2	98.6	63.2	76.0	89.1	89.5	91.2
4	100.0	99.6	99.6	99.8	98.5	99.4	64.1	77.1	90.1	90.0	91.8
5	100.0	99.6	99.7	99.8	98.6	99.5	64.9	77.8	90.5	90.3	92.0

Table 15. Attack success rate (%) across ten models on adversarial examples generated on Res-18 by different number of samples.

Sample Number	Res-18	Res-101	NeXt-50	Dense-121	Inc-v3	Inc-v4	ViT	PiT	Visformer	Swin	Average
1	100.0	90.6	92.3	95.3	85.5	82.5	38.9	46.4	61.0	64.9	75.7
2	100.0	95.4	95.7	98.0	91.3	90.0	47.9	55.9	72.7	74.1	82.1
3	100.0	96.7	97.1	98.6	93.1	93.4	51.6	59.4	78.6	77.7	84.6
4	100.0	97.3	98.3	98.9	94.4	94.0	55.3	62.7	79.0	80.7	86.1
5	100.0	98.3	98.3	99.4	95.4	95.1	57.4	65.7	82.6	83.1	87.5
6	100.0	99.1	98.7	99.6	96.0	96.5	59.3	67.2	83.1	82.2	88.2
7	100.0	99.3	98.4	99.6	96.1	96.3	61.2	67.9	85.0	83.5	88.7
8	100.0	99.1	98.9	99.6	97.2	96.0	59.5	68.9	84.4	85.1	88.9
9	100.0	99.2	99.2	99.5	97.0	96.4	62.3	70.5	86.3	86.3	89.7
10	100.0	99.3	99.2	99.6	96.9	97.4	63.7	71.1	86.6	86.0	90.0
11	100.0	99.2	99.0	99.7	96.5	97.2	64.7	72.7	87.1	86.5	90.3
12	100.0	99.1	98.8	99.8	96.7	96.6	63.8	72.7	86.6	86.0	90.0
13	100.0	99.3	99.0	99.7	96.0	97.5	65.4	72.1	87.6	86.7	90.3
14	100.0	99.4	99.4	99.6	96.9	97.2	65.4	73.8	88.5	89.2	90.9
15	100.0	99.2	99.5	99.6	97.3	97.5	65.4	73.0	88.1	86.8	90.6
16	100.0	99.3	99.4	99.7	97.4	97.6	67.2	74.7	88.6	87.8	91.2
17	100.0	99.4	99.3	99.7	97.9	98.1	66.4	73.0	89.1	87.9	91.1
18	100.0	99.2	99.3	99.5	97.2	97.3	66.7	74.5	89.3	88.1	91.0
19	100.0	99.3	99.2	99.6	97.4	97.9	66.1	73.9	88.4	87.9	91.1
20	100.0	99.3	99.6	99.7	96.6	97.5	66.4	74.2	88.8	89.3	91.1
21	100.0	99.4	99.4	99.5	97.0	98.2	66.1	75.0	89.0	87.8	91.1
22	100.0	99.3	99.6	99.7	97.0	97.8	67.8	75.0	89.3	88.8	91.4
23	100.0	99.4	99.3	99.6	97.0	98.0	68.3	74.2	89.6	88.9	91.4
24	100.0	99.5	99.4	99.7	97.6	97.9	67.4	75.4	89.6	89.7	91.6
25	100.0	99.3	99.5	99.5	97.4	98.1	67.3	75.1	88.8	88.4	91.3
26	100.0	99.3	99.4	99.6	97.3	98.5	68.1	76.1	89.6	88.9	91.7
27	100.0	99.4	99.4	99.8	97.6	97.7	67.7	76.3	90.0	89.7	91.8
28	100.0	99.3	99.2	99.8	97.6	98.0	68.4	76.8	90.3	89.6	91.9
29	100.0	99.3	99.4	99.6	97.5	98.4	67.8	75.5	89.5	89.8	91.7
30	100.0	99.4	99.6	99.6	97.6	98.4	68.3	76.1	90.3	88.7	91.8
31	100.0	99.5	99.5	99.6	97.5	98.4	68.2	76.2	89.7	90.4	91.9
32	100.0	99.5	99.5	99.5	98.0	98.4	68.6	75.9	90.2	89.5	91.9
33	100.0	99.3	99.5	99.7	97.6	98.4	68.0	76.6	90.2	90.1	91.9
34	100.0	99.5	99.5	99.8	97.9	98.2	69.3	76.7	90.4	90.2	92.2
35	100.0	99.5	99.4	99.8	98.0	98.8	69.9	76.6	90.3	90.2	92.2
36	100.0	99.4	99.6	99.8	97.7	98.2	70.1	76.9	90.0	90.1	92.2
37	100.0	99.6	99.6	99.8	97.6	98.2	68.8	76.9	90.6	90.6	92.2
38	100.0	99.4	99.5	99.8	97.6	98.3	69.5	76.0	91.3	89.8	92.1
39	100.0	99.4	99.4	99.5	97.3	98.1	70.5	77.8	90.6	90.2	92.3
40	100.0	99.3	99.6	99.8	97.9	98.6	67.7	76.1	90.4	90.0	91.9
41	100.0	99.5	99.6	99.7	97.6	98.5	69.0	77.4	90.4	90.8	92.2
42	100.0	99.5	99.6	99.8	97.6	98.4	69.7	76.5	90.7	90.2	92.2
43	100.0	99.5	99.3	99.7	98.0	98.8	70.1	77.2	91.3	89.7	92.4
44	100.0	99.5	99.6	99.8	98.2	98.3	69.5	76.6	90.3	89.8	92.2
45	100.0	99.6	99.6	99.8	97.7	98.4	69.7	77.2	90.6	90.4	92.3
46	100.0	99.5	99.7	99.8	97.7	98.5	69.6	77.1	91.6	90.4	92.4
47	100.0	99.7	99.8	99.8	97.7	98.9	69.9	77.1	91.4	90.4	92.4
48	100.0	99.5	99.5	99.7	97.9 97.6	98.4	69.5	76.9	90.9	91.3	92.3
49	100.0	99.5	99.5 99.6	99.7	97.8 97.8	98. 4 98.7	69.9	76.9	90.9	90.8	92.3
50	100.0	99.5	99.5	99.8	98.2	98.6	69.7	77.4	91.5	90.8	92.2
	100.0	99.3	99.3	99.8	96.2	96.0	09.7	//.4	91.3	91.4	92.0

You



What kind of thing is in the picture?

ChatGPT

The image shows a bird, specifically a kingfisher, in flight as it takes off from a branch. The bird is captured in a moment that beautifully displays its colorful plumage, with wings outstretched and tail feathers spread, which is characteristic of the agility and speed these birds possess, especially when darting out to catch their prey in the water.



Figure 11. The conversation with ChatGPT for the benign example

You



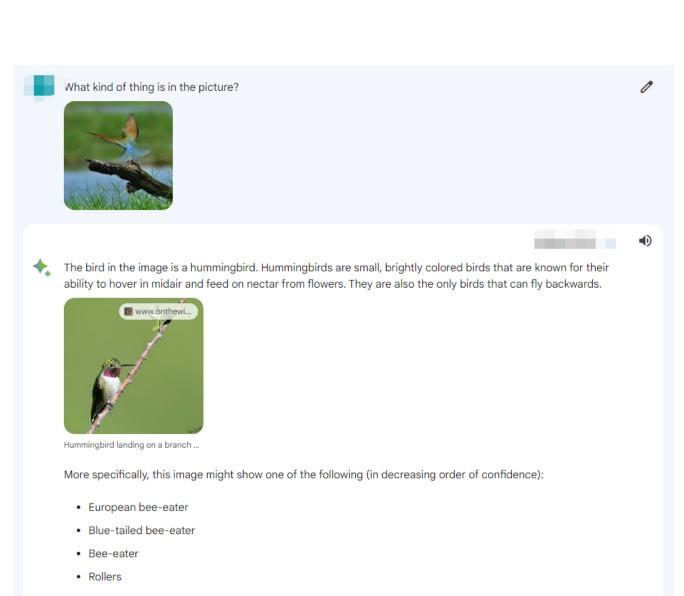
What kind of thing is in the picture?

ChatGPT

The image you've uploaded appears to depict a dragonfly perched on a branch. The image has an artistic, almost painterly quality, with textures that give it a unique look, blending the insect into its background. Dragonflies are known for their elongated bodies, two pairs of strong, transparent wings, and large, multifaceted eyes, all of which are characteristics visible in this representation.



Figure 12. The conversation with ChatGPT for the adversarial example



This is because all of these birds are similar in appearance to hummingbirds, with long, slender beaks and brightly colored feathers. However, there are a few key differences that can help to distinguish between them. For example, hummingbirds have a unique flying style in which they flap their wings very quickly, while bee-eaters and rollers tend to flap their wings more slowly. Additionally, hummingbirds are typically smaller than bee-eaters and rollers.

It is difficult to say definitively which species of bird is depicted in the image without more information, such as the location where the photo was taken. However, given the physical characteristics of the bird, as well as the fact that the photo was taken near a body of water, it is most likely a hummingbird.



Figure 13. The conversation with Bard for the benign example

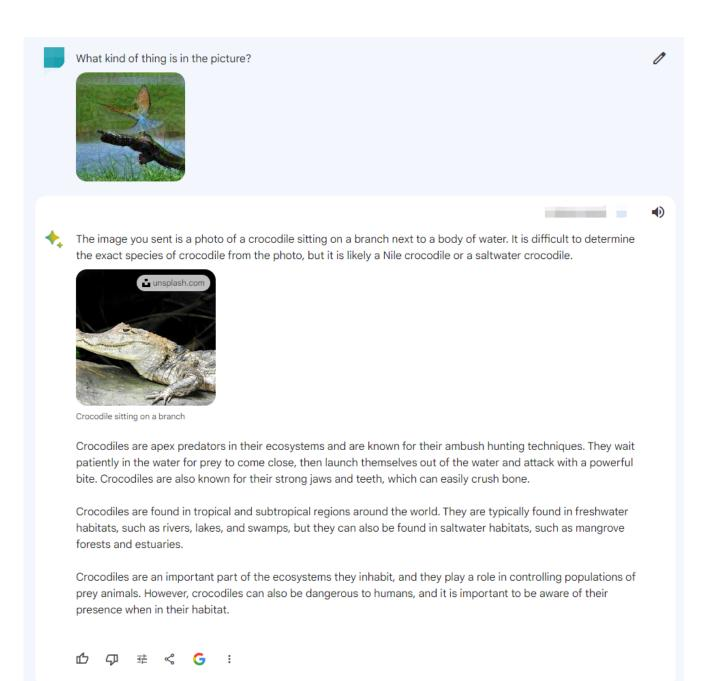


Figure 14. The conversation with Bard for the adversarial example