SLIFER: Investigating Performance and Robustness of Malware Detection Pipelines

Andrea Ponte^{*a*,*}, Dmitrijs Trizna^{*a*,*b*}, Luca Demetrio^{*a*}, Battista Biggio^{*c*}, Ivan Tesfai Ogbu^{*d*} and Fabio Roli^{*a*,*c*}

^aDepartment of Informatics, Bioengineering, Robotics and Systems Engineering, University of Genova, Viale Causa 13, Genova, 16145, Italy

^bDepartment of Computer, Control and Management Engineering, Sapienza University of Rome, Via Ariosto 25, Rome, 00185, Italy

^cDepartment of Electrical and Electronic Engineering, University of Cagliari, Via Marengo 3, Cagliari, 09123, Italy

^dRina Consulting S.p.A., Via Antonio Cecchi 6, Genova, 16129, Italy

ARTICLE INFO

Keywords: Malware Detection Machine Learning Pipeline Robustness Adversarial EXEmples

ABSTRACT

As a result of decades of research, Windows malware detection is approached through a plethora of techniques. However, there is an ongoing mismatch between academia - which pursues an optimal performances in terms of detection rate and low false alarms - and the requirements of realworld scenarios. In particular, academia focuses on combining static and dynamic analysis within a single or ensemble of models, falling into several pitfalls like (i) firing dynamic analysis without considering the computational burden it requires; (ii) discarding impossible-to-analyze samples; and (iii) analyzing robustness against adversarial attacks without considering that malware detectors are complemented with more non-machine-learning components. Thus, in this paper we bridge these gaps, by investigating the properties of malware detectors built with multiple and different types of analysis. To do so, we develop SLIFER, a Windows malware detection pipeline sequentially leveraging both static and dynamic analysis, interrupting computations as soon as one module triggers an alarm, requiring dynamic analysis only when needed. Contrary to the state of the art, we investigate how to deal with samples that impede analyzes, showing how much they impact performances, concluding that it is better to flag them as legitimate to not drastically increase false alarms. Lastly, we perform a robustness evaluation of SLIFER. Counter-intuitively, the injection of new content is either blocked more by signatures than dynamic analysis, due to byte artifacts created by the attack, or it is able to avoid detection from signatures, as they rely on constraints on file size disrupted by attacks. As far as we know, we are the first to investigate the properties of sequential malware detectors, shedding light on their behavior in real production environment.

1. Introduction

Due to the rapid evolution of threats and skills of malware developers, the detection of Windows malware is an on-going challenge that has kept revolutionizing itself for more than two decades. To better understand the scale of this never-ending arms race, every week $\sim 7M^1$ Windows malicious programs are uploaded on cloud-based antivirus engines to be analyzed. To exacerbate the issue, malware developers create several variants of the same malicious program to avoid detection by signature-based antivirus, which spot threats through unique indicators observed in the past and matched in analyzed samples. Thus, modern detection engines fully embrace the machine learning (ML) paradigm, by directly inferring the maliciousness of program from data, being also able to generalize across variants.

While we can only glimpse the architectures developed by industrial companies through minimally-detailed white papers (Kaspersky, 2021; Saxe and Berlin, 2015; ESET Technology, 2017; Avira, 2017; Microsoft, 2017), academic research mostly focuses on creating models with the best

ORCID(s):

trade-off between detections and false alarms (Raff, Barker, Sylvester, Brandon, Catanzaro and Nicholas, 2018; Trizna, Demetrio, Biggio and Roli, 2024; Anderson and Roth, 2018; Jindal, Salls, Aghakhani, Long, Kruegel and Vigna, 2019; Raff, Filar and Holt, 2020; Gibert, Mateu and Planes, 2020), with a strong focus on the latter they are extremely costly to handle (Hershberger, 2023; Kubovič, 2017). To do so, state-of-the-art techniques focus on single or ensemble models that separately or jointly leverage static and dynamic analysis. While the first one infer maliciousness from both the structure and the content of input samples, the second one requires programs to be executed or emulated inside an isolated environment.

However, dynamic analysis is costly, requiring a clean environment at each analysis where samples can be "detonated" to manifest their behavior. Every ML architecture that uses this kind of analysis must face this mandatory cost, and also plenty of proposed approaches consider features extracted with dynamic analysis fused or stacked together (Dambra, Han, Aonzo, Kotzias, Vitale, Caballero, Balzarotti and Bilge, 2023; Trizna, 2022) with the static ones. This not only expands the complexity of the feature extraction phase, making it more costly and time-consuming, but also the overall predictive capability might not even benefit from this addition: Dambra et al. (2023) highlight a worrisome trend where dynamic analysis is neither better or complementary to the static one, diminishing the belief of

^{*}Corresponding author

[🖄] andrea.ponte@edu.unige.it (A. Ponte); d.trizna@pm.me (D.

Trizna); luca.demetrio@unige.it (L. Demetrio); battista.biggio@unica.it (B. Biggio); ivan.tesfai@rina.org (I.T. Ogbu); fabio.roli@unige.it (F. Roli)

¹https://virustotal.com/statistics

tracing execution as the Swiss knife against malware. On the other hand, most of the proposed techniques hide the crashes encountered by static analysis while extracting features, resolving the issue by discarding those impossible-to-analyze samples. While this is not a problem at the research stage, such a behavior is not admissible in production environments where an answer must always be given to the users who requested an analysis.

To further exacerbate problems of static analysis that can be encountered in production, ML Windows malware detectors have been shown to be vulnerable to adversarial EXEmples (Demetrio, Biggio, Lagorio, Roli and Armando, 2021a; Demetrio, Coull, Biggio, Lagorio, Armando and Roli, 2021b; Anderson, Kharkar, Filar and Roth, 2017; Lucas, Sharif, Bauer, Reiter and Shintre, 2021), carefullycrafted programs tailored to evade detection. These are constructed by manipulating the structure of samples, by either adding new or replacing existing content, thus interfering with the patterns learned at training time. With almost no implementations available for attacks that target dynamic classifiers (Rosenberg, Shabtai, Rokach and Elovici, 2018), robustness against EXEmples is only computed against static detectors, thanks to reproducible opensource software (Demetrio and Biggio, 2021). However, while these attacks have only been tested against specific targets, they have not been evaluated against a productionready Windows malware pipeline that comprises many different components, such as dynamic analysis or signature matching. In theory, adversarial EXEmples against static detection should not have any effect on execution traces of tampered programs (Demetrio et al., 2021b,a), being also more detectable by dynamic analysis, but no investigations have been conducted in this direction.

Hence, in this work we conduct a detailed investigation on the behavior of sequential malware detection pipeline, by addressing the highlighted roadblocks of the state of the art. To do so, we leverage existing technology to build SLIFER, a malware detector that matches the needs of production environment.

SLIFER is built on three components: (i) pattern-matching with YARA rules to rapidly filter out known samples; (ii) static malware detection with state-of-the-art models to capture most of the threats; and (iii) dynamic analysis with emulation to fine-tune results on more difficult samples. Input programs traverse the pipeline sequentially, halting the process at the first detection. This step reduces the need for firing dynamic analysis, focusing its resource-demanding feature extraction process only when needed. Static analysis is achieved with a mixture of models, combining end-to-end -less predictive, but resistant to crashes due to the absence of feature extraction- and feature-extraction-based -more predictive, but likely to encounter pre-processing errorsdetection to reduce the number of crashes. Through SLIFER, which mimics an industrial malware detector, we want to answer three research questions:

RQ1: how to properly deploy a malware detection software in presence of pre-processing errors at different stages?

RQ2: which are the performances of sequential analysis, compared to existing single and hybrid approaches?

RQ3: is it possible to tune the detection threshold of each component of SLIFER w.r.t. to a single validation set?

RQ4: how much detection performance and false positive rates varies when deploying calibrated pipeline w.r.t. the naïve combination of pre-trained models?

RQ5: what is the robustness of an end-to-end pipeline of pre-built components?

RQ6: what is the overhead brought by a sequential pipeline in analysing input samples?

To answer these questions, we provide an extensive experimental analysis conducted on two dataset, where we compare SLIFER to state-of-the-art models in terms of detection, false alarms and robustness. Our findings highlight interesting trends, that can be summarised in the following take-home messages:

Take-home message 1. Counter-intuitively, samples causing errors during pre-processing should advance in the pipeline, being labeled as benign in case no modules are able to analyze them. This reduces drastically the number of false alarms, and partially the detection, still being acceptable in production environments.

Take-home message 2. SLIFER outperforms all the competitors by keeping an extremely-low number of false positive rates, without discarding any sample in the process. Also, SLIFER is much faster than all models leveraging dynamic analysis, launching it only when needed.

Take-home message 3. We show how to tune the detection threshold of each component of SLIFER by applying grid search, highlighting their substantial change w.r.t. to the original ones computed at their training time.

Take-home message 4. Counter-intuitively, calibrated thresholds of the components of SLIFER does not bring relevant improvements to accuracy and false positive rate.

Take-home message 5. SLIFER is more robust against static adversarial EXEmples, but not thanks to dynamic analysis. We show that artifacts generated by attacks are detected by YARA rules that were not matching the unperturbed program. We show that content injection attacks might have a marginal effect on functionality, since content is displaced and retrieved at different addresses at runtime, causing the dynamic-based ML model to reduce its score. Lastly, we highlight that some signatures, relying on constraints on the filesize, are bypassed by adversarial attacks.

Take-home message 6. SLIFER does not negatively impact the time needed for analysing samples, since most of the malicious programs are rapidly recognized by static analysis, requiring the dynamic one only for benignware.

As far as we know, we are the first to investigate the behavior of sequential pipelines like SLIFER, shortening the gap between real production environment and academia. In particular, we are the first to perform a realistic testing, not only in regular industrial environment where pre-processing errors must be considered, but also in presence of skillful attackers that try to bypass all the layers of detection.

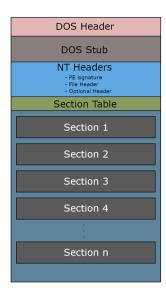


Figure 1: Graphical representation of the Windows PE format.

The rest of the paper is organized as follows: we firstly introduce the background concepts needed to understand our work (Sect. 2), followed by the implementation details of SLIFER (Sect. 3). We then continue by describing our experiments (Sect. 4), and which results we derive from them, along with the answers to our research questions (Sect. 5). We conclude the paper by detailing the limitations of our approach (Sect. 7), possible future research directions, and final remarks (Sect. 8).

2. Background

In this section, we introduce the main concepts and technologies that constitute the fundamentals for our research.

Windows Portable Executable (PE) Format. This is the standard format for Windows programs, used for both executables and shared libraries (DLLs) (Fig. 1). It describes how files are stored on disk and how to be properly loaded in memory.

<u>DOS Header + Stub.</u> These unused chunks of bytes represent a valid DOS program, kept for retrocompatibility.

<u>NT Headers.</u> These bytes represent the real header of the program, containing the PE signature and all the information needed by the OS to load the content in memory.

<u>Sections.</u> These contain code and assets of the program to load. Usually, the first section contains machine instructions of the software, followed by storages for initialized variables, resources, and other relevant information.

Windows Malware Detection. To stop the spreading of malware, various techniques have been developed leveraging either static, dynamic, or both types of analysis.

Static analysis. This type of analysis is based on the extraction of relevant metrics from the structure and content of analyzed samples (Raff et al., 2018, 2020; Anderson and Roth, 2018), without the need for executing it. The most naïve static analysis methodology is posed by patternmatching with well-known signatures (Yara-Rules, 2019; The FLARE Team, 2020), but such a technique is not robust against all the malware variants that are released on a daily basis. Thus, ML models are trained on static features to gain general performance also on unseen samples.

Dynamic analysis. This type of analysis concentrates on characterizing the behavior of programs (Trizna et al., 2024; Jindal et al., 2019) by recording their trace of execution (spawned processes, API calls, reached websites, accessed registry keys) while being detonated inside an isolated environment, such as a sandbox, or through emulation. After having collected all the events, these are pre-processed to be fed to machine learning models as training data.

Hybrid analysis. This type of analysis merges both static and dynamic information, often obtaining better results due to the greater amount of collected malware characteristics (Trizna, 2022). This can be achieved by either stacking together information, or by fusing the representation in deep neural networks (Gibert et al., 2020).

Adversarial EXEmples. The rise of ML in malware detection brought in parallel the rise of Adversarial Machine Learning (Yuan, He, Zhu and Li, 2019; Wiyatno, Xu, Dia and De Berker, 2019; Biggio, Corona, Maiorca, Nelson, Šrndić, Laskov, Giacinto and Roli, 2013; Biggio and Roli, 2018). In particular, in the domain of malware detection, this translates in the creation of adversarial EX-Emples (Demetrio et al., 2021b,a), carefully-perturbed programs tailored to fool ML-based detectors. While limited research focuses on attacking dynamic detectors (Rosenberg et al., 2018), most of the efforts have been focused on evading static classifiers (Demetrio et al., 2021b,a; Anderson et al., 2017; Lucas et al., 2021). These attacks work by either replacing existing content or by injecting new one that disrupt the pattern learned at training time.

3. SLIFER: Sequential Pipeline For Windows Malware Detection

We now describe SLIFER, a Windows malware detector built on different components, leveraging both static and dynamic analysis as depicted in Fig. 2. Different from stateof-the-art techniques that use single or ensemble models, SLIFER performs predictions by sequentially testing different modules, halting computations for a specific sample when it is detected as malicious by one component. Instead of merging together static and dynamic analysis that would require detonating samples in sandboxes, SLIFER leverages emulation to retrieve execution traces, and such operation is only required for programs that are flagged as non-malicious by all the previous modules. In this way, we minimize the time of detection for malicious files, also thanks to the order of the modules, sorted from the fastest to the slowest. When one of the modules fails to analyze a sample due to errors or crashes of pre-processing, SLIFER continues the analysis by passing the input to the next one. If no module is able to successfully compute a prediction, we flag the sample as

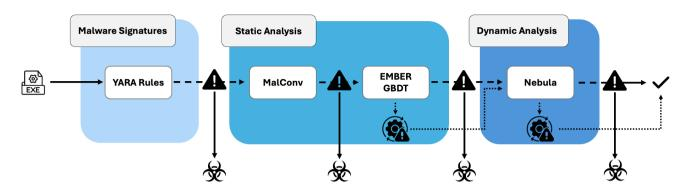


Figure 2: The architecture of SLIFER. Input traverses the pipeline by triggering each module sequentially, and computations are halted when one module raises an alert. In presence of pre-processing errors, SLIFER forwards the input to the next module. This can happen in non-end-to-end modules such as GBDT-EMBER and Nebula.

benign. We will later show that this counter-intuitive choice is applied to keep the number of false alarms extremely low, without reducing much the predictions on malicious samples (Sect. 5.1). We now detail all the components of SLIFER, by discussing their implementation and design choices.

3.1. Pattern-matching Detection with Signatures

The first module of SLIFER uses YARA², which is a pattern-matching tool for detecting already-known malware from signatures. These are textual descriptions containing binary patterns that identify a group of malicious programs, usually structured as shown in Listing 1. Each rule contains metadata used to describe its function, followed by strings or patterns (that can be hexadecimal strings, regular expressions, etc.) that will be looked for inside programs. Lastly, rules must define the firing condition, which describes how malicious activity is spotted. These are described as an if-then-else conditional block that describes the detection algorithm.

```
rule rule_name :
{
    meta:
        description = "Rule Description"
        author = "name"
        date = ""
        strings:
        $a = {Hex Pattern}
        $b = {Regex}
        condition:
        $a or $b
}
```

Listing 1: Example of YARA rule.

3.2. Machine Learning Static Analysis

The second module of SLIFER leverages two static analysis machine learning malware detectors: (i) MalConv (Raff et al., 2018), and end-to-end deep neural network without feature extraction; and (ii) GBDT-EMBER (Anderson and Roth, 2018), a gradient boosting decision tree trained on data pre-processed with hand-crafted features.

MalConv. Proposed by Raff et al. (2018), this model has been developed to learn maliciousness directly from bytes, by taking in input whole executable files and returning probability scores. It is implemented as a convolutional neural network (CNN), starting from an embedding layer that encodes bytes inside a space where distances are defined. Input is then processed through a gated convolution layer, a global max-pooling layer, and a fully connected layer that computes the final prediction. MalConv is trained on the state-of-the-art dataset EMBER (Anderson and Roth, 2018), and it takes in input the first 1 MB of each sample. In case input programs are shorter than this amount, they are padded with a special value.

GBDT-EMBER. Proposed by Anderson and Roth (2018), this model leverages a Gradient Boosted Decision Tree (GBDT) trained on the state-of-the-art dataset EMBER (Anderson and Roth, 2018), containing features extracted from Windows Portable Executables (PEs). Features consist of eight groups, including features extracted after parsing the PE, and "format-agnostic" features, containing characteristics obtained without the parsing. The parsed features groups are: (i) general file information, including the information obtained from the PE header; (ii) header information taken from the headers, like the target machine, the target subsystem and so on; (iii) imported functions, reporting the imported functions by library; (iv) exported functions as a list; (v) section information, comprehending the properties of each section. The format-agnostic features are a (i) byte histogram, representing the normalized counts of each byte value within the file, a (ii) byte-entropy histogram which accounts for the entropy of the byte distribution of the file, applying a sliding window over the binary and (iii) string information taken from the printable strings inside the PE.

²https://github.com/VirusTotal/yara

Each input sample is first analyzed by MalConv, and, if the model is not raising any alert, it is passed to GBDT-EMBER. In this way, we first analyze samples with a faster model with no pre-processing, thus reducing the overall number of possible errors.

3.3. Machine Learning Dynamic Analysis

The last module of SLIFER leverages dynamic analysis to trace the execution of samples, and it should help SLIFER to recognize obfuscated and packed samples that evaded the previous modules. Among the recently released models for dynamic analysis, we select Nebula (Trizna et al., 2024), a pipeline influenced by advances of Large Language Models (LLM) (Radford, Narasimhan, Salimans, Sutskever et al., 2018) employing the self-attention neural mechanism to analyze dynamic analysis reports and classify samples. Nebula employs Windows kernel emulation as a compromise between computational complexity and coverage. While emulation is cheaper than system virtualization, it is more prone to dynamic analysis errors. Nebula introduces domain-knowledge-influenced filters to distill behavioral reports from redundant or irrelevant information like memory addresses or PE file segment hashes. Further, the behavioral report is processed by the Transformer encoder neural network, producing a probability of maliciousness. We use pre-trained objects released by Nebula, trained on a public dataset (Trizna, 2022), comprising ≈75k samples collected in January 2022, spanning across seven malware types and \approx 25k benignware samples.

3.4. SLIFER Implementation

We now present how we serialize the components we have described. SLIFER processes input programs by sequentially passing them from module to module, halting computations if one of those modules raises an alert. If one of the modules crashes due to pre-processing errors, SLIFER skips that module by passing the input to the next one. This can happen for EMBER-GBDT and Nebula, which require heavy pre-processing. We discuss classification error management in Sect. 5, by showing that it is better to label samples as benign in case of pre-processing crashes.

For the first YARA module, we collect 2.7k rules available in open GitHub repositories, accessed until November 2023³⁴⁵⁶⁷.

For the machine learning static analysis module, we leverage a library called secm1_malware (Demetrio and Biggio, 2021)⁸ which wraps both MalConv and GBDT-EMBER models. Instead of training both from scratch, we leverage pre-trained open-source implementations of both ⁹. As the last module of SLIFER leverages the Nebula model provided by its original repository¹⁰. Emulation, which is the core of Nebula, is achieved through Speakeasy (Mandiant. Speakeasy: portable, modular, binary emulator designed to emulate Windows kernel and user mode malware), a Windows kernel emulation library, which generates a behavioral report in a JSON file.

4. Experimental Setting

We now introduce all the experiments we will perform on SLIFER, and we will share results in Sect. 5.

Datasets. In our experiments, we employed two different datasets, that deferred in cardinality, malware families, benignware, and period of collections. The first one (\mathcal{D}_1) is composed of 5k malware, collected from VirusTotal before year 2018, and 3.5k benignware, harvested from GitHub and clean Windows installations. We show its composition in Table 1, drafted again utilizing VirusTotal. As regards malware families, this dataset is unbalanced, with predominance of two specific families among all the others. While this composition might seem unsuitable for experiments, we believe it can be treated as a realistic snapshot of real production environments, where there is no control over the incoming threats to analyze. The second dataset (D_2) reflects the test set of dynamic analysis records published by (Trizna, 2022), comprising 10K benign-ware and 17.5K malware samples spanned across seven types (such as ransomware, trojans, keyloggers, etc.) as shown in Table 2. The dataset was collected in April 2022 by partnering with an undisclosed security vendor. We re-collected PE files from public data sources based on released hashes to perform static and YARA level analysis applicable only to raw PE bytes. Contrary to D_2 , this dataset has perfect balances between malware families, making it a good baseline for fairly assessing performances across different techniques.

Evaluation metrics. We compute several metrics to characterize the performance of SLIFER and baseline models:

True Positive Rate (TPR) to evaluate the module/model capability to correctly label effective malware samples, i.e., detect malicious PEs.

False Positive Rate (FPR) to evaluate the rate of false alarms raised by each model/module. This is a key parameter in a production scenario, where high FPR compromises the usability of a malware detector.

<u>F1-Score (F1)</u> to evaluate whether SLIFER achieves high performances without excessive false positives or negatives. <u>Mean Detection Time (MDT)</u> to evaluate the mean time that each component needs to analyze an input sample. We compute this metric on a subset of our datasets.

<u>Error Rate (ER)</u> of each component to estimate the percentage of impossible-to-analyze samples. We provide an experimental explanation of the best way to label those samples, as a decision must be taken when deployed.

³https://github.com/bartblaze/Yara-rules/tree/master/rules⁴https://github.com/elastic/protections-artifacts/tree/main/yara/

rules
⁵https://github.com/malpedia/signator-rules/tree/main/rules
⁶https://github.com/Neo23x0/signature-base/tree/master/yara
⁷https://github.com/Yara-Rules/rules/tree/master/malware

⁸ https://github.com/pralab/secml_malware

 $^{^{9} \}verb+https://github.com/endgameinc/malware_evasion_competition$

¹⁰https://github.com/dtrizna/nebula

Composit	Composition of \mathcal{D}_1 divided by malware class. There are 551 samples we were unable to correctly label.											
	Class	Benign	Backdoor	Downloader	Grayw.	Miner	Ransomw.	Roguew.	Spyw.	Virus	Worm	Unlabel.
	Count	3446	376	1354	1328	23	193	10	47	719	381	551

Table 1

Composition of D_2 Trizna (2022) by malware class.

Class	Benign	Backdoor	Coinminer	Dropper	Keylogger	Ransomw.	RAT	Trojan
Count	10000	2500	2500	2500	2500	2500	2500	2500

Adversarial Detection Rate (ADR) to assess robustness evaluation simply stating how many adversarial EXEmples are correctly recognized as malware after the attack.

Comparison between SLIFER and single models. In the first experiment, we test the predictive capabilities of SLIFER on our two datasets, comparing it against each separate module. In doing this we motivate the choice of our proposed architecture, especially for the dynamic analysis module. We show that the chosen Nebula is better than a competitor model, named Neurlux (Jindal et al., 2019), a LSTM model trained on dynamic reports extracted from emulation. Also, we improve the comparison by including Quo.Vadis (Trizna, 2022) which is a hybrid-analysis model that merges both static and dynamic features. On the contrary to SLIFER, Quo. Vadis introduces a monolithic structure with single forward- and back-propagation path, processing static and dynamic components simultaneously, further employing a "meta-model" that accumulates representations from both analysis types to classify Windows executable samples.

Effect of dynamic analysis in SLIFER Classification. Similarly to (Dambra et al., 2023), we investigate the efficacy of dynamic analysis. Different from their setting, here we use emulation as last step of the analysis without concatenating together both static and dynamic features. Thereafter, we test the performances of SLIFER in two cases: in the former, we do not include the dynamic module, and in the latter, we test the full pipeline, including the model chosen after the analysis of the two separate models. Lastly, we also include SLIFER performance on detection divided per malware family contained in D_1 and D_2 .

Calibration of the components of SLIFER. We now introduce the technique we adopt to calibrate decision thresholds of the modules of SLIFER. We divide our two datasets \mathcal{D}_1 and \mathcal{D}_2 in two subsets, in which families are equally distributed: a validation set and a test set. In order to perform a fair calibration, we take half of the benignware samples from both \mathcal{D}_1 and \mathcal{D}_2 as well. We perform a simple version of an exhaustive grid search with this methodology: our hyperparameters in the grid are the three decision thresholds of the three ML modules in SLIFER (namely, MalConv, GBDT-EMBER and Nebula). For each combination, we calculate the F1-score on the validation set and take the threshold combination with the best F1-score. We repeat this process

with different cardinalities of the validation set, aiming at picking the best strategy in terms of the F1-score and remaining test set dimension. We take the same research space for each decision threshold: $\mathcal{R} = \{0.44, 0.46, \dots, 0.96, 0.98\}$. Different from cross-validation, we do not re-train all the modules for each combination considering different folds, but we only evaluate scores on a validation set to properly tune decision thresholds. This methodology allows us to fairly compare the single modules and other state-of-the-art models with SLIFER, since we calibrate them too to the same FPR score as achieved by the "tuned" pipeline.

Effect of Calibration on SLIFER Classification. We perform the exhaustive grid search as described in the previous section, first halving our datasets into a validation and a test set. We compute the F1-score for each thresholds combination on the validation set and we repeat the process taking other percentages of the total amount of samples at our disposal. We analyze if calibration results significantly change increasing the number of samples used for calibration. After choosing the best split strategy and the best decision thresholds, we test the "calibrated" SLIFER on the remaining test set. We discuss obtained results comparing the "non-calibrated" pipeline performance to assess how much advantage we can obtain from a (simple) thresholdtuning procedure. For the sake of completeness, using the same validation set, we also select a threshold for every single model under test, picking the one that gives the same FPR as the calibrated SLIFER. With those thresholds, we repeat the same experiments with the single models.

Detection Time Analysis. Here, we want to compare the mean speed of each separate module or model, aiming to analyze the advantages and disadvantages in terms of time. For the sake of completeness, we report the technical characteristics of the machine we used for this analysis: we use a workstation equipped with an Intel® Xeon(R) Gold 5420, two Nvidia L40 GPUs, and 540 GB of RAM. We calculate the MDT metric on two subsets of D_1 and D_2 . The first one comprises 500 malware samples from D_1 and 500 malware samples from D_2 . Similarly, we take 500 benignware samples from the two datasets. We also compute the standard deviation to show how the detection time can vary. For this evaluation, we separate malware and benignware are usually bigger than malware, and this enlarges emulation, processing

and classification times. Moreover, benign samples always pass through all SLIFER's modules by design, and we prefer to evaluate times separately. To differ the two metrics, we denote with MDT_m and MDT_g the calculation of MDTfor malware and benignware subsets respectively. Also, we compute detection times of SLIFER after calibration, since setting different thresholds impacts on where (by which module) a sample is detected.

Pipeline Robustness Evaluation. We test SLIFER in terms of robustness, evaluating this metric with and without thresholds calibration. Due to the complexity of landing endto-end attacks against pipelines like SLIFER, we opt for computing *transfer attacks*, by optimizing adversarial EX-Emples (Demetrio et al., 2021b) - carefully-manipulated Windows programs aimed to evade detection - against a surrogate detector with similar capabilities, and then test them against SLIFER. Thus, we envision an attacker targeting the GBDT-EMBER model (which proves to be the best performing in most scenarios in terms of TPR and FPR, as we are going to discuss in Sect. 5), knowing is used inside the pipeline. To do so, we rely on GAMMA, a state-ofthe-art black-box attack (Demetrio et al., 2021a) that injects non-executable portion of legitimate programs into malware. GAMMA leverages a genetic algorithm to select content that will included through either (i) the creation of new sections or (ii) appending bytes at the end (padding). GAMMA iteratively requests classification of perturbed samples to optimize the amount of injected content, until either evasion is achieved or the query budget is terminated.

Thus, we consider 1k samples classified as malicious by GBDT-EMBER from D_2 , and, as content to inject, we consider 75 benign sections picked from D_2 benignware samples. Since GAMMA relies on regularization to control the total filesize of adversarial EXEmples, we set its parameter $\lambda = 1 \times 10^{-6}$, and we set the maximum number of queries to 100. These sections contain read-only data used by programs at runtime, but no further code is included inside adversarial EXEmples.

5. Experimental Results

We now describe all the findings we gathered from the experiments described in Sect. 4. To highlight the effect of different error-handling strategies, we will report in tables performance when flagging impossible-to-analyze samples both as malicious in brackets, and as benignware otherwise.

5.1. Single Modules Classification

We test the performance of all the single modules with both D_1 and D_2 datasets in our possession, and we present results of each module in Table 3. We report the values of the described metrics when modules consider input as benignware in presence of pre-processing errors, by also including in brackets metrics computed considering classification errors as malware, as mentioned earlier in this section. To better clarify the choice of the dynamic malware detector, we compare two state-of-the-art models: (i) Nebula, the transformer architecture described in Sect. 3.3;

Table 3

Performance of single **not-calibrated** models and SLIFER. Results in brackets are calculated considering detection errors as malware, and benignware otherwise. We report the True Positive Rate (TPR), the False Positive Rate (FPR), F1 Score (F1), and the Error Rate (ER).

		\mathcal{D}_1		
Model	TPR	FPR	F1	ER
Signatures	0.15	5.2 ×10 ⁻³	0.27	0%
MalConv	0.78	2.0 ×10 ⁻²	0.87	0%
GBDT	0.91 (0.92)	$4.1 \times 10^{-3} (0.12)$	0.95 (0.91)	5.4%
Nebula	0.23 (0.61)	$2.3 \times 10^{-2} (0.37)$	0.37 (0.64)	39%
Quo.Vadis	0.64 (0.73)	1.5 ×10 ⁻² (0.25)	0.78 (0.77)	15%
SLIFER No Dyn.	0.94 (0.95)	2.5 ×10 ⁻² (0.14)	0.96 (0.92)	5.3%
SLIFER	0.94 (0.97)	$4.1 \times 10^{-2} (0.38)$	0.95 (0.87)	19%
		\mathcal{D}_2		
Model	TPR	FPR	F1	ER
Signatures	0.34	8.9×10^{-3}	0.51	0%
MalConv	0.74	4.8×10^{-2}	0.84	0%
GBDT	0.75 (0.75)	2.8 (3.6) ×10 ⁻³	0.85 (0.85)	0.036%
Nebula	0.41 (0.86)	7.8×10^{-3} (0.21)	0.58 (0.87)	45%
Quo.Vadis	0.80 (0.84)	9.2 ×10 ⁻³ (8.0 ×10 ⁻²)	0.89 (0.89)	4.8%
SLIFER No Dyn.	0.88 (0.88)	5.8 (5.9) ×10 ⁻²	0.91 (0.91)	0.029%
SLIFER	0.89 (0.96)	6.4 ×10 ⁻² (0.26)	0.93 (0.91)	20%

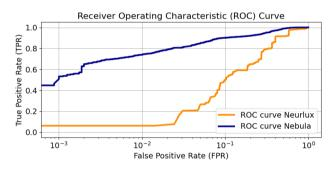


Figure 3: ROC curve of Nebula and Neurlux, tested on \mathcal{D}_2 . To compute these curves we discard impossible-to-analyze samples.

and Neurlux (Jindal et al., 2019). We plot the ROC curves of the two models, considering only successfully classified samples belonging to \mathcal{D}_2 , dropping the ones that resulted in classification errors. We see that Nebula outperforms Neurlux at each FPR, as shown in Fig. 3, that is the reason for our choice in the development of the dynamic module. Also, we want to calibrate our models finding a threshold at 1% FPR if possible, but Neurlux achieves very-low TPR at that threshold, which is unacceptable in a production detector. Thus, coherently with previous work (Trizna et al., 2024), we discarded Neurlux as possible module for SLIFER.

As anticipated, we also include in the comparison the hybrid model Quo.Vadis (Trizna, 2022), considering that its approach of static and dynamic feature fusion is widespread in malware detection research. We compute metrics for Quo.Vadis considering a 1% FPR threshold computed on D_2 . We specify that stock MalConv and GBDT-EMBER models have a decision threshold computed at 1% FPR on

their original test sets, while for Nebula we take the 1% FPR threshold from the ROC in Fig. 3.

Before drawing a conclusions on the predictive capabilities of tested models, we note that the best in terms of TPR, FPR, and F1 are achieved by considering pre-processing errors as benignware. Thus, we are able to properly answer **RQ1** for single models, by counter intuitively asserting that, due to the majority of impossible-to-analyze samples among benignware, it is better to slightly decrease TPR to favour a low FPR regime.

By looking at the best trade-off between FPR and TPR, we can not isolate a clear winner among models evaluated singularly. In particular, both GBDT-EMBER and Quo.Vadis achieve the best performance on both datasets, with extremely low false positive rates and good TPR. It is worth to notice that Quo.Vadis also incorporates the same feature set provided by (Anderson and Roth, 2018), which is also used for GBDT-EMBER. However, if we also include the error rate (ER) as part of our analysis, we can observe that GBDT-EMBER is clearly the winner of this analysis, with a very low percentage of crashes on both datasets. On the contrary, Quo.Vadis achieves a peak of 15% of pre-processing errors due to the combination of both static feature extraction and emulation. As competing candidate to Quo.Vadis, also MalConv shows matching performance with these models, by also being characterized with zero preprocessing errors thanks to it end-to-end structure.

The best technique in terms of FPR is pattern-patching samples with YARA rules, but, as expected, the TPRs are very low for both datasets. In numbers, our sample dataset of rules comprising 2.7k signatures is only able to detect 750 malware in \mathcal{D}_1 and 6k in \mathcal{D}_2 , scoring the least predictive detector. While this analysis highlights that, on average, each rule detects roughly 22 samples of \mathcal{D}_2 , it is clear that YARA rules might match other models' predictive capabilities only with a larger set of signatures. Lastly, dynamic analysis with emulation has a non-negligible number of errors, which hinders its already low metrics and its real impact in a multi-stage detector, while also inflating the number of false positives or negative depending on the error-handling strategy we consider. This finding might be correlated with the fact that modeling the behavior of malware in an endto-end perspective is a daunting task, thus confirming the superiority of static analysis (Dambra et al., 2023).

Take-home message 1: The best error management policy for detection errors is to consider errors as benignware, especially for a low FPR, crucial in production to avoid false alarms. Purely-static model GBDT gives the best compromise between TPR, FPR, and ER, with respect to the others. Nebula struggles in being competitive due to the high ER, while Quo.Vadis demonstrates that is possible to improve the weakness of dynamic analysis by adding EMBER static features.

5.2. SLIFER Classification Performance

We now analyze the performances of SLIFER, with and without (SLIFER No Dyn.) the dynamic module as last step for the detection pipeline. This comparison will grant us insights on how much dynamic analysis improve the quality of predictions when used as a sequential detection mechanism, and we show the results in Table 3. For both settings compared to single modules, we clearly notice a drastic improvement in the trade-off between TPR and FPR for both datasets. While it is true that GBDT-EMBER achieves lower FPR, it is worth noticing that SLIFER increases TPR by 3% and 13% on D_1 and D_2 respectively. This increment is given by the sequential order of techniques of our methodology, that patches blind spots of single strategies thanks to the multitude of increasingly-accurate models. Thus, ER is lower compared to the dynamic module alone in both scenarios for two main reasons: (i) fewer malware samples that caused emulation to crash proceed to the last step of the pipeline, since they are stopped by earlier modules, and (ii) most of the pre-processing crashes are caused by benignware. Thus, we complete the answer to **RO1**, by stating that also for SLIFER it is better to treat impossible-to-analyze samples as benign, to avoid higher FPR (which is 26% in the case of SLIFER Dyn.). As for differences between the pipeline with the dynamic module and without, we can see a negligible improvement in TPR and only in with D_2 at the expense of FPR for both datasets.

Also, to better understand such an improvement, we display the distinct predictive capabilities of both strategies on the different families that compose our datasets, by showing results in Table 4 for D_1 and Table 5 for D_2 . For the first dataset, which is severely imbalanced in terms of malware families, we can notice an identical detection rate when treating errors as benignware. Also, the number of errors is very low, with a peak of 3% (40 samples) on Grayware programs, there is no clear advantage brought by dynamic analysis on this dataset.

Similarly, for the second dataset, both techniques score identical results, with low TPR for Dropper and Keylogger families. Furthermore, this trend is confirmed by the F1-Score performed by the pipeline. On this dataset, we confirm what has already been stated by (Dambra et al., 2023), that dynamic analysis marginally helps in detecting specific families that are harder to detect by static analysis. However, by also looking at numbers, all the emulation errors are also focused on those families as well. Thus, it is possible that these numbers would further improve with a better emulation or virtualization tool as back-end for the dynamic analysis module. We derive that adding a dynamic module at the end of a sequential pipeline for malware detection might not improve performances as much as expected. In particular, this module might increase the errors encountered at analysis time, which must be dealt with accordingly. Secondly, different from Dambra et al. which consider models with static and dynamic features concatenated together, dynamic analysis as a separate part of a detection pipeline does not increase the capabilities of the overall system.

True Positive Rate (TPR) of **non-calibrated** SLIFER divided by malware family inside in D_1 . Results in brackets are calculated considering detection errors as malware. They are considered benignware otherwise.

Architecture	Backdoor	Downloader	Grayw.	Miner	Ransomw.	Roguew.	Spyware	Virus	Worm
SLIFER No Dyn.									
SLIFER	0.97 (0.98)	0.97 (0.99)	0.93 (0.96)	1.0 (1.0)	0.97 (0.98)	0.90 (1.0)	0.94 (1.0)	0.99 (0.99)	0.99 (0.99)

Table 5

True Positive Rate (TPR) of **non-calibrated** SLIFER divided by malware family inside in D_2 . Results in brackets are calculated considering detection errors as malware. They are considered benignware otherwise.

Architecture	Backdoor	Coinminer	Dropper	Keylogger	Ransomw.	RAT	Trojan
SLIFER No Dyn.	0.99 (0.99)	0.97 (0.97)	0.83 (0.83)	0.43 (0.43)	0.95 (0.95)	0.98 (0.98)	0.99 (0.99)
SLIFER	0.99 (0.99)	0.97 (0.99)	0.83 (0.99)	0.52 (0.81)	0.97 (0.97)	0.98 (0.99)	0.99 (0.99)

Hence, we can answer **RQ2**, by stating the sequential architecture of SLIFER improves TPR within a low FPR regime than single models alone, but not thanks to the dynamic module.

Take-home message 2: SLIFER outperforms single models in terms of the considered metrics, by also reducing the number of pre-processing errors. We complement previous findings (Dambra et al., 2023) by highlighting the minimal increment in performance brought by dynamic analysis in binary classification.

5.3. SLIFER Performance After Calibration

Here we present the calibration process of SLIFER, and how it changes the performance of all the considered models. Performance on Validation Set. As described in Sect. 4, we perform an exhaustive grid search to select the best combination of decision thresholds characterizing SLIFER's models. We pick thresholds from three different sets of values, one for each ML module inside our pipeline. Then, we compute TPR, FPR and F1-score of SLIFER with a validation set. We adopt different splitting strategies to extract the latter from our data, and we chose the thresholds that maximise the F1-score of SLIFER, and we show results in Table 6. As the table suggests, there is no general improvement by varying the size of the validation set. Thus, we take the 50% splitting strategy since we can test the found thresholds combinations with a more representative and bigger test set even though the absolute winner in terms of F1-score is the 80% strategy. The optimal thresholds vary substantially from those determined at a 1% FPR on the original datasets of the models. MalConv threshold is increased from 0.5 to 0.76, GBDT-EMBER threshold is significantly decreased from 0.82 to 0.44 and Nebula threshold is lowered from 0.97 to 0.70. Hence, we can conclude that MalConv is mostly used by SLIFER to detect malware with high-confidence, leaving samples with lower score to GBDT-EMBER (whose threshold has been halved). Thanks to this calibration, we can select the same FPR for all the models in our analysis, to produce a fair comparison. Thus, we compute ROC curves

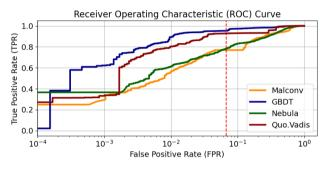


Figure 4: ROC curve of all the models under test. We take a decision threshold for each model fixing FPR at 6.7% as scored in the validation process, to have a fair comparison with SLIFER.

Table 6

Performance of SLIFER and optimal threshold computed on the validation set based on the best F1-Score. We report different splits of the union of \mathcal{D}_1 and \mathcal{D}_2 , and the correspondent best thresholds for MalConv, GBDT-EMBER, and Nebula.

Validation Split	TPR	FPR	F1-Score	\mathcal{T}_M	\mathcal{T}_{E}	\mathcal{T}_N
50%	0.962	0.067	0.955	0.76	0.44	0.70
60%	0.961	0.064	0.955	0.76	0.44	0.70
70%	0.960	0.067	0.953	0.76	0.50	0.70
80%	0.961	0.063	0.956	0.76	0.5	0.72

for the other models and stand-alone modules to find thresholds achieving the same FPR, as depicted in Fig. 4). In the remaining part of this subsection, we use found thresholds for all models and SLIFER to compare results in a calibrated and fair experimental setting.

Take-home message 3: All the detection thresholds of SLIFER can be fine-tuned on a validation set with a simple grid-search, substantially changing the behavior of each module differently than when used standalone.

Performance on Test Set. We now analyze results on the test set, dividing metrics by dataset as we did in Sect. 5.1. Results are reported in Table 7. We compare the calibrated SLIFER with other models, setting their thresholds to the same FPR value as reported by our pipeline. We can see that on \mathcal{D}_1 we have the same results as in the "non-calibrated" scenario, while on D_2 , our pipeline reports higher TPR and lower FPR. This results is mainly due to D_2 being more populated. Hence, the validation set contain more representative samples of each of the contained malware families. However, we can empirically state that calibrating with unbalanced datasets does not worsen results on the less present one while improving performance on the most prominent. After that, we report another effect of the calibration: on \mathcal{D}_2 , removing dynamic analysis has a bigger impact than before, since Nebula is part of the process of fine-tuning. As regards comparisons with single models, GBDT-EMBER confirms to be the best performing one, even at this FPR, and our pipeline performs slightly worse than it in terms of TPR but with lower FPR. The error rates on the test set indicate a significant number of samples that are impossible to analyze when emulation is part of the analysis (as with Nebula, Quo.Vadis, and integral SLIFER). On the contrary, we encounter fewer errors for GBDT-EMBER and SLIFER without dynamic analysis. As ultimate test, F1-Score follows the trends already discovered earlier in this Section as well as in Table 3 using stock thresholds. Therefore, these results are consistent with our earlier findings. Calibration highlights as well that the best error management policy is to consider analysis errors as benign to ensure a usable FPR.

Results on testset families. For the sake of completeness, we report TPR on the test set for each malware family, and we report results in Table 8 and Table 9. Results are substantially aligned with the non-calibrated SLIFER. The calibration process improves detection of some of the malware families (especially the ones belonging to D_2), like Dropper and Ransomware, while under-performing on the Rogueware family, belonging to D_1 .

Take-home message 4: The calibration of detection thresholds of SLIFER can lead to more accurate results and better robustness in general, but its impact is negligible.

5.4. Robustness Against Transfer Attacks

We now answer **RQ5** by testing the robustness of our architecture against adversarial EXEmples computed on GBDT-EMBER (with its "default" decision threshold at 1% FPR) and transferred again the SLIFER, and we show results of GAMMA section-injection and padding in Table 10 and Table 11 respectively. For the sake of clarity, we split this analysis into two paragraphs.

GAMMA Section Injection Attack. From the randomlysampled 1k malicious samples, GAMMA is able to produce 388 EXEmples that bypass GBDT-EMBER detection. We use this set to compute the robustness against transfer attacks

Table 7

Performance of **calibrated** single models and SLIFER. Results in brackets are calculated considering detection errors as malware. They are considered benignware otherwise. We report the True Positive Rate (TPR), the False Positive Rate (FPR), F1 Score (F1), and the Error Rate (ER).

		\mathcal{D}_1		
Model	TPR	FPR	F1	ER
Signatures	0.15	7.0×10 ⁻³	0.26	0%
MalConv	0.79	2.7×10^{-2}	0.87	0%
GBDT	0.96 (0.97)	5.0×10^{-2} (0.17)	0.96 (0.93)	5.6%
Nebula	0.36 (0.70)	6.0×10^{-2} (0.37)	0.51 (0.71)	35%
Quo.Vadis	0.87 (0.97)	4.9×10 ⁻² (0.29)	0.92 (0.89)	15%
SLIFER No Dyn.	0.94 (0.95)	2.3×10^{-2} (0.15)	0.96 (0.93)	5.5%
SLIFER	0.94 (0.98)	5.2×10 ⁻² (0.40)	0.95 (0.87)	16%
		\mathcal{D}_2		
Model	TPR	FPR	F1	ER
Signatures	0.35	9.6×10 ⁻³	0.51	0%
MalConv	0.76	5.7×10^{-2}	0.85	0%
GBDT	0.95 (0.95)	7.1 (7.2)×10 ⁻²	0.96 (0.96)	0.058%
Nebula	0.47 (0.92)	4.2×10^{-2} (0.25)	0.63 (0.89)	36%
Quo.Vadis	0.89 (0.93)	6.5×10 ⁻² (0.14)	0.93 (0.93)	4.7%
SLIFER No Dyn.	0.89 (0.89)	4.7 (4.8)×10 ⁻²	0.93 (0.93)	0.044%
SLIFER	0.92 (0.98)	6.1×10 ⁻² (0.27)	0.94 (0.92)	11%

of SLIFER with and without the dynamic module. Since we are interested also in the effect that signatures play in countering malware, we want to quantify how much they can be useful when dealing with adversarial EXEmples. Thus, we also add to the comparison a version of SLIFER where YARA pattern-matching is removed (SLIFER No Sign.). Lastly, to understand whether an attack that manipulate only the structure of a program might also affect a behavioral model, we also test the robustness of Nebula alone.

While all untainted malware samples are detected by SLIFER, with the exception of Nebula alone due to the high number of emulation errors, results of transfer evaluation highlight an evasive trend against all models. These suggest that GAMMA attack can evade the whole SLIFER, decreasing the Detection Rate by 14%. This is achieved also thanks to the policy we established of flagging samples as benignware in case of errors of the last dynamic module. As we can see from the ADR if we count errors as malware, we derive that the 7% of Adversarial EXEmples crashes the analysis, and the remaining 7% bypasses SLIFER without pre-processing errors. By looking at Nebula performances on these data, it is likely that roughly half of them are not detected at all, but also that some are, surprisingly, evading detection. This can be noticed by looking again at the results scored by Nebula: when considering errors as malware, there is a small drop of performance (3%) implying that those EXEmples do not crash the pipeline. By inspecting the results, we discovered that (i) some malware samples obtain a different score when emulated multiple times inside a single Speakeasy session, and (ii) GAMMA changes the output score of Nebula. We analyzed those reports, and we

True Positive Rate (TPR) of **calibrated** SLIFER divided by malware family inside in D_1 . Results in brackets are calculated considering detection errors as malware. They are considered benignware otherwise.

Architecture	Backdoor	Downloader	Grayw.	Miner	Ransomw.	Roguew.	Spyware	Virus	Worm
SLIFER No Dyn.	0.98 (0.98)	0.96 (0.98)	0.93 (0.93)	1.0 (1.0)	0.99 (0.99)	0.80 (0.80)	0.96 (0.96)	0.99 (0.99)	0.99 (0.99)
SLIFER	0.98 (0.99)	0.96 (0.99)	0.94 (0.97)	1.0 (1.0)	0.99 (1.0)	0.80 (1.0)	0.96 (1.0)	0.99 (1.0)	0.99 (0.99)

Table 9

True Positive Rate (TPR) of **calibrated** SLIFER divided by malware family inside in D_2 . Results in brackets are calculated considering detection errors as malware. They are considered benignware otherwise.

Architecture	Backdoor	Coinminer	Dropper	Keylogger	Ransomw.	RAT	Trojan
SLIFER No Dyn.	0.99 (0.99)	0.98 (0.98)	0.92 (0.92)	0.42 (0.42)	0.97 (0.97)	0.99 (0.99)	0.98 (0.99)
SLIFER	0.99 (0.99)	0.98 (0.99)	0.92 (1.0)	0.57 (0.87)	0.99 (0.99)	0.99 (1.0)	0.99 (0.99)

Table 10

Adversarial Detection Rate (ADR) of diverse architectures/model under **GAMMA Section Injection** attacks. We compare not manipulated malware samples and the same samples after manipulation (Adversarial EXEmples), considering **stock** and **calibrated** architecture/models. Results in brackets are calculated considering detection errors as malware. They are considered benignware otherwise.

Original Malwa	re Samples	Adversarial EXEmples				
	No Cal	ibration				
Architecture	DR	Architecture	ADR			
SLIFER	1.0 (1.0)	SLIFER	0.86 (0.93)			
SLIFER No Dyn.	1.0 (1.0)	SLIFER No Dyn.	0.76 (0.76)			
SLIFER No Sign.	1.0(1.0)	SLIFER No Sign.	0.71 (0.89)			
Nebula	0.47 (0.82)	Nebula	0.45 (0.79)			
	After Ca	llibration				
Architecture	DR	Architecture	ADR			
SLIFER	1.0 (1.0)	SLIFER	0.88 (0.95)			
SLIFER No Dyn.	1.0 (1.0)	SLIFER No Dyn.	0.81 (0.81)			
SLIFER No Sign.	1.0 (1.0)	SLIFER No Sign.	0.79 (0.93)			
Nebula	0.55 (0.90)	Nebula	0.55 (0.89)			

discovered that samples that invoke specific Windows APIs like:

- GetCurrentThreadId, and GetSystemTimeAsFileTime get different return values when evaluated multiple times, thus changing the score. These are likely used to detect the presence of dynamic analysis, impacting the reports of emulation as well;
- GetModuleFileNameW retrieves a different file name. It is likely that Speakeasy rename the file to analyze with its hash. Thus, the output report of the untainted malware and its adversarial EXEmple counterpart are different.

This analysis is not comprehensive, as it would need deeper reverse engineering of those samples, but, even if for few samples, we can conclude that also dynamic analysis is evaded by non-behavioral attacks, not strictly due to the effect of perturbations. Lastly, 5 samples that originally caused errors during emulation are now analyzed by Speakeasy after the manipulation. This result needs further investigation, but they bring evidence that dynamic analysis based on emulation can be weak and discontinuous not only against adversarial transfer attacks, but also to multiple evaluations of the same samples.

If we remove dynamic analysis from SLIFER (SLIFER No Dyn. in Table 10), we detect a drop of ADR by 10%, implying that such a module was indeed able to stop some of the incoming attacks. However, counter-intuitively, if we instead remove signatures (SLIFER No Sign.) and we keep dynamic analysis, we assist to a drop of ADR by 15% w.r.t. SLIFER. This means that, surprisingly, pattern-matching with YARA rules has a bigger impact on robustness than dynamic analysis itself. This relevant contribution of YARA rules is due to how the section injection manipulation works: while mixing together sections extracted from input data, it is likely that GAMMA creates some patterns that trigger YARA rules, contrary to the original PE. We notice that 20 samples evade the YARA module before GAMMA manipulation, but they are detected once perturbed. To better understand this result, we analyze a small subset of rules that are triggered by adversarial EXEmples, and we analyze them through expert domain knowledge. Through this study, we isolate culprits of such triggers:

- CryptoLocker_rule2: it triggers on meta-data component of PE file. For instance, manifest.xml appears many times after section injection, instead of appearing only once (like in any regular PE), triggers the rule as a consequence;
- AutoIT_Compiled: AutoIt is a rarely used scripting language for Windows¹¹, and it was found to be widely employed in malware crafting¹². This rule triggers whenever finds sections compiled by AutoIt. It happened that two sections were injected from a benign

¹¹ https://www.autoitscript.com/site/ 12

 $^{^{12} \}texttt{https://www.autoitscript.com/wiki/AutoIt_and_Malware}$

PE which has some AutoIt-compiled artifacts, and the rule was triggered;

- SUSP_NET_NAME_ConfuserEx: Confuser is a well-known packer for .NET apps,¹³ used to avoid reverse engineering proprietary code. However, this tool is used also by malware developers to obfuscate malicious code, and this rule blocks sections which manipulated with Confuser. In this case, some benign sections altered by Confuser were injected to craft the adversarial EXEmple;
- Windows_Trojan_Njrat_30f3c220: it appears that some benign program contained in D_2 , which is the dataset from which we extracted benignware for GAMMA, might not be actually legitimate. In this case, GAMMA injects a malicious payload that triggers the rule and prevents the adversarial EXEmple from being effective.

Thus, we can conclude that SLIFER is indeed robust against transfer adversarial EXEmples computed against its strongest component, but such robustness is achieved more by static signatures than dynamic analysis alone. Moreover, we report another interesting effect of adversarial manipulation on signatures: some rules include a filesize condition to fire. If a PE is larger than a preset size, the rule is not fired. While this condition can be useful to avoid false alarms, it prevents some rules from being fired against adversarial EXEmples. Injected sections can increase the size of the manipulated malware samples beyond the limits set by certain rules, effectively allowing them to evade signature detection.

Calibration has a positive effect on robustness, increasing SLIFER's ADR by 2%. As a side-effect, all the modules themselves exhibit an improved robustness, because the tuned thresholds contribute in blocking more adversarial EXEmples. In particular, the decrease of Nebula's threshold improves by 10% its ADR, increasing its impact.

GAMMA Padding Attack. From the same 1k malware considered for GAMMA section-injection, we compute 469 adversarial EXEmples with a padding manipulation, 81 more than GAMMA sections injection attack. This difference is because padding manipulation does not modify headers of malicious samples and GBDT-EMBER can be misled more easily. Indeed, EMBER features also consider the header of the PE, and padding manipulation can fool the computation of such features. While SLIFER can detect all the original malicious samples, also when removing YARA or Nebula from its architecture, the GAMMA Padding attack decreases the Detection Rate by 13% and by 11% with stock and optimal thresholds respectively. Similarly to what we have observed for GAMMA section-injection, the calibration increases the robustness. This is caused by the decrease of the decision threshold of GBDT-EMBER, requiring attackers to create adversarial EXEmples with higher confidence. Regarding dynamic analysis, we notice the same discontinuous behaviors of Speakeasy emulation and Nebula prediction. In

particular, we notice that Nebula attributes different scores to the original malware and its adversarial EXEmple counterpart. Also, two samples that originally crash emulation are correctly emulated after the attack. Another pattern that presents is the bigger contribution of YARA to ADR w.r.t. Nebula, particularly when we test stock decision thresholds. On the contrary, with calibration, Nebula has a greater impact than YARA, because its optimal threshold is lower. Contrary to sections injection attack, GAMMA padding can also succeed against YARA in two cases. We notice that two adversarial EXEmples are able to evade the first module, contrary to the original untainted malware. More precisely, the rules which fire before the padding manipulation are:

- SUSP_XORed_URL_In_EXE: as the name tells, detects a XORed URL in an executable. The PE that triggers this rule downloads a trojan inside a system's directory, by connecting to a XOR-obfuscated URL;
- SUSP_RANSOMWARE_Indicator_Jul20: this rules detects the presence of specific strings like DecryptFilesHere.txt or Decrypt.txt, which are correalated with ransomware activities;¹⁴
- win_gandcrab_auto: this rule aims detects specific instance of the *win.gandcrab* malware, by looking for particular strings (automatically selected from the disassembly of memory dumps and unpacked files, using a tool named "YARA-Signator").¹⁵

Another relevant pattern is that rules triggered by adversarial EXEmples are a subset of the ones triggered by original samples. Hence, it seems that padding prevents some rules from firing. With further investigation, we discover that also the three above-mentioned rules include a condition on the filesize as described in the analysis of GAMMA section-injection. However, GAMMA padding manipulation can heavily affect PE size and consequently, they can evade signatures module as well. Hence, YARA rules can be beneficial for robustness, as seen with GAMMA sections-injection attacks, but easily bypassed by adding content if they present a limit on the file size.

Take-home message 5: SLIFER can withstand adversarial transfer attacks, but the effect of dynamic analysis is counter-intuitively marginal. Attacks can trigger YARA rules that were not predictive against the original untainted samples, since GAMMA introduces artifacts. Also, some rules are disabled by the attack, due to constraints on filesize which are now violated by attacks.

5.5. Computation Times Comparison

We now analyze the classification times of all the modules and models tested, also considering the calibrated SLIFER, and we report our findings in Table 12 to answer

¹³ https://github.com/yck1509/ConfuserEx

¹⁴https://securelist.com/lazarus-on-the-hunt-for-big-game/97757/ ¹⁵https://malpedia.caad.fkie.fraunhofer.de/details/win.gandcrab

Adversarial Detection Rate (ADR) of diverse architectures/model under **GAMMA Padding** attacks. We compare not manipulated malware samples and the same samples after manipulation (Adversarial EXEmples), considering **stock** and **calibrated** architecture/models. Results in brackets are calculated considering detection errors as malware. They are considered benignware otherwise.

Original Malwa	re Samples	Adversarial E>	<i>KEmples</i>
	No Cal	ibration	
Architecture	DR	Architecture	ADR
SLIFER	1.0	SLIFER	0.87 (0.95)
SLIFER No Dyn.	1.0	SLIFER No Dyn.	0.80 (0.80)
SLIFER No Sign.	1.0	SLIFER No Sign.	0.77 (0.94)
Nebula	0.45 (0.81)	Nebula	0.44 (0.80)
	After Ca	libration	
Architecture	DR	Architecture	ADR
SLIFER	1.0	SLIFER	0.89 (0.95)
SLIFER No Dyn.	1.0	SLIFER No Dyn.	0.80 (0.80)
SLIFER No Sign.	1.0	SLIFER No Sign.	0.81 (0.94)
Nebula	0.52 (0.88)	Nebula	0.54 (0.89)

RQ6. We measure MDT for malware and benignware separately on both \mathcal{D}_1 , and \mathcal{D}_2 , as explained in Sect. 5, including the standard deviation of each measurement as well. In general, we can see a difference between times computed for malware (first column) and benignware (second column). This discrepancy is mainly attributed to the larger dimension of the benignware in terms of bytes and content included in programs, thus slowing down all the compared techniques. As expected, signatures and static models are the fastest techniques, with MalConv being the best one, followed by YARA pattern-matching and GBDT-EMBER. Intuitively, MalConv does not pre-process input samples, and it just uses their first 1MB to compute predictions without relying on feature extractors. On the contrary, while pattern-matching is indeed fast, it is slowed down by the length of the file to analyze, requiring different amounts of computations for smaller and larger programs. Lastly, GBDT-EMBER is two orders of magnitude slower than MalConv due to the heavy EMBER feature extraction phase. Unsurprisingly, hybrid and dynamic analysis with Quo.Vadis and Nebula requires a non-negligible amount of seconds due to emulation. On the contrary, even if built on top of many components, SLIFER rivals GBDT-EMBER when analysing malware. Since computations are halted at first detection, SLIFER cuts the heavy feature-extraction phase when possible. On the contrary, since benign samples must traverse all the pipeline, we report a slightly higher required time to analyze benignware, mostly due to the emulation step. Thus, we can conclude that the overhead induced by SLIFER is negligible w.r.t. both static and dynamic analysis alone. However, on calibrated SLIFER, we highlight that, on average, samples require more time to be analyzed on average. Since MalConv decision threshold increases, more malicious samples are

Table 12

Mean Detection Time (MDT) of each module or architecture testes, separately computed for malware and benignware subsets of the original datasets.

Architecture / Module	MDT _m (s)	MDT_{g} (s)					
Signatures	$2.9\pm6.8\times10^{-2}$	$6.5 \pm 18 \times 10^{-2}$					
MalConv	$8.9 \pm 20 \times 10^{-3}$	$6.5 \pm 3.1 \times 10^{-3}$					
GBDT	$1.5 \pm 4.0 \times 10^{-1}$	$2.2 \pm 6.4 \times 10^{-1}$					
Nebula	2.4 ± 16	3.0 ± 14					
Quo.Vadis	2.2 ± 8.0	6.0 ± 18					
No Calibration							
SLIFER No Dyn.	$1.1 \pm 3.6 \times 10^{-1}$	$3.4 \pm 8.4 \times 10^{-1}$					
SLIFER	$2.0\pm11\times10^{-1}$	6.3 ± 19					
After Calibration							
SLIFER No Dyn.	$1.2 \pm 3.4 \times 10^{-1}$	$3.9 \pm 9.7 \times 10^{-1}$					
SLIFER	$2.3\pm14\times10^{-1}$	6.6 ± 19					

sent to the next modules. At the same time, due to the reduction of false positives, more benignware do not trigger false alarms and they are analyzed by all the components of SLIFER. Together, these two facts lead to an increase in the average analysis time, both for benign and malicious samples.

Take-home message 6: Classification times strongly depend on the size of files, and the presence of emulation. The architecture of SLIFER does not introduce noticeable overheads while keeping all types of analyzes in one place. However, calibration induces a slightly-higher analysis time, due to the change of which module detect which malware.

6. Related Work

After the establishment of Machine Learning models in the malware analysis domain, academic research has concentrated on analyzing ML models for malware detection, introducing numerous architectures for Machine Learningbased malware detectors that utilize signatures, static features, dynamic features, or a combination of them, known as hybrid analysis Gibert et al. (2020); Ye, Li, Adjeroh and Iyengar (2017). Our work can be labeled as the latter, which complements the information retrieved from static analysis with behavioral aspects retrieved during dynamic analysis. While our work focuses on sequential analysis, which keeps each analysis separate by submitting samples to different classifiers (each trained on distinct features) in a step-by-step sequence, previous work considered mixing both static and dynamic features mainly in two ways. Early fusion strategy merges all the features before training a single classifier. Instead, in late fusion strategy, separate classifiers for each family of features are trained and then the results are combined in a single score. We summarize in Table 13 a pool of the most relevant works that studied how to combine features from different malware analyzes,

by annotating each work with the applied hybrid analysis employed (early fusion, late fusion or sequential), the source of the selected features (from malware signatures, static or dynamic analysis) and we report the analysis presented to assess the quality of the described architectures. For this last column, we report keywords for brevity and readability.

As already mentioned in this work, with Quo. Vadis, Trizna (2022) developed a deep learning model architecture that analyze separately static and dynamic features and then merges results with a single meta-model through late fusion. Yen, Chen, Guo and Chen (2019) mix several features computed from both static and dynamic analysis to build early fusion models, late fusion models, and then a mixed fusion neural network. Also Ma, Biao, Yang and Jiang (2016) use an ensemble of different classifiers to perform a hybrid analysis building training models with separate feature sets made coupling static and dynamic analysis telemetry. Shijo and Salim (2015) document a way to construct a feature vector leveraging data from static and dynamic analysis techniques and processed by a single ML model. Han, Xue, Wang, Huang, Kong and Mao (2019a) and Han, Xue, Wang, Liu and Kong (2019b) tested different ML models in malware detection and classification tasks, merging static and dynamic features, and training models directly with the whole set of mixed features. The same approach is described by Kumar, Mukhopadhyay, Gupta, Handa and K. Shukla (2019), which also report an interesting analysis on virtualization times: they study how accuracy varies adjusting the run time of samples in a sandbox. All these works apply the so-called early fusion strategy, and experiments report an improvement in accuracy using both families of features. Ngo, Truong-Huu, Rabadi, Loo and Teo (2023) tackled the problem of feature fusion with Transfer Learning and Knowledge Distillation (KD): a large teacher model was trained on aggregated static and dynamic features and a small student model only on static features. Then the knowledge of the rich "behavior-aware" model is transferred to the faster small model to perform classification. Similarly to our work, this approach aims at reducing detection delays caused by dynamic analysis: indeed, after the training effort of the teacher model including behavioral features, this knowledge is only transferred to the student model, which computes only static features to perform classification.

Different from most of the works mentioned before, we also focus on evaluating the robustness of SLIFER to adversarial EXEmples, analyzing the contribution of dynamic model and signatures on ADR; moreover, we present two different policies for impossible-to-analyze samples, while in literature they are discarded or they are not the object of interest for any further analysis. Moreover, as highlighted by Table 13, as far as we know, we are the first to analyze a sequential technique that chains together different kinds of analysis, considering error-handling, robustness, and calibration of those modules.

7. Limitations

We now evaluate the limitations of our work, by discussing whether to handle them or their irrelevance.

SLIFER Model Training. Our pipeline's architecture is composed of pre-trained objects on different datasets. The scope of our work is not to build a new model to optimize a common loss function, training the whole pipeline on the same dataset. Still, we want to highlight the performances of a sequence of ML models in detecting malware, adding signatures to static and dynamic analysis, similarly to industrial architectures, analysing the contributions of each module. Building a single model which can analyze different features without relying on feature fusion as Quo.Vadis (Trizna, 2022) is a non-trivial problem out of the scope of this work. SLIFER Calibration. In this work, we leverage pre-trained models and we propose a tentative fine-calibration of decision thresholds. In doing so, we perform an exhaustive grid search with different values models' thresholds inside SLIFER. As mentioned above, we do not have a common loss function to minimize in an end-to-end learning process, and this does not let us perform a proper cross-validation or other fine-tuning techniques.

Temporal Analysis. We do not perform a systematic temporal analysis, looking at performance decreases, and submitting new documented future data. In literature, we find strategies to overcome temporal bias avoiding the so-called concept drift problem (Pendlebury, Pierazzi, Jordaney, Kinder and Cavallaro, 2019), i.e. the obsolescence of ML models trained on past data at test-time with an unseen dataset caused by the decay of i.i.d (independent and identically distributed) assumption on data. However, MalConv and GBDT are trained on samples up to 2018, while Nebula training data is collected in January 2022, and D_2 was collected in April 2022: this means that our evaluation can be still treated as realistic. Also, \mathcal{D}_1 is strongly imbalanced in terms of malware families, as frequently happens in a realworld scenario. Also, we do not have precise timestamps of this collection and we do not use it to make conclusions on temporal analysis.

Evaluation of Analysis Errors. In our analysis, we report that labeling errors as benign helps reduce FPR, as demonstrated by experimental work. However, in a real-world scenario this could be harmful since an error can bypass SLIFER's detection in its actual configuration. While in this work we propose a first basic policy of error handling, we discuss more fine-grained solutions in Sect. 8.

Dynamic Analysis on Virtualization. Nebula model is trained on reports generated through Speakeasy (Mandiant. Speakeasy: portable, modular, binary emulator designed to emulate Windows kernel and user mode malware), that is an emulation tool. We see limitations in PE emulation, especially in reliability, as assessed by our experimental work. Virtualizing a huge amount of PE as done for the Speakeasy dataset (Trizna, 2022) needs time and a well-settled environment and it is out of our purpose, which is testing available ML models for dynamic analysis inside a sequential pipeline.

Overview of Related Works described in Sect. 6. We describe the type of hybrid analysis methodology employed, the sources of features and malware characteristics used to construct the dataset. We also provide the keywords for the analyzes performed in the experimental evaluation to test the proposed architectures.

	Methodology			Malware Analysis Type			Discussed Analysis
Work	Early Fusion	Late Fusion	Sequential	Signatures	Static	Dynamic	Keywords
Trizna (2022)		1			1	1	Performance, Robustness
Yen et al. (2019)	1	1			1	1	Performance
Shijo and Salim (2015)	1				1	1	Performance
Ma et al. (2016)		1			1	1	Performance
Han et al. (2019a)	1				1	1	Performance
Han et al. (2019b)	1				1	1	Performance
Kumar et al. (2019)	1			1	1	1	Performance, Detection Times, Virtualization Times
Ngo et al. (2023)	1				1	1	Performance, Detection Times
SLIFER			1	1	1	1	Performance, Error Handling, Robustness, Model Calibration, Detection Times

End-to-End Adaptive Attacks. We perform transfer attacks targeting only GBDT, namely the best-performing one. Attacks on ML models trained on static features are well implemented and documented (Demetrio et al., 2021a). However, while the evasion of dynamic analysis is a wide and well-known problem (Afianian, Niksefat, Sadeghiyan and Baptiste, 2019), currently no open source code has been released to re-evaluate previously-proposed techniques. As far as we know, there is only one attack that has been proposed by (Rosenberg et al., 2018), but it is not replicable since no code has been provided. Moreover, we do not customise GAMMA to avoid including any artifact detected by YARA rules. However, our goal for this paper is the empirical analysis of malware pipelines that resembles industry settings, without delving into adversarial robustness, as this would require a deeper investigation on its own, as well as developing novel or re-implementing attacks.

8. Conclusions

In this work, we are the first to study the behavior of sequential malware detection pipelines in terms of performance, resilience to errors, and robustness. To do so, we develop SLIFER, a Windows malware detector pipeline, that sequentially puts together static and dynamic analysis, leveraging pattern-matching with YARA and state-of-the-art machine learning models for malware detection. We build an architecture that mimics industrial solutions, testing its performances compared to hybrid approaches, proposing policies to handle analysis errors, and analysing its robustness against adversarial EXEmples. We highlight interesting findings remarked by our experimental work: SLIFER proves to outperform state-of-the-art models designed for static, dynamic, or hybrid analysis, keeping the highest TPR with low FPR. Moreover, it proves faster detection times of malicious PEs as compared to models leveraging dynamic analysis; in achieving this, our proposed architecture does not discard any input sample and propagates detection errors until the end of the pipeline, and labeling impossible-toanalyze samples as benign proves to be the best policy to

provide less false alarms. Moreover, we present a simple way to calibrate decision thresholds of a series of pre-trained models, performing an exhaustive grid search on a validation set. We state that the calibration effort can bring advantages in terms of TPR and FPR in most scenarios, minimally sacrificing fast detection times. SLIFER exhibits robustness against adversarial transfer attacks, also surprisingly demonstrates that GAMMA section-injection is detected more by YARA rules than by dynamic analysis, whose integrity is mined by small changes in the sample structure that are reflected in the emulation report. Overall, we report the small contribution of emulation-based dynamic analysis to accuracy and robustness, besides the computational burden that is required. This proves of the effectiveness of our choice to use that kind of analysis only when required and as the last resort. Lastly, we underline the benefits of calibration on robustness, highlighting how SLIFER blocks more adversarial EXEmples generated with section injection and padding thanks to the tuning of the thresholds of the pre-built GBDT-EMBER, MalConv, and Nebula.

Future Work. As mentioned in Sect. 7, we did not learn all the parameters of the components of SLIFER, but rather we leveraged pre-trained models. However, we believe that it is possible to formalize an algorithm that wraps all modules, whose parameters can be learned within a single minimization by also keeping static and dynamic analyzes separated. In addition, we want to improve the calibration mechanism, including other parameters in the grid, or other metrics to compute on the validation set, such as the detection time. Or, after finding a process to perform end-to-end training, we can perform proper cross-validation or other fine-tuning techniques. We would want to improve the empirical error handling technique we deployed, by considering two alternatives. The first one considers relying on end-to-end models like MalConv as they are error-proof due to the lacking of feature extraction process. Hence, we could design an ensemble of end-to-end learners to give a more accurate decision on impossible-to-analyze samples. Thus, if further components of the pipeline would get an error, the decision

would be taken by this ensamble instead. Connected to this solution, a second alternative is to implement conformal prediction (Vovk, Gammerman and Shafer, 2005; Shafer and Vovk, 2008). Error-proof models can be tuned using a conformal prediction framework (Angelopoulos, Bates et al., 2023) to know when (at which probability threshold) such models are certain in labeling a sample as benign, thus reducing the numbers of later errors. Also, another future investigation will take into account the difference between emulation and virtualization. In particular, we will train the dynamic analysis module on virtualization reports collected from a training PE dataset, and we will investigate the difference in both performance and overhead. As regards end-to-end attacks, we plan on developing novel adversarial attacks suited to evade end-to-end malware pipelines like SLIFER, thus trying to deceive both malware signatures and dynamic modules.

Acknowledgments

Andrea Ponte acknowledges the support of Rina Consulting S.p.A. to his doctoral scholarship and research work. This work was partially supported by projects SERICS (PE00000014) and FAIR (PE00000013) under the NRRP MUR program funded by the EU - NGEU.

References

- Afianian, A., Niksefat, S., Sadeghiyan, B., Baptiste, D., 2019. Malware dynamic analysis evasion techniques: A survey. ACM Computing Surveys (CSUR) 52, 1–28.
- Anderson, H.S., Kharkar, A., Filar, B., Roth, P., 2017. Evading machine learning malware detection. black Hat 2017, 1–6.
- Anderson, H.S., Roth, P., 2018. Ember: an open dataset for training static pe malware machine learning models. arXiv preprint arXiv:1804.04637
- Angelopoulos, A.N., Bates, S., et al., 2023. Conformal prediction: A gentle introduction. Foundations and Trends® in Machine Learning 16, 494– 591.
- Avira, 2017. Nightvision using machine learning to defeat malware. URL: https://www.webassetscdn.com/avira/prod/cache-buster-1598423379/ assets/oem.avira.com/resources/to%20delete/whitepaper_NightVision_ EN_20170704.pdf. accessed: April 2024.
- Biggio, B., Corona, I., Maiorca, D., Nelson, B., Šrndić, N., Laskov, P., Giacinto, G., Roli, F., 2013. Evasion attacks against machine learning at test time, in: Machine Learning and Knowledge Discovery in Databases: European Conference, ECML PKDD 2013, Prague, Czech Republic, September 23-27, 2013, Proceedings, Part III 13, Springer. pp. 387–402.
- Biggio, B., Roli, F., 2018. Wild patterns: Ten years after the rise of adversarial machine learning, in: Proceedings of the 2018 ACM SIGSAC Conference on Computer and Communications Security, pp. 2154– 2156.
- Dambra, S., Han, Y., Aonzo, S., Kotzias, P., Vitale, A., Caballero, J., Balzarotti, D., Bilge, L., 2023. Decoding the secrets of machine learning in malware classification: A deep dive into datasets, feature extraction, and model performance, in: Proceedings of the 2023 ACM SIGSAC Conference on Computer and Communications Security, pp. 60–74.
- Demetrio, L., Biggio, B., 2021. secml-malware: A python library for adversarial robustness evaluation of windows malware classifiers. arXiv:2104.12848.
- Demetrio, L., Biggio, B., Lagorio, G., Roli, F., Armando, A., 2021a. Functionality-preserving black-box optimization of adversarial windows malware. IEEE Transactions on Information Forensics and Security 16, 3469–3478.

- Demetrio, L., Coull, S.E., Biggio, B., Lagorio, G., Armando, A., Roli, F., 2021b. Adversarial exemples: A survey and experimental evaluation of practical attacks on machine learning for windows malware detection. ACM Transactions on Privacy and Security (TOPS) 24, 1–31.
- ESET Technology, 2017. The multilayered approach and its effectiveness. URL: https://www.eset.com/fileadmin/ESET/US/docs/about/ ESET-Technology-Whitepaper.pdf. accessed: April 2024.
- Gibert, D., Mateu, C., Planes, J., 2020. The rise of machine learning for detection and classification of malware: Research developments, trends and challenges. Journal of Network and Computer Applications 153, 102526.
- Han, W., Xue, J., Wang, Y., Huang, L., Kong, Z., Mao, L., 2019a. Maldae: Detecting and explaining malware based on correlation and fusion of static and dynamic characteristics. computers & security 83, 208–233.
- Han, W., Xue, J., Wang, Y., Liu, Z., Kong, Z., 2019b. Malinsight: A systematic profiling based malware detection framework. Journal of Network and Computer Applications 125, 236–250.
- Hershberger, J., 2023. The hidden costs of false positive security alerts. URL: https://www.intrusion.com/blog/ the-hidden-costs-of-false-positive-security-alerts/. accessed: April 2024.
- Jindal, C., Salls, C., Aghakhani, H., Long, K., Kruegel, C., Vigna, G., 2019. Neurlux: dynamic malware analysis without feature engineering, in: Proceedings of the 35th Annual Computer Security Applications Conference, pp. 444–455.
- Kaspersky, 2021. Machine learning for malware detection. URL: https://media.kaspersky.com/en/enterprise-security/ Kaspersky-Lab-Whitepaper-Machine-Learning.pdf. accessed: April 2024.
- Kubovič, O., 2017. False positives can be more costly than malware infection. URL: https://www.welivesecurity.com/2017/05/09/ false-positives-can-costly-malware-infection/. accessed: April 2024.
- Kumar, N., Mukhopadhyay, S., Gupta, M., Handa, A., K. Shukla, S., 2019. Malware classification using early stage behavioral analysis, in: 2019 14th Asia Joint Conference on Information Security (AsiaJCIS), pp. 16– 23. doi:10.1109/AsiaJCIS.2019.00-10.
- Lucas, K., Sharif, M., Bauer, L., Reiter, M.K., Shintre, S., 2021. Malware makeover: Breaking ml-based static analysis by modifying executable bytes, in: Proceedings of the 2021 ACM Asia Conference on Computer and Communications Security, pp. 744–758.
- Ma, X., Biao, Q., Yang, W., Jiang, J., 2016. Using multi-features to reduce false positive in malware classification, in: 2016 IEEE Information Technology, Networking, Electronic and Automation Control Conference, IEEE. pp. 361–365.
- Mandiant. Speakeasy: portable, modular, binary emulator designed to emulate Windows kernel and user mode malware, 2022. https://github. com/mandiant/speakeasy.
- Microsoft, 2017. Evolution of malware prevention. URL: https://info.microsoft.com/rs/157-GQE-382/images/Windows%2010% 20Security%20Whitepaper.pdf. accessed: April 2024.
- Ngo, M.V., Truong-Huu, T., Rabadi, D., Loo, J.Y., Teo, S.G., 2023. Fast and efficient malware detection with joint static and dynamic features through transfer learning, in: International Conference on Applied Cryptography and Network Security, Springer. pp. 503–531.
- Pendlebury, F., Pierazzi, F., Jordaney, R., Kinder, J., Cavallaro, L., 2019. {TESSERACT}: Eliminating experimental bias in malware classification across space and time, in: 28th USENIX security symposium (USENIX Security 19), pp. 729–746.
- Radford, A., Narasimhan, K., Salimans, T., Sutskever, I., et al., 2018. Improving language understanding by generative pre-training.
- Raff, E., Barker, J., Sylvester, J., Brandon, R., Catanzaro, B., Nicholas, C.K., 2018. Malware detection by eating a whole exe, in: Workshops at the thirty-second AAAI conference on artificial intelligence.
- Raff, E., Filar, B., Holt, J., 2020. Getting passive aggressive about false positives: patching deployed malware detectors, in: 2020 International Conference on Data Mining Workshops (ICDMW), IEEE. pp. 506–515.
- Rosenberg, I., Shabtai, A., Rokach, L., Elovici, Y., 2018. Generic blackbox end-to-end attack against state of the art api call based malware

classifiers, in: Research in Attacks, Intrusions, and Defenses: 21st International Symposium, RAID 2018, Heraklion, Crete, Greece, September 10-12, 2018, Proceedings 21, Springer. pp. 490–510.

- Saxe, J., Berlin, K., 2015. Deep neural network based malware detection using two dimensional binary program features, in: 2015 10th international conference on malicious and unwanted software (MALWARE), IEEE. pp. 11–20.
- Shafer, G., Vovk, V., 2008. A tutorial on conformal prediction. Journal of Machine Learning Research 9.
- Shijo, P., Salim, A., 2015. Integrated static and dynamic analysis for malware detection. Procedia Computer Science 46, 804–811.
- The FLARE Team, 2020. capa, a tool to identify capabilities in programs and sandbox traces. URL: https://github.com/mandiant/capa. accessed: April 2024.
- Trizna, D., 2022. Quo vadis: Hybrid machine learning meta-model based on contextual and behavioral malware representations, in: Proceedings of the 15th ACM Workshop on Artificial Intelligence and Security, pp. 127–136.
- Trizna, D., Demetrio, L., Biggio, B., Roli, F., 2024. Nebula: Self-attention for dynamic malware analysis. IEEE Transactions on Information Forensics and Security.
- Vovk, V., Gammerman, A., Shafer, G., 2005. Algorithmic learning in a random world. volume 29. Springer.
- Wiyatno, R.R., Xu, A., Dia, O., De Berker, A., 2019. Adversarial examples in modern machine learning: A review. arXiv preprint arXiv:1911.05268

Yara-Rules, 2019. rules. https://github.com/Yara-Rules/rules/tree/ master/malware. Accessed: November 2023.

- Ye, Y., Li, T., Adjeroh, D., Iyengar, S.S., 2017. A survey on malware detection using data mining techniques. ACM Computing Surveys (CSUR) 50, 1–40.
- Yen, Y.S., Chen, Z.W., Guo, Y.R., Chen, M.C., 2019. Integration of static and dynamic analysis for malware family classification with composite neural network. arXiv preprint arXiv:1912.11249.
- Yuan, X., He, P., Zhu, Q., Li, X., 2019. Adversarial examples: Attacks and defenses for deep learning. IEEE Transactions on Neural Networks and Learning Systems 30, 2805–2824. doi:10.1109/TNNLS.2018.2886017.