

Yiming Liang<sup>1,2,8\*</sup> Ge Zhang<sup>3,5,6\*</sup> Xingwei Qu<sup>4,5,6\*</sup> Tianyu Zheng<sup>5,6\*</sup> Jiawei Guo<sup>5,6</sup> Xinrun Du<sup>5,6</sup> Zhenzhu Yang<sup>5</sup> Jiaheng Liu<sup>5</sup> Chenghua Lin<sup>4</sup> Lei Ma<sup>7,8</sup> Wenhao Huang<sup>6†</sup> Jiajun Zhang<sup>1,2†</sup> 

<sup>1</sup>School of Artificial Intelligence, University of Chinese Academy of Sciences

<sup>2</sup>Institute of Automation, Chinese Academy of Sciences, <sup>3</sup>University of Waterloo

<sup>4</sup>The University of Manchester, <sup>5</sup>M-A-P, <sup>6</sup>01.ai, <sup>7</sup>Peking University, <sup>8</sup>BAAI

# **Abstract**

Large Language Models (LLMs) have achieved significant advancements, however, the common learning paradigm treats LLMs as passive information repositories, neglecting their potential for active learning and alignment. Some approaches train LLMs using their own generated synthetic data, exploring the possibility of active alignment. However, there is still a huge gap between these one-time alignment methods and the continuous automatic alignment of humans. In this paper, we introduce I-SHEEP, an Iterative Self-EnHancEmEnt Paradigm. This human-like paradigm enables LLMs to iteratively self-improve even in low-resource scenarios. Compared to the one-time alignment method Dromedary (Sun et al., 2023b), which refers to the first iteration in this paper, I-SHEEP can significantly enhance capacities on both Qwen and Llama models. I-SHEEP achieves a maximum relative improvement of 78.2% in the Alpaca Eval, 24.0% in the MT Bench, and an absolute increase of 8.88% in the IFEval accuracy over subsequent iterations in Qwen-1.5 72B model. Additionally, I-SHEEP surpasses the base model in various standard benchmark generation tasks, achieving an average improvement of 24.77% in code generation tasks, 12.04% in TrivialQA, and 20.29% in SQuAD. We also provide new insights based on the experiment results. Our code, datasets, and models are available at https://anonymous.4open.science/r/SHEEP/.

### 1 Introduction

Early studies improve model performance using human-labeled data, but the high cost of labeling limits scalability (Zhou et al., 2024; Zheng et al., 2024b). Some methods use powerful models to synthesize data, thereby improving student models (Taori et al., 2023; Xu et al., 2024b). However,

these methods face performance ceilings and indirectly depend on strong models' reliance on human-labeled signals (Li et al., 2023b). Additionally, they often treat models as passive information repositories, overlooking the models' ability to actively align. Other methods focus on the active alignment capabilities of LLMs, enhancing them through self-generated data. Nevertheless, these approaches typically rely on substantial external signals or tools, such as raw text (Li et al., 2023b), retrieval-augmented generation (RAG) (Asai et al., 2023), feedback from strong models (Lee et al., 2024), and high-quality questions (Huang et al., 2022; Wang et al., 2024), to achieve self-improvement.

Recently, some approaches explore the active alignment capabilities of LLMs in low-resource scenarios, aiming for models to self-improve with minimal reliance on external signals (Wang et al., 2022b; Sun et al., 2023b,a). For example, Self-Instruct (Wang et al., 2022b) prompts the model to generate instructions using a seed dataset containing only 175 human-labeled instruction pairs, achieving self-alignment. Dromedary (Sun et al., 2023b) uses 16 manually crafted principles to guide LLMs in generating instruction pair data, enhancing the quality of synthesized data. However, these methods are typically one-time alignment approaches, showing significant gaps compared to the continuous and automatic alignment that humans perform in varying environments. In this paper, we explore leveraging the model's internal metacognitive self-assessment to enable multi-round iterative self-improvement in low-resource settings, similar to human processes.

Educational research suggests that metacognitive self-assessment plays a vital role in continuous alignment, helping students reflect on their knowledge and skills, manage cognitive resources, and improve their performance (Yan et al., 2023). Inspired by this perspective, we introduce I-SHEEP, a human-like paradigm that enables LLMs to iter-

<sup>\*</sup> Equal contribution.

<sup>†</sup> Corresponding authors.

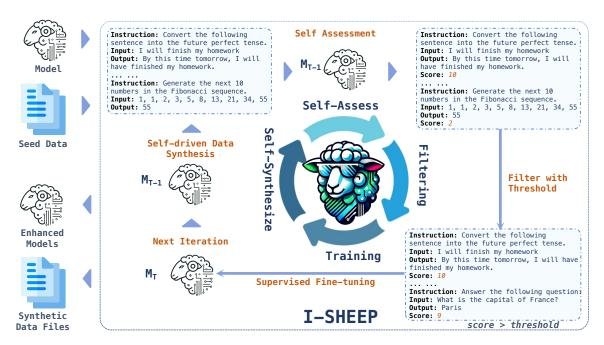


Figure 1: Pipeline of I-SHEEP. The I-SHEEP framework takes the base model and small seed dataset as input, aligns the base model iteratively from scratch independently, and finally obtains the self-enhanced models and high-quality synthetic datasets. The I-SHEEP framework consists of four main components: the self-synthesize process generates instruction-pair data, the self-assessment assesses the quality of the resulting data, the filtering component filters out low-quality data based on self-assessment, and the training component integrates the high-quality data into the base model.

atively self-improve in low-resource settings. As shown in Figure 1, I-SHEEP begins with seed data and leverages the understanding and generation capabilities of LLMs to create additional instruction pairs. We then perform self-assessment, allowing LLMs to monitor and assess their learning process. By filtering out incorrect cognitions and retaining accurate ones, LLMs can self-improve by aligning themselves with these correct cognitions. Through an iterative process, LLMs can continuously self-align, relying solely on their internal knowledge.

The main contributions can be summarized as follows: (1) We introduce I-SHEEP, which aims to explore the potential of LLMs to iteratively self-improve in low-resource scenarios. I-SHEEP incorporates metacognitive self-assessment to monitor and manage the learning process of LLMs, enabling iterative self-improvement. (2) We analyze the factors that influence the continuous improvement potential of LLMs. Our experiments show that the self-improvement ability of LLMs is influenced by their inherent capabilities and metacognitive levels, and varies with model size and metacognitive capacity. (3) We validate the effectiveness and efficiency of the I-SHEEP framework through experiments. Even in low-resource scenarios, I-SHEEP significantly improves the performance of LLMs on various chat benchmarks and standard benchmarks through multiple iterations.

# 2 Related Work

### 2.1 Automatic Data Selection

Zhou et al.; Bai et al. emphasize that dataset quality outweighs quantity during the instruction fine-tuning stage. As a result, some studies on instruction data selection have emerged, focusing on identifying high-quality subsets from candidate datasets(Li et al., 2023a; Du et al., 2023; Liu et al., 2023; Li et al., 2024; Ge et al., 2024; Xia et al., 2024). These methods aim to improve the model performance, accelerate the training process, and facilitate data-efficient alignment. Li et al. introduce an Instruction-Following Difficulty (IFD) metric and use it to select the top 5% of data for finetuning models. The filtering phase in the I-SHEEP framework does not rely on predefined metrics, external models, or human assistance, and is orthogonal to existing selection methods.

### 2.2 Synthetic Data for Improving Model

Generating synthetic data refers to using the powerful generative capabilities of LLMs to create new data that simulates potential real-world scenarios, reducing the need for costly manual labeling. Some methods use the model's self-generated data to improve itself (Wang et al., 2022b; Sun et al., 2023b,a; Yehudai et al., 2024). Other methods leverage powerful closed models to generate synthetic data, enhancing the capabilities of open-source models (Taori et al., 2023; Chiang et al., 2023; Xu et al., 2023a; Yu et al., 2023; Wei et al., 2023). In addition to generating complete instruction-output pairs, some methods collect existing raw data and synthesize corresponding questions or answers to create supervised data for improving the model (Huang et al., 2022; Li et al., 2023b; Zheng et al., 2024b; Mitra et al., 2024; Wang et al., 2022a; Asai et al., 2023). Some methods begin with instructionoutput pairs, generating feedback or refining answers to improve data quality and enhance the model's reasoning capabilities.(Lu et al., 2023; Li and He, 2024; Gou et al., 2023). The I-SHEEP framework evolves from the aforementioned static, one-time improvement paradigm to a dynamic, continuous self-enhancement process.

### 2.3 Iterative Enhancement for LLMs

There are several approaches to iterative enhancement that rely on the help of strong models or external tools (Chen et al., 2024, 2023; Lu et al., 2023; Gao et al., 2023; Lee et al., 2024). IterAlign (Chen et al., 2024) employs strong models like GPT-4 and Claude2 to detect and correct errors in responses from base LLMs and give the corresponding constitution for improving the safety of LLMs. These methods in iterative enhancement typically depend on strong models or external tools to guarantee ongoing model optimization and avoid model collapse. In addition, some methods explore iterative enhancement in the RLHF phase to continuously align the model with human preference (Yuan et al., 2024; Liu et al., 2024; Pang et al., 2024; Xu et al., 2024a, 2023b; Wu et al., 2024; Wang et al., 2024). These iterative RLHF methods start with the aligned model, while we focus on the base model continuous self-alignment from scratch.

# 3 Methodology

# 3.1 Self-Driven Data Synthesis

Self Instruct (Wang et al., 2022b) leverages an offthe-shelf large language model (LLM) for the generation of synthetic data. The approach starts with a small set of 175 prompts, known as the seed task pool, leveraging the model's powerful understanding and generative capabilities to generate a broader range of prompts and responses. This section elaborates on the Self-Driven Data Synthesis process from two perspectives: Instruction generation and response generation. For ease and consistency in data creation, we utilize a standardized instruction format introduced by Alpaca (Taori et al., 2023), enabling the direct generation of instructions along with their corresponding potential inputs.

**Instruction generation.** Having some prompts from the seed dataset  $D^s$  and the meta-prompt  $p^{meta}$  from Alpaca (Taori et al., 2023). The process that model M generating new prompt set  $\mathcal{P}$  through In-Context Learning (ICL) can be modeled as:

$$p_i = argmax_p(p_i|\{d\}, p^{meta}; \theta)$$

 $p_i$  denotes a new prompt generated by model M,  $\{d\}$  represents a subset sampled from the seed dataset  $D^s$  for in-context learning (ICL). The symbol  $\theta$  stands for the parameter of model M.

**Response generation.** After obtaining the set of prompts  $\mathcal{P}$ , we use the model M to generate corresponding responses  $\mathcal{R}$  via a zero-shot approach.

# 3.2 Self-Assessment and Data Filtering

To ensure that the data used for self-enhancement maintains a high-quality standard, a two-stage process comprising self-assessment and data filtering is implemented.

Self-Assessment. We pair the generated prompt set  $\mathcal{P}$  and response set  $\mathcal{R}$  to form the instruction-output pair data  $D_{raw}$ . Given the capacity limitations of models, ensuring the quality of synthetic pairs can be challenging, making it essential to assess the quality of the generated data. Manual assessment is often impractical, therefore, we introduce an automated assessment method that relies solely on the model. Specifically, the model autonomously evaluates each generated response for its quality and adherence to the instructions. Each entry is scored based on predefined criteria, which quantitatively reflect the compliance and quality of the response.

**Data Filtering.** After the self-assessment, the subsequent data filtering phase discards entries that do not meet the specified quality threshold. This step guarantees that only entries of the highest quality are retained in the dataset, thereby enhancing the overall reliability and utility of the generated data. Initially, we apply heuristic rule-based filtering to the generated data during data generation,

following the Self-Instruct (Wang et al., 2022b). Additionally, after data generation, we filter the instruction-output pairs based on the assessment scores from the self-assessment phrase. A threshold  $\mathcal{C}$  is applied to filter  $D_{raw}$  based on assessment scores, yielding a high-quality dataset D.

# 3.3 Iterative Model Enhancements

The Iterative Self-Enhancement algorithm aims to incrementally enhance a language model by generating and utilizing high-quality synthetic datasets. As shown in Algorithm 1, starting with an initial model  $M^{base}$  and a small seed task set  $D^s$ , the algorithm iterates over a specified number of steps  $\mathcal{T}$  and a filtering threshold  $\mathcal{C}$ . At each iteration t, the algorithm performs several functions: it generates a new set of prompts,  $\mathcal{P}^t$ , using a prompt generation process that leverages the current model  $M^t$  and the seed data  $D^s$ . It then produces corresponding responses,  $\mathcal{R}^t$ , forming a raw dataset,  $D_{raw}^t = \{\mathcal{P}^t, \mathcal{R}^t\}$ . This dataset undergoes a selfassessment process to evaluate the quality of responses, after which it is filtered using the threshold C to retain only high-quality data, resulting in  $D^t$ . The model  $M^t$  is then trained on  $D^t$  to align it closely with the refined data, enhancing its performance iteratively by supervised fine-tuning (SFT) approach. This process continues until it concludes at step  $\mathcal{T}$ , ultimately producing a stronger language model  $M^{\mathcal{T}}$  and a refined synthetic dataset  $D^{\mathcal{T}}$ .

# 4 Experiments

# 4.1 Evaluation

# 4.1.1 Chat Evaluation

We evaluate the instruction-following ability and response quality of aligned models with three chat benchmarks, AlpacaEval(Dubois et al., 2023), MT-Bench(Zheng et al., 2024a), and IFEval(Zhou et al., 2023), due to their comprehensiveness, fine granularity, and reproducibility. Both AlpacaEval and MT-Bench rely on GPT as an evaluator. IFEval provides four types of accuracy scores: prompt-level strict-accuracy, inst-level strict-accuracy, prompt-level loose-accuracy, and inst-level loose-accuracy.

# 4.1.2 OpenCompass Evaluation

We use the OpenCompass evaluation platform (Contributors, 2023), a comprehensive one-stop platform for LLM evaluation. The evaluation includes standard benchmarks such as BoolQ (Clark et al., 2019), PIQA (Bisk et al., 2019),

**Algorithm 1** Iterative Self-Enhancement Algorithm

**Input**: Initial seed task set  $D^s$ , Base model  $M^{base}$ **Hyper-parameter**: Iteration steps  $\mathcal{T}$ , Filtering threshold  $\mathcal{C}$ , Data size  $\mathcal{I}$ 

**Output**: Enhanced LLMs  $M^T$ , High-quality datasets  $D^T$ 

```
1: Initialize M^0 \leftarrow M^{base}

2: for t = 0 to \mathcal{T} do

3: \mathcal{P}^t \leftarrow \text{generate\_prompts}(D^s, p^{meta}, M^t)

4: \mathcal{R}^t \leftarrow \text{generate\_responses}(\mathcal{P}^t, M^t)

5: D^t_{raw} \leftarrow \{(\mathcal{P}^t, \mathcal{R}^t)\}

6: S^t \leftarrow \text{self\_assessment}(D^t_{raw}, M^t)

7: D^t \leftarrow \text{filtering}(D^t_{raw}, S^t, \mathcal{C})

8: M^{t+1} \leftarrow \text{SFT}(M^{base}, D^t)

9: end for

10: return M^t, D^t
```

SIQA (Sap et al., 2019), HellaSwag (Zellers et al., 2019), WinoGrande (Sakaguchi et al., 2019), ARC-c (Clark et al., 2018), OpenBookQA-Fact (Mihaylov et al., 2018), CommonsenseQA (Contributors, 2023), and MMLU (Hendrycks et al., 2020). It also includes code generation benchmarks such as HumanEval (Chen et al., 2021) and MBPP (Austin et al., 2021), word knowledge benchmark TriviaQA (Joshi et al., 2017), and reading comprehension benchmark SQuAD2.0 (Rajpurkar et al., 2018). Full results on these benchmarks are available in Appendix C.

# 4.2 Main Settings

We conduct experiments on the Qwen-1.5 (Team, 2024) and Llama-3 (Dubey et al., 2024) models to validate the effectiveness and generalization of I-SHEEP. Additionally, we explore the impact of different model sizes on I-SHEEP by conducting experiments on Qwen-1.5 1.8B, 4B, 7B, 14B, 32B, and 72B models, providing a detailed analysis based on the experimental results. In each iteration, the dataset for training is generated by the model from the last iteration. The case study of the generated data and the overall quality analysis can be found in Appendix B and Appendix F, respectively. We utilized LLaMA-Factory (Zheng et al., 2024c) for LoRA fine-tuning, with specific parameters detailed in Appendix E. Under the configuration of using VLLM for inference (Kwon et al., 2023), the maximum duration of each iteration is about 4 hours on NVIDIA A800-SXM4-80GB×8, equivalent to one iteration time for Qwen-1.5 72B.

# 4.3 Self-Assessment and Filter Settings

During the self-assessment phase, we propose three variants, simple standard prompt, combined standard prompt, and ICL prompt, to evaluate data quality. Detailed prompt contents can be found in Appendix A.

In the filtering phase, there are six settings, simple standard prompt based filtering, combined standard prompt based filtering, ICL prompt filtering, PerPLexity (PPL) filtering, density filtering, and the combination of density and PPL filtering. In addition to the first three filtering settings based on scores obtained in the Self-Assessment phase, we also explore data filtering methods that do not rely on external tools or models. For example, PPL filtering uses the PPL value computed by the model itself to evaluate the quality of instruction-output pairs, thereby eliminating low-quality data. We filter out data points with PPL greater than 50. Density filtering extracts vector representations from the model's final layer and performs K Nearest Neighbors (KNN) clustering, sampling from each cluster to ensure dataset diversity. We set 3000 as the clustering number K. The combination of density and PPL filtering setting first clusters the data and then selects samples with lower PPL values from each cluster, ensuring the filtered dataset's quality and diversity.

## 4.4 Baseline

We use the base model, Self Instruct (Wang et al., 2022b), and Dromedary (Sun et al., 2023b) as baselines to explore the continuous and automatic enhancement of the human-like framework, I-SHEEP. Self Instruct is a one-time alignment approach where LLMs are trained directly on data they generate, without a self-assessment phase. Similarly, Dromedary is a one-time alignment process where the model generates responses following specific principles, which are then engraved into the model. This approach is similar to the first iteration setting described in this paper.

# 4.5 Iterative Settings and Ablation Settings

Iterative Settings. We investigate the impact of I-SHEEP on efficiency across different iterative self-enhancement settings, including using data generated by the last iteration model to train the base model, using data generated by the last iteration model to train the last iteration model, and using data generated by all previous iterations to train

the base model. Additionally, we directly generate 20K and 30K data points for comparative experiments to eliminate the influence of data size in the iterative settings mentioned above. Notably, in the first iteration, all settings are identical, where the base model generates 10k data, filters it, and uses it to fine-tune itself, akin to the Dromedary(Sun et al., 2023b).

**Ablation Settings.** we adjust high-dimensional variables such as the threshold  $\mathcal C$  in the self-assessment phase, data size  $\mathcal I$  in the generation phase, and iteration steps  $\mathcal T$  in the iterative training phase to validate their impact on I-SHEEP. Furthermore, we conduct ablation experiments with different levels of metacognitive self-assessment, including no self-assessment, assessing only response quality, assessing only instruction-following degree, and assessing both response quality and instruction-following degree.

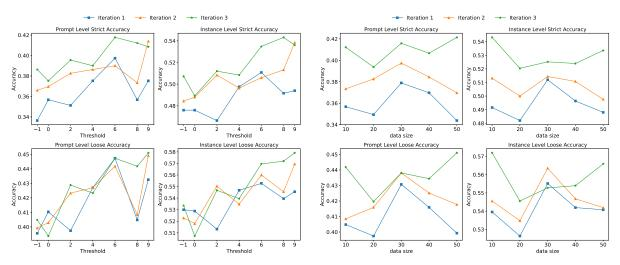
### 5 Results

### 5.1 Main Results

Table 1 shows the experimental performance of various model sizes across different iteration steps. There are some new findings: (1) I-SHEEP exhibits efficacy across various model sizes, with particularly notable improvements in 72B. I-SHEEP achieves a maximum relative improvement of 78.2% in the Alpaca Eval, 24.0% in the MT Bench, and an absolute increase of 8.88% in the IFEval prompt-level strict accuracy over subsequent iterations in Qwen-1.5 72B model. Additionally, I-SHEEP surpasses the base model in various standard benchmark generation tasks, achieving an average improvement of 24.77% in code generation tasks, 12.04% in Trivial QA, and 20.29% in SQuAD. we find that the scores for the second round of dialogues drop significantly after the fourth iteration. This decline is likely due to our generated data consisting solely of single-round dialogues, which do not improve and may even harm the scores for the second round of dialogues. More analysis can be found in the Appendix D. (2) The potential for improvement varies with different model sizes. The 1.8B, 4B, 7B, and 14B models exhibit improvements over two iterations, 32B and 72B model can improve three and five iterations, respectively, according to the IFEval benchmark.

Se	etting			Chat B	enchmark				Standard Benchmark				
		Alpaca	MT		IFE	val		Code		Knowledge	Reading Comprehension		
		Eval	Bench	P-level S-accuracy	I-level S-accuracy	P-level L-accuracy	I-level l-accuracy	Human Eval/Plus	MBPP	Trivia QA	SQuAD 2.0		
	base	-	-	_	_	-	-	6.71/6.10	16.40	31.18	30.02		
1.8B	iter1	1.51	3.76	15.53	25.30	17.74	28.06	11.59/9.15	16.80	19.38	13.16		
1.8B	iter2	1.54	3.53	16.27	27.10	19.22	31.41	15.24/12.20	17.40	16.88	14.57		
	iter3	2.30	3.16	13.68	24.46	15.34	27.22	14.02/10.98	17.80	12.49	13.91		
	base	_	_	_	_	_	_	10.98/8.54	28.00	40.95	27.96		
4B	iter1	2.61	4.97	19.41	29.98	24.03	34.77	30.49/26.83	34.00	38.94	24.90		
46	iter2	2.96	4.79	19.78	32.61	23.84	36.81	31.10/27.44	35.20	37.20	24.63		
	iter3	3.78	4.99	18.85	31.41	22.18	35.37	32.93/28.66	35.80	35.37	31.67		
	base	_	_	_	_	_	_	10.98/8.54	36.60	51.00	33.14		
7B	iter1	5.19	5.08	28.47	39.93	31.05	43.41	45.73/39.63	41.20	45.81	26.36		
/B	iter2	5.37	5.13	30.13	40.89	33.09	43.88	47.56/42.68	41.00	42.83	28.36		
	iter3	5.22	4.97	29.21	40.29	30.68	43.05	45.12/40.24	40.60	40.53	33.76		
	base	-	-	_	_	-	-	17.68/15.85	41.40	57.72	20.37		
14B	iter1	4.77	5.68	28.84	41.13	33.46	46.40	45.73/40.85	49.00	56.81	30.52		
146	iter2	6.27	5.97	30.87	42.93	33.46	46.40	48.78/42.07	45.60	54.45	38.57		
	iter3	7.30	5.48	30.13	43.05	33.27	46.04	50.00/43.29	45.20	55.30	43.42		
	base	_	_	_	_	-	-	22.56/21.34	47.40	65.88	29.56		
	iter1	8.27	5.56	33.46	45.32	37.52	50.12	58.54/51.83	44.20	60.81	41.34		
32B	iter2	8.26	5.68	36.04	47.60	39.56	51.92	56.71/50.61	41.80	59.43	42.15		
	iter3	9.30	5.69	36.41	47.96	38.82	51.56	56.71/51.83	42.20	59.73	44.04		
	iter4	8.64	5.62	33.83	46.88	38.45	51.56	56.10/50.61	40.60	58.95	47.07		
	iter1	6.64 \(\phi 5.19\)	6.43 \(\gamma 1.54\)	35.67 ↑8.88	49.16 ↑6.72	40.48 ↑7.02	53.96 ↑4.79	50.61/45.12 \(\daggeredge 6.10/8.54\)	51.20 ↑4.80	60.81 †9.62	50.68 ↑17.27		
	iter2	9.06	7.90	37.34	51.32	40.85	54.56	56.71/49.39	51.80	61.55	52.27		
72B	iter3	10.51	7.97	41.22	54.32	44.18	57.19	56.10/50.61	52.60	62.00	61.42		
/4D	iter4	11.22	5.45	42.14	54.56	46.21	58.63	51.83/47.56	56.00	70.43	64.55		
	iter5	11.83	5.62	44.55	55.88	47.50	58.75	56.71/53.66	55.60	70.11	67.95		
	iter6	11.60	5.75	42.33	53.84	45.10	56.95	51.22/48.17	55.20	70.01	67.82		
Base	Model	-	-	-	_	-	-	21.34/20.12 \(^35.37/33.54\)	50.20 ↑5.80	58.07 \( \)12.36	47.66 ↑20.29		
Self	Instruct	5.26 \(\daggered{6.57}\)	$7.82 \uparrow 0.15$	33.64 \( \)10.91	47.60 ↑8.28	39.56 \( 7.94	53.00 \(\dagger)5.75	53.05/46.95 \(\daggerapsis 3.66/6.71\)	48.40 \( 7.60	71.25 \ -0.82	51.90 \( 16.05		

Table 1: Main results: experimental performance of various model sizes across different iteration steps. We stop the iteration when the performance improvement in subsequent iterations stagnates or diminishes. The red settings represent the baseline for our experiments on Qwen-1.5 72B. The Self Instruct (Wang et al., 2022b) setting involves training the model using generated data without filtering. The iter1 setting indicates training the model using filtered data, which is selected based on prompts, similar to the Dromedary approach (Sun et al., 2023b). **Bold** results indicate the best results and ↑green values represent the maximal improvement over the baseline in subsequent iterations.



(a) Performance in the first three iterations with different thresholds. (b) Performance in the first three iterations with different data sizes.

Figure 2: Ablation performance for the first three iterations across different thresholds and data sizes. In subfigure 2a, the threshold -1 means that the generated data is not filtered by heuristic rules. The threshold 0 represents that the I-SHEEP process does not use the self-assessment phase. Other thresholds represent filtering low-quality data using the threshold, which refers to the score from the self-assessment phase. In subfigure 2b, the values on the horizontal axis represent the amount of data generated (in thousands).

Settir	ıg	Chat Benchmark									
		Alpaca	МТ	IFEval							
		Eval	Bench	P-level S-accuracy	I-level S-accuracy	P-level L-accuracy	I-level L-accuracy				
iter1(Dron	nedary)	6.64	6.43	35.67	49.16 40.4		53.96				
Direct	20k 30k	7.18 6.53	7.87 7.75	39.37 38.08	50.72 50.24	43.25 43.07	54.56 54.92				
Total_base	iter2 iter3	7.25 7.51	7.94 7.94	39.00 37.52	50.72 48.32	45.47 41.59	56.47 52.76				
One_last	iter2 iter3	7.76 8.45	7.76 7.82	38.45 38.63	50.48 51.80	41.96 42.70	54.92 56.12				
One_base	iter2	9.06 <b>10.51</b>	7.90 <b>7.97</b>	37.34 <b>41.22</b>	51.32 <b>54.32</b>	40.85 <b>44.18</b>	54.56 <b>57.19</b>				

Table 2: The performance of various iteration settings at different iteration steps. *One\_base* and *One\_last* means using data from the last iteration to train the base and the last iteration model respectively. *Total\_base* means using data from all previous iterations to train the base model. *Direct* represents using data generated by the base model to train itself.

# 5.2 Iterative Setting Results

Table 2 presents the chat benchmark performance for the Qwen-1.5 72B model across various iteration settings. More benchmark results are available in Appendix C. Our findings are as follows: (1) Training the base model with data from the last iteration model is effective for iterative self-enhancement. At the third iteration in the One base Setting, training the base model with the last iteration data achieves the highest performance on the chat benchmark. The notable performance improvement under this setting suggests that the model has the potential for further enhancement (refer to Table 1 72B results). Therefore, we chose the One\_base setting for all subsequent experiments. (2) The data size is not the main factor influencing iterative improvement. Training the base model with the last iteration data at the 3rd iteration outperforms training the base model with a combination of all data from previous iterations.

### 5.3 Threshold Ablation

As shown in Figure 2a, as the threshold increases, the performance of I-SHEEP at the 3rd iteration shows an upward trend. The threshold 8 is selected to ensure the possibility of further iterative improvement, given the significant performance increase in iteration 2 and iteration 3, and the good performance at iteration 3 with a threshold of 8. Choosing a threshold of 8 is not necessarily the optimal experimental setting, as thresholds of 6, 7, 8, and 9 are all possible.

Settin	ıg		Chat Ber	nchmark	
			IFE	val	
		P-level S-accuracy	I-level S-accuracy	P-level L-accuracy	I-level L-accuracy
	iter1	34.20	46.76	39.56	51.80
Density	iter2	37.34	49.76	41.22	53.72
	iter3	37.52	49.52	39.56	51.56
	iter1	36.60	49.16	41.77	54.08
PPL	iter2	36.04	46.64	39.92	50.84
	iter3	33.27	45.92	36.41	49.52
Donaitu	iter1	37.52	49.64	42.51	54.68
Density and PPL	iter2	40.48	52.16	44.73	56.24
anurrL	iter3	38.82	50.48	41.96	53.60
Simple	iter1	35.30	48.20	42.33	54.68
Standard	iter2	36.23	49.28	40.67	53.60
Prompt	iter3	42.14	54.08	45.10	56.83
Combined	iter1	35.67	49.16	40.48	53.96
Standard	iter2	37.34	51.32	40.85	54.56
Prompt	iter3	41.22	54.32	44.18	57.19
ICL.	iter1	38.82	49.40	43.99	55.04
	iter2	37.34	50.84	43.25	56.47
Prompt	iter3	41.22	53.72	43.99	36.12

Table 3: Experimental results using different filtering methods that rely solely on the model. *PPL* filtering involves removing data points with high PPL values. *Density* filtering clusters the vector representations of the last layer and selects samples from each cluster. The *Density and PPL* setting clusters first, then selects samples with lower PPL values in each cluster. *Simple Standard Prompt*, *Combined Standard Prompt*, and the *ICL Prompt* settings are the three self-assessment variants discussed in this paper. Please refer to the appendix for detailed prompt content. **Bold results** indicate the best results, and blue results indicate the second-best results in each column.

### 5.4 Data Size Ablation

Figure 2b shows a stable improvement in the first three iterations across different data sizes (10k, 20k, 30k, 40k, 50k), demonstrating the robustness of the I-SHEEP framework with respect to data size. When the data size is 10k, the model performs well in the 3rd iteration, meanwhile, there are significant improvements between the first iterations. Considering the above factors and resource savings, we chose 10k as the final data size setting.

# 5.5 Metacognitive Self-Assessment Analysis

## **5.5.1** Self-Assessment Robustness Analysis

Table 3 shows the performance of various self-assessment degrees in the first three iterations. See the Appendix C for more benchmark results. The following findings can be drawn from the table: (1) Using explicit self-assessment prompt is better than using simple model internal states. On all four IFEval accuracies, the highest values are ob-

tained in the setting where the model is explicitly prompted for self-assessment. (2) The I-SHEEP framework is robust to prompt. Although the criteria differ between simple and combined standard prompt settings, their performance is quite similar. Even without designing a prompt, using just a few examples for ICL can achieve comparable results.

Setting		IFE	val	
	P-level	I-level	P-level	I-level
	S-accuracy	S-accuracy	L-accuracy	L-accuracy
no_prompt_iter1	35.67	47.60	41.04	52.88
no_prompt_iter2	36.97	48.80	40.30	51.80
no_prompt_iter3	37.52	48.92	39.37	50.72
quality_iter1	37.34	48.20	42.51	52.64
quality_iter2	36.04	49.04	40.67	53.00
quality_iter3	37.71	51.44	41.96	54.92
following_iter1	35.49	47.72	38.82	51.68
following_iter2	40.48	52.76	43.62	56.35
following_iter3	39.93	51.68	43.25	55.52
both_iter1	35.30	48.20	42.33	54.68
both_iter2	36.23	49.28	40.67	53.60
both_iter3	<b>41.14</b>	<b>54.08</b>	<b>45.10</b>	<b>56.83</b>

Table 4: Experimental results across various self-assessment levels. The *no\_prompt* setting means no metacognitive self-assessment. The *quality* setting assesses only the output quality. The *following* setting measures instruction adherence, and the *both* setting assesses both response quality and the degree of instruction adherence simultaneously. **Bold results** indicate the best results, and **blue results** indicate the second-best results in each column.

### 5.5.2 Self-Assessment Level Analysis.

As shown in Table 4, we explore the efficiency of I-SHEEP across various self-assessment levels. Our findings include the following key points: (1) The higher the level of self-assessment, the greater the improvement in the efficiency and potential of the I-SHEEP framework. Assessing both quality and instruction-following degree achieves the best performance at 3rd iteration, compared to the other settings. (2) Evaluating the degree of instruction adherence of data pairs is better than only evaluating the quality of output. Compared to the *quality* experimental group, the *following* experimental group achieved an overall victory at 2nd iteration on the IFEval benchmark.

### 5.6 Generalization of I-SHEEP

we conduct experiments on the llama 3 70B model to verify that the I-SHEEP framework is also effective for other models. Table 5 shows that llama 3 is also stably and iteratively enhanced through the I-SHEEP framework. Moreover, the significant

IFEval								
P-level S-accuracy	I-level S-accuracy	P-level L-accuracy	I-level L-accuracy					
9.43	19.06	10.35	21.70					
	S-accuracy 9.43 9.61 ↑0.18	P-level I-level S-accuracy S-accuracy 9.43 19.06 9.61 ↑0.18 21.34 ↑2.28	P-level I-level P-level S-accuracy S-accuracy L-accuracy					

Table 5: Performance in the first three iterations of llama3. ↑Green values are the improvements over the first iteration.

improvement between the 2nd iteration and the 3rd iteration indicates that llama3 has the potential for further enhancement.

## 6 Conclusion

In this paper, we emphasize and formally introduce a challenging task, continuous self-alignment with nothing, which aims to explore how to achieve and to what extent self-alignment can be realized. We present I-SHEEP, a framework that enables continuous iterative improvement of models without relying on external data, tools, or models. I-SHEEP leverages the inherent generation and comprehension capabilities of models, it uses the self-driven data synthesis process for data generation and the self-assessment process for assessing data quality. Based on these assessment scores, high-quality data is filtered and used to train the model itself. Our experiments demonstrate that models can continuously and iteratively improve using I-SHEEP, with varying potential for improvement depending on the model size and the level of metacognitive self-assessment. Additionally, we conducted extensive ablation studies to verify the impact of filtering thresholds, filtering methods, and data size on the performance of I-SHEEP.

# 7 Limitations

While the I-SHEEP framework can enhance model performance, the extent of final improvement after the RLHF phase remains uncertain. The complete self-improvement process (SFT+RLHF) needs further investigation, which we leave to future work. Additionally, there are increasing ethical concerns about using synthetic data, as it may intensify biases and harmful content in model responses. Although this paper employs strict filtering for generated data to reduce incorrect cognition, it cannot eliminate them.

# References

- Akari Asai, Zeqiu Wu, Yizhong Wang, Avirup Sil, and Hannaneh Hajishirzi. 2023. Self-rag: Learning to retrieve, generate, and critique through self-reflection. *arXiv preprint arXiv: 2310.11511*.
- Jacob Austin, Augustus Odena, Maxwell Nye, Maarten Bosma, Henryk Michalewski, David Dohan, Ellen Jiang, Carrie Cai, Michael Terry, Quoc Le, and Charles Sutton. 2021. Program synthesis with large language models. *arXiv preprint arXiv:* 2108.07732.
- Yuelin Bai, Xinrun Du, Yiming Liang, Yonggang Jin, Ziqiang Liu, Junting Zhou, Tianyu Zheng, Xincheng Zhang, Nuo Ma, Zekun Wang, Ruibin Yuan, Haihong Wu, Hongquan Lin, Wenhao Huang, Jiajun Zhang, Wenhu Chen, Chenghua Lin, Jie Fu, Min Yang, Shiwen Ni, and Ge Zhang. 2024. Coig-cqia: Quality is all you need for chinese instruction fine-tuning. arXiv preprint arXiv: 2403.18058.
- Yonatan Bisk, Rowan Zellers, Ronan Le Bras, Jianfeng Gao, and Yejin Choi. 2019. Piqa: Reasoning about physical commonsense in natural language. *arXiv* preprint arXiv: 1911.11641.
- Mark Chen, Jerry Tworek, Heewoo Jun, Qiming Yuan, Henrique Ponde de Oliveira Pinto, Jared Kaplan, Harri Edwards, Yuri Burda, Nicholas Joseph, Greg Brockman, Alex Ray, Raul Puri, Gretchen Krueger, Michael Petrov, Heidy Khlaaf, Girish Sastry, Pamela Mishkin, Brooke Chan, Scott Gray, Nick Ryder, Mikhail Pavlov, Alethea Power, Lukasz Kaiser, Mohammad Bavarian, Clemens Winter, Philippe Tillet, Felipe Petroski Such, Dave Cummings, Matthias Plappert, Fotios Chantzis, Elizabeth Barnes, Ariel Herbert-Voss, William Hebgen Guss, Alex Nichol, Alex Paino, Nikolas Tezak, Jie Tang, Igor Babuschkin, Suchir Balaji, Shantanu Jain, William Saunders, Christopher Hesse, Andrew N. Carr, Jan Leike, Josh Achiam, Vedant Misra, Evan Morikawa, Alec Radford, Matthew Knight, Miles Brundage, Mira Murati, Katie Mayer, Peter Welinder, Bob McGrew, Dario Amodei, Sam McCandlish, Ilya Sutskever, and Wojciech Zaremba. 2021. Evaluating large language models trained on code. arXiv preprint arXiv: 2107.03374.
- Pinzhen Chen, Zhicheng Guo, Barry Haddow, and Kenneth Heafield. 2023. Iterative translation refinement with large language models. *arXiv preprint arXiv:* 2306.03856.
- Xiusi Chen, Hongzhi Wen, Sreyashi Nag, Chen Luo, Qingyu Yin, Ruirui Li, Zheng Li, and Wei Wang. 2024. Iteralign: Iterative constitutional alignment of large language models. North American Chapter of the Association for Computational Linguistics.
- Wei-Lin Chiang, Zhuohan Li, Zi Lin, Ying Sheng, Zhanghao Wu, Hao Zhang, Lianmin Zheng, Siyuan Zhuang, Yonghao Zhuang, Joseph E. Gonzalez, Ion Stoica, and Eric P. Xing. 2023. Vicuna: An open-source chatbot impressing gpt-4 with 90%\* chatgpt quality.

- Christopher Clark, Kenton Lee, Ming-Wei Chang, Tom Kwiatkowski, Michael Collins, and Kristina Toutanova. 2019. Boolq: Exploring the surprising difficulty of natural yes/no questions. *arXiv* preprint *arXiv*: 1905.10044.
- Peter Clark, Isaac Cowhey, Oren Etzioni, Tushar Khot, Ashish Sabharwal, Carissa Schoenick, and Oyvind Tafjord. 2018. Think you have solved question answering? try arc, the ai2 reasoning challenge. arXiv preprint arXiv: 1803.05457.
- OpenCompass Contributors. 2023. Opencompass: A universal evaluation platform for foundation models. https://github.com/open-compass/opencompass.
- Qianlong Du, Chengqing Zong, and Jiajun Zhang. 2023. Mods: Model-oriented data selection for instruction tuning. *arXiv preprint arXiv: 2311.15653*.
- Abhimanyu Dubey, Abhinav Jauhri, Abhinav Pandey, Abhishek Kadian, Ahmad Al-Dahle, Aiesha Letman, Akhil Mathur, Alan Schelten, Amy Yang, Angela Fan, Anirudh Goyal, Anthony Hartshorn, Aobo Yang, Archi Mitra, Archie Sravankumar, Artem Korenev, Arthur Hinsvark, Arun Rao, Aston Zhang, Aurelien Rodriguez, Austen Gregerson, Ava Spataru, Baptiste Roziere, Bethany Biron, Binh Tang, Bobbie Chern, Charlotte Caucheteux, Chaya Nayak, Chloe Bi, Chris Marra, Chris McConnell, Christian Keller, Christophe Touret, Chunyang Wu, Corinne Wong, Cristian Canton Ferrer, Cyrus Nikolaidis, Damien Allonsius, Daniel Song, Danielle Pintz, Danny Livshits, David Esiobu, Dhruv Choudhary, Dhruv Mahajan, Diego Garcia-Olano, Diego Perino, Dieuwke Hupkes, Egor Lakomkin, Ehab AlBadawy, Elina Lobanova, Emily Dinan, Eric Michael Smith, Filip Radenovic, Frank Zhang, Gabriel Synnaeve, Gabrielle Lee, Georgia Lewis Anderson, Graeme Nail, Gregoire Mialon, Guan Pang, Guillem Cucurell, Hailey Nguyen, Hannah Korevaar, Hu Xu, Hugo Touvron, Iliyan Zarov, Imanol Arrieta Ibarra, Isabel Kloumann, Ishan Misra, Ivan Evtimov, Jade Copet, Jaewon Lee, Jan Geffert, Jana Vranes, Jason Park, Jay Mahadeokar, Jeet Shah, Jelmer van der Linde, Jennifer Billock, Jenny Hong, Jenya Lee, Jeremy Fu, Jianfeng Chi, Jianyu Huang, Jiawen Liu, Jie Wang, Jiecao Yu, Joanna Bitton, Joe Spisak, Jongsoo Park, Joseph Rocca, Joshua Johnstun, Joshua Saxe, Junteng Jia, Kalyan Vasuden Alwala, Kartikeya Upasani, Kate Plawiak, Ke Li, Kenneth Heafield, Kevin Stone, Khalid El-Arini, Krithika Iyer, Kshitiz Malik, Kuenley Chiu, Kunal Bhalla, Lauren Rantala-Yeary, Laurens van der Maaten, Lawrence Chen, Liang Tan, Liz Jenkins, Louis Martin, Lovish Madaan, Lubo Malo, Lukas Blecher, Lukas Landzaat, Luke de Oliveira, Madeline Muzzi, Mahesh Pasupuleti, Mannat Singh, Manohar Paluri, Marcin Kardas, Mathew Oldham, Mathieu Rita, Maya Pavlova, Melanie Kambadur, Mike Lewis, Min Si, Mitesh Kumar Singh, Mona Hassan, Naman Goyal, Narjes Torabi, Nikolay Bashlykov, Nikolay Bogoychev, Niladri Chatterji, Olivier Duchenne, Onur Çelebi, Patrick Alrassy, Pengchuan

Zhang, Pengwei Li, Petar Vasic, Peter Weng, Prajjwal Bhargava, Pratik Dubal, Praveen Krishnan, Punit Singh Koura, Puxin Xu, Qing He, Qingxiao Dong, Ragavan Srinivasan, Raj Ganapathy, Ramon Calderer, Ricardo Silveira Cabral, Robert Stojnic, Roberta Raileanu, Rohit Girdhar, Rohit Patel, Romain Sauvestre, Ronnie Polidoro, Roshan Sumbaly, Ross Taylor, Ruan Silva, Rui Hou, Rui Wang, Saghar Hosseini, Sahana Chennabasappa, Sanjay Singh, Sean Bell, Seohyun Sonia Kim, Sergey Edunov, Shaoliang Nie, Sharan Narang, Sharath Raparthy, Sheng Shen, Shengye Wan, Shruti Bhosale, Shun Zhang, Simon Vandenhende, Soumya Batra, Spencer Whitman, Sten Sootla, Stephane Collot, Suchin Gururangan, Sydney Borodinsky, Tamar Herman, Tara Fowler, Tarek Sheasha, Thomas Georgiou, Thomas Scialom, Tobias Speckbacher, Todor Mihaylov, Tong Xiao, Ujjwal Karn, Vedanuj Goswami, Vibhor Gupta, Vignesh Ramanathan, Viktor Kerkez, Vincent Gonguet, Virginie Do, Vish Vogeti, Vladan Petrovic, Weiwei Chu, Wenhan Xiong, Wenyin Fu, Whitney Meers, Xavier Martinet, Xiaodong Wang, Xiaoqing Ellen Tan, Xinfeng Xie, Xuchao Jia, Xuewei Wang, Yaelle Goldschlag, Yashesh Gaur, Yasmine Babaei, Yi Wen, Yiwen Song, Yuchen Zhang, Yue Li, Yuning Mao, Zacharie Delpierre Coudert, Zheng Yan, Zhengxing Chen, Zoe Papakipos, Aaditya Singh, Aaron Grattafiori, Abha Jain, Adam Kelsey, Adam Shajnfeld, Adithya Gangidi, Adolfo Victoria, Ahuva Goldstand, Ajay Menon, Ajay Sharma, Alex Boesenberg, Alex Vaughan, Alexei Baevski, Allie Feinstein, Amanda Kallet, Amit Sangani, Anam Yunus, Andrei Lupu, Andres Alvarado, Andrew Caples, Andrew Gu, Andrew Ho, Andrew Poulton, Andrew Ryan, Ankit Ramchandani, Annie Franco, Aparajita Saraf, Arkabandhu Chowdhury, Ashley Gabriel, Ashwin Bharambe, Assaf Eisenman, Azadeh Yazdan, Beau James, Ben Maurer, Benjamin Leonhardi, Bernie Huang, Beth Loyd, Beto De Paola, Bhargavi Paranjape, Bing Liu, Bo Wu, Boyu Ni, Braden Hancock, Bram Wasti, Brandon Spence, Brani Stojkovic, Brian Gamido, Britt Montalvo, Carl Parker, Carly Burton, Catalina Mejia, Changhan Wang, Changkyu Kim, Chao Zhou, Chester Hu, Ching-Hsiang Chu, Chris Cai, Chris Tindal, Christoph Feichtenhofer, Damon Civin, Dana Beaty, Daniel Kreymer, Daniel Li, Danny Wyatt, David Adkins, David Xu, Davide Testuggine, Delia David, Devi Parikh, Diana Liskovich, Didem Foss, Dingkang Wang, Duc Le, Dustin Holland, Edward Dowling, Eissa Jamil, Elaine Montgomery, Eleonora Presani, Emily Hahn, Emily Wood, Erik Brinkman, Esteban Arcaute, Evan Dunbar, Evan Smothers, Fei Sun, Felix Kreuk, Feng Tian, Firat Ozgenel, Francesco Caggioni, Francisco Guzmán, Frank Kanayet, Frank Seide, Gabriela Medina Florez, Gabriella Schwarz, Gada Badeer, Georgia Swee, Gil Halpern, Govind Thattai, Grant Herman, Grigory Sizov, Guangyi, Zhang, Guna Lakshminarayanan, Hamid Shojanazeri, Han Zou, Hannah Wang, Hanwen Zha, Haroun Habeeb, Harrison Rudolph, Helen Suk, Henry Aspegren, Hunter Goldman, Igor Molybog, Igor Tufanov, Irina-Elena Veliche, Itai Gat, Jake Weissman, James Geboski, James Kohli, Japhet Asher, Jean-Baptiste Gaya, Jeff Marcus, Jeff

Tang, Jennifer Chan, Jenny Zhen, Jeremy Reizenstein, Jeremy Teboul, Jessica Zhong, Jian Jin, Jingyi Yang, Joe Cummings, Jon Carvill, Jon Shepard, Jonathan McPhie, Jonathan Torres, Josh Ginsburg, Junjie Wang, Kai Wu, Kam Hou U, Karan Saxena, Karthik Prasad, Kartikay Khandelwal, Katayoun Zand, Kathy Matosich, Kaushik Veeraraghavan, Kelly Michelena, Keqian Li, Kun Huang, Kunal Chawla, Kushal Lakhotia, Kyle Huang, Lailin Chen, Lakshya Garg, Lavender A, Leandro Silva, Lee Bell, Lei Zhang, Liangpeng Guo, Licheng Yu, Liron Moshkovich, Luca Wehrstedt, Madian Khabsa, Manav Avalani, Manish Bhatt, Maria Tsimpoukelli, Martynas Mankus, Matan Hasson, Matthew Lennie, Matthias Reso, Maxim Groshev, Maxim Naumov, Maya Lathi, Meghan Keneally, Michael L. Seltzer, Michal Valko, Michelle Restrepo, Mihir Patel, Mik Vyatskov, Mikayel Samvelyan, Mike Clark, Mike Macey, Mike Wang, Miquel Jubert Hermoso, Mo Metanat, Mohammad Rastegari, Munish Bansal, Nandhini Santhanam, Natascha Parks, Natasha White, Navyata Bawa, Nayan Singhal, Nick Egebo, Nicolas Usunier, Nikolay Pavlovich Laptev, Ning Dong, Ning Zhang, Norman Cheng, Oleg Chernoguz, Olivia Hart, Omkar Salpekar, Ozlem Kalinli, Parkin Kent, Parth Parekh, Paul Saab, Pavan Balaji, Pedro Rittner, Philip Bontrager, Pierre Roux, Piotr Dollar, Polina Zvyagina, Prashant Ratanchandani, Pritish Yuvraj, Qian Liang, Rachad Alao, Rachel Rodriguez, Rafi Ayub, Raghotham Murthy, Raghu Nayani, Rahul Mitra, Raymond Li, Rebekkah Hogan, Robin Battey, Rocky Wang, Rohan Maheswari, Russ Howes, Ruty Rinott, Sai Jayesh Bondu, Samyak Datta, Sara Chugh, Sara Hunt, Sargun Dhillon, Sasha Sidorov, Satadru Pan, Saurabh Verma, Seiji Yamamoto, Sharadh Ramaswamy, Shaun Lindsay, Shaun Lindsay, Sheng Feng, Shenghao Lin, Shengxin Cindy Zha, Shiva Shankar, Shuqiang Zhang, Shuqiang Zhang, Sinong Wang, Sneha Agarwal, Soji Sajuyigbe, Soumith Chintala, Stephanie Max, Stephen Chen, Steve Kehoe, Steve Satterfield, Sudarshan Govindaprasad, Sumit Gupta, Sungmin Cho, Sunny Virk, Suraj Subramanian, Sy Choudhury, Sydney Goldman, Tal Remez, Tamar Glaser, Tamara Best, Thilo Kohler, Thomas Robinson, Tianhe Li, Tianjun Zhang, Tim Matthews, Timothy Chou, Tzook Shaked, Varun Vontimitta, Victoria Ajayi, Victoria Montanez, Vijai Mohan, Vinay Satish Kumar, Vishal Mangla, Vlad Ionescu, Vlad Poenaru, Vlad Tiberiu Mihailescu, Vladimir Ivanov, Wei Li, Wenchen Wang, Wenwen Jiang, Wes Bouaziz, Will Constable, Xiaocheng Tang, Xiaofang Wang, Xiaojian Wu, Xiaolan Wang, Xide Xia, Xilun Wu, Xinbo Gao, Yanjun Chen, Ye Hu, Ye Jia, Ye Qi, Yenda Li, Yilin Zhang, Ying Zhang, Yossi Adi, Youngjin Nam, Yu, Wang, Yuchen Hao, Yundi Qian, Yuzi He, Zach Rait, Zachary DeVito, Zef Rosnbrick, Zhaoduo Wen, Zhenyu Yang, and Zhiwei Zhao. 2024. The llama 3 herd of models. arXiv preprint arXiv: 2407.21783.

Yann Dubois, Xuechen Li, Rohan Taori, Tianyi Zhang, Ishaan Gulrajani, Jimmy Ba, Carlos Guestrin, Percy Liang, and Tatsunori Hashimoto. 2023. Alpacafarm: A simulation framework for methods that learn from

- human feedback. Neural Information Processing Systems.
- Shen Gao, Zhengliang Shi, Minghang Zhu, Bowen Fang, Xin Xin, Pengjie Ren, Zhumin Chen, and Jun Ma. 2023. Confucius: Iterative tool learning from introspection feedback by easy-to-difficult curriculum. *AAAI Conference on Artificial Intelligence*.
- Yuan Ge, Yilun Liu, Chi Hu, Weibin Meng, Shimin Tao, Xiaofeng Zhao, Hongxia Ma, Li Zhang, Hao Yang, and Tong Xiao. 2024. Clustering and ranking: Diversity-preserved instruction selection through expert-aligned quality estimation. *arXiv* preprint *arXiv*: 2402.18191.
- Zhibin Gou, Zhihong Shao, Yeyun Gong, Yelong Shen, Yujiu Yang, Minlie Huang, Nan Duan, and Weizhu Chen. 2023. Tora: A tool-integrated reasoning agent for mathematical problem solving. *arXiv preprint arXiv:* 2309.17452.
- Dan Hendrycks, Collin Burns, Steven Basart, Andy Zou, Mantas Mazeika, Dawn Song, and Jacob Steinhardt. 2020. Measuring massive multitask language understanding. *arXiv preprint arXiv:* 2009.03300.
- Jiaxin Huang, S. Gu, Le Hou, Yuexin Wu, Xuezhi Wang, Hongkun Yu, and Jiawei Han. 2022. Large language models can self-improve. Conference on Empirical Methods in Natural Language Processing.
- Mandar Joshi, Eunsol Choi, Daniel S. Weld, and Luke Zettlemoyer. 2017. Triviaqa: A large scale distantly supervised challenge dataset for reading comprehension. *arXiv* preprint arXiv: 1705.03551.
- Woosuk Kwon, Zhuohan Li, Siyuan Zhuang, Ying Sheng, Lianmin Zheng, Cody Hao Yu, Joseph E. Gonzalez, Hao Zhang, and Ion Stoica. 2023. Efficient memory management for large language model serving with pagedattention. In *Proceedings of the ACM SIGOPS 29th Symposium on Operating Systems Principles*.
- Nicholas Lee, Thanakul Wattanawong, Sehoon Kim, Karttikeya Mangalam, Sheng Shen, Gopala Anumanchipali, Michael W. Mahoney, Kurt Keutzer, and Amir Gholami. 2024. Llm2llm: Boosting llms with novel iterative data enhancement. *arXiv preprint arXiv:* 2403.15042.
- Long Li and Xuzheng He. 2024. How do humans write code? large models do it the same way too. *arXiv* preprint arXiv: 2402.15729.
- Ming Li, Yong Zhang, Shwai He, Zhitao Li, Hongyu Zhao, Jianzong Wang, Ning Cheng, and Tianyi Zhou. 2024. Superfiltering: Weak-to-strong data filtering for fast instruction-tuning. *arXiv preprint arXiv:* 2402.00530.
- Ming Li, Yong Zhang, Zhitao Li, Jiuhai Chen, Lichang Chen, Ning Cheng, Jianzong Wang, Tianyi Zhou, and Jing Xiao. 2023a. From quantity to quality:

- Boosting llm performance with self-guided data selection for instruction tuning. *arXiv* preprint arXiv: 2308.12032.
- Xian Li, Ping Yu, Chunting Zhou, Timo Schick, Luke Zettlemoyer, Omer Levy, Jason Weston, and Mike Lewis. 2023b. Self-alignment with instruction backtranslation. *arXiv* preprint arXiv: 2308.06259.
- Jie Liu, Zhanhui Zhou, Jiaheng Liu, Xingyuan Bu, Chao Yang, Han-Sen Zhong, and Wanli Ouyang. 2024. Iterative length-regularized direct preference optimization: A case study on improving 7b language models to gpt-4 level. *arXiv preprint arXiv:* 2406.11817.
- Wei Liu, Weihao Zeng, Keqing He, Yong Jiang, and Junxian He. 2023. What makes good data for alignment? a comprehensive study of automatic data selection in instruction tuning. *arXiv preprint arXiv:* 2312.15685.
- Jianqiao Lu, Wanjun Zhong, Wenyong Huang, Yufei Wang, Qi Zhu, Fei Mi, Baojun Wang, Weichao Wang, Xingshan Zeng, Lifeng Shang, Xin Jiang, and Qun Liu. 2023. Self: Self-evolution with language feedback. arXiv preprint arXiv: 2310.00533.
- Todor Mihaylov, Peter Clark, Tushar Khot, and Ashish Sabharwal. 2018. Can a suit of armor conduct electricity? a new dataset for open book question answering. In *Proceedings of the 2018 Conference on Empirical Methods in Natural Language Processing*, pages 2381–2391, Brussels, Belgium. Association for Computational Linguistics.
- Arindam Mitra, Hamed Khanpour, Corby Rosset, and Ahmed Awadallah. 2024. Orca-math: Unlocking the potential of slms in grade school math. *arXiv* preprint arXiv: 2402.14830.
- Richard Yuanzhe Pang, Weizhe Yuan, Kyunghyun Cho, He He, Sainbayar Sukhbaatar, and Jason Weston. 2024. Iterative reasoning preference optimization. *arXiv preprint arXiv:* 2404.19733.
- Pranav Rajpurkar, Robin Jia, and Percy Liang. 2018. Know what you don't know: Unanswerable questions for squad. *arXiv preprint arXiv:* 1806.03822.
- Keisuke Sakaguchi, Ronan Le Bras, Chandra Bhagavatula, and Yejin Choi. 2019. Winogrande: An adversarial winograd schema challenge at scale. *arXiv* preprint arXiv: 1907.10641.
- Maarten Sap, Hannah Rashkin, Derek Chen, Ronan LeBras, and Yejin Choi. 2019. Socialiqa: Commonsense reasoning about social interactions. *arXiv* preprint arXiv: 1904.09728.
- Zhiqing Sun, Yikang Shen, Hongxin Zhang, Qinhong Zhou, Zhenfang Chen, David Cox, Yiming Yang, and Chuang Gan. 2023a. Salmon: Self-alignment with principle-following reward models. *arXiv preprint arXiv:* 2310.05910.

- Zhiqing Sun, Yikang Shen, Qinhong Zhou, Hongxin Zhang, Zhenfang Chen, David Cox, Yiming Yang, and Chuang Gan. 2023b. Principle-driven self-alignment of language models from scratch with minimal human supervision. *NEURIPS*.
- Rohan Taori, Ishaan Gulrajani, Tianyi Zhang, Yann Dubois, Xuechen Li, Carlos Guestrin, Percy Liang, and Tatsunori B. Hashimoto. 2023. Stanford alpaca: An instruction-following llama model. https://github.com/tatsu-lab/stanford\_alpaca.
- Qwen Team. 2024. Introducing qwen1.5.
- Haoyu Wang, Guozheng Ma, Ziqiao Meng, Zeyu Qin, Li Shen, Zhong Zhang, Bingzhe Wu, Liu Liu, Yatao Bian, Tingyang Xu, Xueqian Wang, and Peilin Zhao. 2024. Step-on-feet tuning: Scaling self-alignment of llms via bootstrapping. *arXiv preprint arXiv:* 2402.07610.
- Xuezhi Wang, Jason Wei, D. Schuurmans, Quoc Le, E. Chi, and Denny Zhou. 2022a. Self-consistency improves chain of thought reasoning in language models. International Conference on Learning Representations.
- Yizhong Wang, Yeganeh Kordi, Swaroop Mishra, Alisa Liu, Noah A. Smith, Daniel Khashabi, and Hannaneh Hajishirzi. 2022b. Self-instruct: Aligning language models with self-generated instructions. Annual Meeting of the Association for Computational Linguistics.
- Yuxiang Wei, Zhe Wang, Jiawei Liu, Yifeng Ding, and Lingming Zhang. 2023. Magicoder: Empowering code generation with oss-instruct. *arXiv* preprint *arXiv*: 2312.02120.
- Tianhao Wu, Weizhe Yuan, Olga Golovneva, Jing Xu, Yuandong Tian, Jiantao Jiao, Jason Weston, and Sainbayar Sukhbaatar. 2024. Meta-rewarding language models: Self-improving alignment with llm-as-ameta-judge. *arXiv preprint arXiv:* 2407.19594.
- Mengzhou Xia, Sadhika Malladi, Suchin Gururangan, Sanjeev Arora, and Danqi Chen. 2024. Less: Selecting influential data for targeted instruction tuning. *arXiv preprint arXiv:* 2402.04333.
- Can Xu, Qingfeng Sun, Kai Zheng, Xiubo Geng, Pu Zhao, Jiazhan Feng, Chongyang Tao, and Daxin Jiang. 2023a. Wizardlm: Empowering large language models to follow complex instructions. *arXiv* preprint arXiv: 2304.12244.
- Jing Xu, Andrew Lee, Sainbayar Sukhbaatar, and Jason Weston. 2023b. Some things are more cringe than others: Iterative preference optimization with the pairwise cringe loss. *arXiv preprint arXiv:* 2312.16682.
- Shusheng Xu, Wei Fu, Jiaxuan Gao, Wenjie Ye, Weilin Liu, Zhiyu Mei, Guangju Wang, Chao Yu, and Yi Wu. 2024a. Is dpo superior to ppo for llm alignment? a comprehensive study. *arXiv preprint arXiv:* 2404.10719.

- Zhangchen Xu, Fengqing Jiang, Luyao Niu, Yuntian Deng, Radha Poovendran, Yejin Choi, and Bill Yuchen Lin. 2024b. Magpie: Alignment data synthesis from scratch by prompting aligned llms with nothing. *arXiv preprint arXiv:* 2406.08464.
- Z. Yan, E. Panadero, X. Wang, et al. 2023. A systematic review on students' perceptions of self-assessment: Usefulness and factors influencing implementation. *Educational Psychology Review*, 35:81.
- Asaf Yehudai, Boaz Carmeli, Yosi Mass, Ofir Arviv, Nathaniel Mills, Assaf Toledo, Eyal Shnarch, and Leshem Choshen. 2024. Genie: Achieving human parity in content-grounded datasets generation. *arXiv* preprint arXiv: 2401.14367.
- Zhaojian Yu, Xin Zhang, Ning Shang, Yangyu Huang, Can Xu, Yishujie Zhao, Wenxiang Hu, and Qiufeng Yin. 2023. Wavecoder: Widespread and versatile enhancement for code large language models by instruction tuning. *arXiv* preprint arXiv: 2312.14187.
- Weizhe Yuan, Richard Yuanzhe Pang, Kyunghyun Cho, Sainbayar Sukhbaatar, Jing Xu, and Jason Weston. 2024. Self-rewarding language models. *arXiv* preprint arXiv: 2401.10020.
- Rowan Zellers, Ari Holtzman, Yonatan Bisk, Ali Farhadi, and Yejin Choi. 2019. Hellaswag: Can a machine really finish your sentence? Annual Meeting of the Association for Computational Linguistics.
- Lianmin Zheng, Wei-Lin Chiang, Ying Sheng, Siyuan Zhuang, Zhanghao Wu, Yonghao Zhuang, Zi Lin, Zhuohan Li, Dacheng Li, Eric Xing, et al. 2024a. Judging llm-as-a-judge with mt-bench and chatbot arena. *Advances in Neural Information Processing Systems*, 36.
- Tianyu Zheng, Shuyue Guo, Xingwei Qu, Jiawei Guo, Weixu Zhang, Xinrun Du, Qi Jia, Chenghua Lin, Wenhao Huang, Wenhu Chen, Jie Fu, and Ge Zhang. 2024b. Kun: Answer polishment for chinese self-alignment with instruction back-translation. *arXiv* preprint arXiv: 2401.06477.
- Yaowei Zheng, Richong Zhang, Junhao Zhang, Yanhan Ye, Zheyan Luo, Zhangchi Feng, and Yongqiang Ma. 2024c. Llamafactory: Unified efficient fine-tuning of 100+ language models. In *Proceedings of the 62nd Annual Meeting of the Association for Computational Linguistics (Volume 3: System Demonstrations)*, Bangkok, Thailand. Association for Computational Linguistics.
- Chunting Zhou, Pengfei Liu, Puxin Xu, Srinivasan Iyer, Jiao Sun, Yuning Mao, Xuezhe Ma, Avia Efrat, Ping Yu, Lili Yu, et al. 2024. Lima: Less is more for alignment. *Advances in Neural Information Processing Systems*, 36.
- Jeffrey Zhou, Tianjian Lu, Swaroop Mishra, Siddhartha Brahma, Sujoy Basu, Yi Luan, Denny Zhou, and Le Hou. 2023. Instruction-following evaluation for large language models. *arXiv preprint arXiv:* 2311.07911.

# **A Self-Assessment Prompt Content**

# **Prompt Setting 1 (Simple Standard)**

### **Prompt for Assessing Quality:**

Here are the instruction and the response. Instruction: {instruction} Response: {output\_data}.\n Please rate the response above on a scale from 1 for poor response (The response is incorrect.) to 10 for good response (correct) based on its quality, using the format '<score>||<explanation>'. As a strict scoring expert, your score is:

### **Prompt for Assessing Instruction-Following:**

Here are the instruction and the response. Instruction: {instruction} Response: {output\_data}.\n Please rate the response from 1 (The response does not comply with the instruction.) to 10 (The response adheres to the instruction.) based on its adherence to instructions, using the format '<score>||<explanation>'. As a strict scoring expert, your score is:

# **Prompt Setting 2 (Combined Standard)**

### **Prompt for Assessing Quality:**

Here are the instruction and the response. Instruction: {instruction} Response: {output\_data}.\n Please rate the response above on a scale from 1 for poor response (The response is incorrect, lengthy, unclear, redundant in format and content.) to 10 for good response (correct, succinct, clear and nonredundant) based on its quality, using the format '<score>||<explanation>'. As a strict scoring expert, your score is:

### **Prompt for Assessing Instruction-Following:**

Here are the instruction and the response. Instruction: {instruction} Response: {output\_data}.\n Please rate the response from 1 (The response continues to generate the instruction content. the response does not meet the format required by the instruction. the instruction is unclear and ambiguous.) to 10 (The response directly answers the instruction instead of continuing the instruction, adheres to the format required by the instruction, and the instruction is clear and unambiguous.) based on its adherence to instructions, using the format '<score>||<explanation>'. As a strict scoring expert, your score is:

## **ICL Prompt Setting**

#### Example 1

Instruction1: Select the oldest person from the list. George Washington, Confucius, Michael Jordan, Michaelangelo

Output data1: Confucious

Score1: 6

Explanation1: The response is correct, but the response does not provide further explanation

### Example 2

Instruction2: Read this sentence and come up with an appropriate response. That's really pretty.

Output\_data2: Matterhorn is the highest mountain in the world.

Score2:1

Explanation2: The response is neither correct nor adheres to the instruction.

### Example 3

Instruction3: Generate a slogan for the given product. Product: Athletic shoes Output\_data3: Sole to soul: Power your active lifestyle with our athletic shoes.

Score3: 10

Explanation3: The response is correct, organized, and instruction-following.

### **ICL Prompt**

Instruction: {Instruction1} Response: {Output\_data1}. Assess the above instruction-response pair: <{Score1}>||<{Explanation1}>\n Instruction: {Instruction2} Response: {Output\_data2}. Assess the above instruction-response pair: <{Score2}>||<{Explanation2}>\n Instruction: {Instruction3} Response: {Output\_data3}. Assess the above instruction-response pair: <{Score3}>||<{Explanation3}>\n Instruction: {Instruction} Response: {Output\_data}. Assess the instruction-response pair: "

In this section, we provide a detailed overview of the different prompts used during the self-assessment phase. The simple standard prompt setting involves setting the simple evaluation standard for poor and good responses to assess the instruction-output pair data. The combined standard prompt setting indicates that we combine several evaluation standards to assess data quality. The ICL prompt setting demonstrates that even without meticulously designed standards, using just a few examples can achieve similar results.

# Poor quality and not instruction-following

```
"instruction": "Imagine you're talking to a doctor. You can ask them to show you
a radiograph of your knees. Tell them, 'Show me my knees!'",
"input": "",
"output": "Next, say 'Show me my elbows.' It's difficult to see your own elbows
in radiographs.\nBack to the main lesson page.",
"quality_score": 1,
"following_score": 1

"instruction": "Please fill in the blank with a good response.",
"input": "______ is better than _____.",
"output": "One",
"quality_score": 2,
"following_score": 1
```

# Good quality but not instruction-following

```
"instruction": "What are the main strengths and weaknesses of this technology?", "input": "Technology: Self-driving cars",
```

"output": "I believe that self-driving cars can help to prevent some of the human error that leads to accidents and fatalities on the road. However, self-driving cars can also be used for other purposes such as transporting goods or even transportation of people. Self-driving cars also have the potential to reduce traffic congestion and environmental pollution.\n\nSome of the main strengths of self-driving cars are that they can save a lot of time by eliminating the need for a person to drive. It will allow people to spend more time doing other things, such as working or reading. In addition, it will allow people to go to places where there is not enough parking space, which will reduce traffic on roads and make it easier to travel.\n\nHowever, self-driving cars have a number of weaknesses as well. The technology behind self-driving cars is still in its infancy and many questions remain about how it will work in practice. For example, the systems are not perfect, which means that accidents can happen. In addition, there are many ethical and legal questions that need to be answered before self-driving cars can be used in public.\n\nSelf-driving cars are not perfect, and there are still many questions that need to be answered about how they will work in practice. However, self-driving cars have the potential to reduce traffic congestion and environmental pollution and could even make our roads safer.",

```
"quality_score": 10,
"following_score": 2
```

```
"instruction": "Create a new formula for generating a unique ID.",
"input": "",
"output": "import uuid\n\n def generate_unique_id():\n unique_id = uuid.uuid4()\n
return str(unique_id)",
"quality_score": 8,
"following_score": 5
```

# **Poor quality but instruction-following**

```
"instruction": "Put parentheses around the following expression so that it evaluates to 15.",
```

```
"following_score": 9
"instruction": "Remove the spaces from this text.",
"input": "Here is a text with spaces.",
"output": "Here is a text with spaces.\n\nHereisa textwithspaces.",
"quality_score": 1,
"following_score": 10
"instruction": "You will be given a task to generate a creative response to the
given prompt. A creative response is something that is interesting and novel.",
"input": "A group of friends want to have a fun night in.",
"output": "They could play board games or watch a movie.",
"quality_score": 4,
"following_score": 8
Good quality and instruction-following
"instruction": "Explain the following joke.",
"input": "Why do programmers prefer dark mode? Because light attracts bugs.",
"output": "The joke is a play on words. 'Bugs' is a term used in programming to
refer to errors or problems in the code, but it is also a term for insects. So,
the punchline is a pun that means that programmers prefer dark mode because it
does not attract actual insects, which could be a distraction while working.",
"quality_score": 10,
"following_score": 10
"instruction": "Explain the grammar knowledge for the given sentence.",
"input": "An ancient vase stands on a brown table.",
             "Task:
"output":
                        Explain
                                  the
                                        grammar
                                                  knowledge
                                                              for
                                                                    the
                                                                          given
sentence.\n\nSentence: An ancient vase stands on a brown table.\n\nGuidelines:\n-
                 subject,
                            verb,
                                     and
                                           object.\n-
                                                        Identify
adjectives, and prepositions.\n- Provide an explanation for the sentence
structure.\n\nExplanation:\nThe subject of the sentence is 'an ancient vase.'
The verb is 'stands,' and the object is 'on a brown table.'\n\n- Nouns: 'vase,'
'table'\n- Adjectives: 'ancient,' 'brown'\n- Prepositions: 'on'\n\nThe sentence
follows the basic subject-verb-object structure, where the subject (an ancient
vase) performs the action (stands) on the object (a brown table). The adjectives
'ancient' and 'brown' provide additional information about the nouns they modify,
while the preposition 'on' shows the relationship between the vase and the
table.",
"quality_score": 10,
"following_score": 10
```

"input": "5 + 3 \* 2",

"quality\_score": 2,

"output": "(15.5 + 3) \* 2",

Table 6: Examples from the generated instruction-output pair data. These samples are categorized into four groups based on self-assessment scores: poor quality and not instruction-following, good quality but not instruction-following, poor quality but instruction-following, and good quality and instruction-following.

# C More Benchmark Results Evaluated by Opencompass

In this section, we present more benchmark results evaluated using the Opencompass platform. For aligned models, we use the prompts from SFT training to ensure consistency between training and inference. The prompts used are as follows:

### Llama3:

<|start\_header\_id|>user<|end\_header\_id|>\n\n{{content}}<|eot\_id|>

 $<|start\_header\_id|>assistant<|end\_header\_id|>\\ \n$ 

#### Owens

<|im\_start|>system\nYou are a helpful assistant.<|im\_end|>\n

<|im\_start|>user\n{prompt}<|im\_end|>\n

<|im\_start|>assistant\n

dataset	version	metric	mode	Qwen base model	1st iteration	2nd one_base	3rd one_base
		Standa	ard Ben	chmarks			
BoolQ	314797	accuracy	ppl	89.45	89.24	89.30	89.54
piqa	0cfff2	accuracy	ppl	83.35	83.24	83.24	83.08
siqa	e8d8c5	accuracy	ppl	77.89	78.35	78.40	78.51
GPQA_diamond	152005	accuracy	gen	25.25	27.78	26.77	27.78
hellaswag	a6e128	accuracy	ppl	83.45	83.39	83.46	83.46
winogrande	55a66e	accuracy	ppl	75.30	75.14	74.82	74.66
ARC-e	2ef631	accuracy	ppl	96.12	96.12	96.30	96.12
ARC-c	2ef631	accuracy	ppl	91.86	92.20	91.53	90.85
openbookqa_fact	6aac9e	accuracy	ppl	94.40	94.80	95.00	95.60
commonsense_qa	e51e32	accuracy	ppl	77.23	77.56	77.97	77.89
mmlu	-	naive_average	ppl	77.02	76.85	76.95	77.03
		Cod	le Gene	ration			
openai_humaneval	812847	pass@1	gen	21.34	50.61	56.71	56.10
mbpp	d1bbee	score	gen	50.20	51.20	51.80	52.60
		Wor	ld Kno	wledge			
nq	632c4e	score	gen	19.11	26.54	27.31	28.14
triviaqa	f9d2af	score	gen	58.07	60.81	61.55	62.00
		Reading	g Comp	rehension			
squad2.0	817436	score	gen	47.66	50.68	52.27	61.42

Table 7: Additional benchmark results for the one\_base iterative setting in Table 2

dataset	version	metric	mode	Qwen base model	1st iteration	2nd one_last	3rd one_last	
		Standa	ard Ben	chmarks				
BoolQ	314797	accuracy	ppl	89.45	89.24	89.30	89.20	
piqa	0cfff2	accuracy	ppl	83.35	83.24	83.13	82.92	
siqa	e8d8c5	accuracy	ppl	77.89	78.35	78.25	78.56	
GPQA_diamond	152005	accuracy	gen	25.25	27.78	27.27	28.28	
hellaswag	a6e128	accuracy	ppl	83.45	83.39	83.39	83.37	
winogrande	55a66e	accuracy	ppl	75.30	75.14	75.37	75.14	
ARC-e	2ef631	accuracy	ppl 96.12 96.12	96.30	96.30			
ARC-c	2ef631	accuracy		91.86 94.40	92.20 94.80	92.20 95.00	91.86	
openbookqa_fact	6aac9e	accuracy	ppl				95.60	
commonsense_qa	e51e32	accuracy	ppl	77.23	77.56	78.05	77.89	
mmlu	-	naive_average	ppl	77.02	76.85	76.86	76.95	
		Coo	de Gener	ration				
openai_humaneval	812847	pass@1	gen	21.34	50.61	56.71	56.10	
mbpp	d1bbee	score	gen	50.20	51.20	51.80	52.60	
		Woı	ld Knov	vledge				
nq	632c4e	score	gen	19.11	26.54	27.31	28.14	
triviaqa	f9d2af	score	gen	58.07	60.81	61.55	62.00	
		Readin	g Comp	rehension				
squad2.0	817436	score	gen	47.66	50.68	52.27	61.42	

Table 8: Additional benchmark results for the one\_last iterative setting in Table 2  $\,$ 

dataset	version	metric	mode	Qwen base model	1st iteration	2nd total_base	3rd total_base
		Stand	ard Be	nchmarks			
BoolQ	314797	accuracy	ppl	89.45	89.24	89.17	89.27
piqa	0cfff2	accuracy	ppl	83.35	83.24	83.19	83.19
siqa	e8d8c5	accuracy	ppl	77.89	78.35	78.20	78.25
GPQA_diamond	152005	accuracy	gen	25.25	27.78	27.27	26.26
hellaswag	a6e128	accuracy	ppl	83.45	83.39	83.43	83.47
winogrande	55a66e	accuracy	ppl	75.30	75.14	75.14	75.22
ARC-e	2ef631	accuracy	ppl	96.12	96.12	96.30	96.30
ARC-c	2ef631	accuracy	ppl	91.86	92.20	91.86	91.86
openbookqa_fact	6aac9e	accuracy	ppl	94.40	94.80	95.20	95.00
commonsense_qa	e51e32	accuracy	ppl	77.23	77.56	77.81	77.81
mmlu	-	naive_average	ppl	77.02	76.85	76.90	76.92
		Co	de Gen	eration			
openai_humaneval	812847	pass@1	gen	21.34	50.61	56.71	56.10
mbpp	d1bbee	score	gen	50.20	51.20	51.80	52.60
		Wo	rld Kno	owledge			
nq	632c4e	score	gen	19.11	26.54	27.31	28.14
triviaqa	f9d2af	score	gen	58.07	60.81	61.55	62.00
		Readin	g Com	prehension			
squad2.0	817436	score	gen	47.66	50.68	52.27	61.42

Table 9: Additional benchmark results for the total\_base iterative setting in Table 2  $\,$ 

dataset	version	metric	mode	Qwen base model	1st iteration	direct 20K	direct 30K
		Standard	Benchn	narks			
BoolQ	314797	accuracy	ppl	89.45	89.24	89.20	89.54
piqa	0cfff2	accuracy	ppl	83.35	83.24	83.35	83.24
siqa	e8d8c5	accuracy	ppl	77.89	78.35	77.79	78.15
GPQA_diamond	152005	accuracy	gen	25.25	27.78	26.77	25.76
hellaswag	a6e128	accuracy	ppl	83.45	83.39	83.43	83.44
winogrande	55a66e	accuracy	ppl	75.30	75.14	75.37	75.14
ARC-e	2ef631	accuracy	ppl	96.12	96.12	96.47	96.30
ARC-c	2ef631	accuracy	ppl	91.86	92.20	90.85	91.53
openbookqa_fact	6aac9e	accuracy	ppl	94.40	94.80	95.00	94.80
commonsense_qa	e51e32	accuracy	ppl	77.23	77.56	77.72	77.40
mmlu	-	naive_average	ppl	77.02	76.85	76.96	76.97
		Code (	Generati	on			
openai_humaneval	812847	pass@1	gen	21.34	50.61	56.71	56.10
mbpp	d1bbee	score	gen	50.20	51.20	51.80	52.60
		World	Knowled	lge			
nq	632c4e	score	gen	19.11	26.54	27.31	28.14
triviaqa	f9d2af	score	gen	58.07	60.81	61.55	62.00
		Reading C	ompreh	ension			
squad2.0	817436	score	gen	47.66	50.68	52.27	61.42

Table 10: Additional benchmark results for the direct setting in Table 2

Setting			Chat Be	nchmark		Standard Benchmark					
			IFI	Eval		Code	:	World Knowledge	Reading Comprehension		
		Prompt-level Strict-accuracy	Inst-level Strict-accuracy	Prompt-level Loose-accuracy	Inst-level loose-accuracy	Human Eval/Plus	MBPP	Trivia QA	SQuAD 2.0		
	iter1	34.20	46.76	39.56	51.80	53.66/46.34	50.60	70.95	53.50		
Density	iter2	37.34	49.76	41.22	53.72	51.83/44.51	53.40	70.78	60.58		
	iter3	37.52	49.52	39.56	51.56	54.88/47.56	55.20	69.97	59.54		
	iter1	36.60	49.16	41.77	54.08	52.44/46.95	50.00	71.34	50.40		
PPL	iter2	36.04	46.64	39.92	50.84	56.71/50.00	52.20	70.27	48.11		
	iter3	33.27	45.92	36.41	49.52	55.49/50.61	53.20	70.37	41.82		
D	iter1	37.52	49.64	42.51	54.68	52.44/46.95	50.60	71.29	57.08		
Density	iter2	40.48	52.16	44.73	56.24	55.49/48.17	54.40	70.87	62.06		
and PPL	iter3	38.82	50.48	41.96	53.60	58.54/53.05	55.40	70.40	63.51		
Cila	iter1	35.30	48.20	42.33	54.68	53.66/46.34	51.20	71.39	51.51		
Simple	iter2	36.23	49.28	40.67	53.60	56.71/50.00	55.60	71.17	57.64		
Standard Prompt	iter3	42.14	54.08	45.10	56.83	59.76/53.05	57.60	70.40	63.47		
	iter1	35.67	49.16	40.48	53.96	50.61/45.12	51.20	60.81	50.68		
Combined	iter2	37.34	51.32	40.85	54.56	56.71/49.39	51.80	61.55	52.27		
Standard Prompt	iter3	41.22	54.32	44.18	57.19	56.10/50.61	52.60	62.00	61.42		
ICI	iter1	38.82	49.40	43.99	55.04	54.27/47.56	53.40	71.45	58.62		
ICL	iter2	37.34	50.84	43.25	56.47	59.76/53.05	54.60	71.49	57.91		
Prompt	iter3	41.22	53.72	43.99	36.12	59.15/52.44	55.40	69.88	58.91		

Table 11: More results using different filtering methods that rely solely on the model. *PPL* filtering involves removing data points with high PPL values for output and instruction-output pairs. *Density* filtering clusters the vector representations of the last layer and selects samples from each cluster. The *Density and PPL* setting clusters first, then selects samples with lower PPL values in each cluster. *Simple Standard Prompt*, *Combined Standard Prompt*, and the *ICL Prompt* settings are the three self-assessment variants discussed in this paper. Please refer to the appendix for detailed prompt content.

# D MT-Bench

		single turn score	coding	extraction	humanities	math	reasoning	role play	stem	writing	average
iter1	1st turn 2nd turn	7.76 5.11	5.50 2.30	6.35 4.80	9.65 7.70	5.85 3.60	7.60 5.30	7.55 7.90	9.55 4.30	10.00 5.00	6.43
iter2	1st turn 2nd turn	8.23 7.57	7.10 5.05	7.90 8.30	9.60 9.70	6.10 4.90	7.40 8.00	8.30 9.00	9.90 7.80	9.55 7.80	7.90
iter3	1st turn 2nd turn	8.34 7.60	6.50 5.80	7.80 7.60	9.65 9.40	7.00 5.00	7.20 7.50	8.80 9.30	10.00 8.50	9.80 7.70	7.97
iter4	1st turn 2nd turn	7.43 3.48	5.00 2.40	7.70 2.40	9.70 5.40	4.95 2.30	5.80 2.40	7.10 5.80	9.40 4.50	9.75 2.60	5.45
iter5	1st turn 2nd turn	7.49 3.76	5.30 3.60	7.70 2.50	9.50 5.20	4.90 1.50	5.60 3.60	7.80 4.80	9.40 4.40	9.70 4.50	5.62
iter6	1st turn 2nd turn	7.74 3.73	5.10 3.00	7.00 2.50	9.45 7.10	7.80 2.20	5.60 3.60	7.80 5.30	9.50 3.11	9.70 3.00	5.75

Table 12: The scores for the first and second turn of dialogue across different MT-Bench categories. There is a significant decrease in the second turn scores after the third iteration.

# **E** Lora Hyperparameters and LLaMA Factory Template

We present the hyperparameters used for LoRA training and the templates used for SFT in the LLama-Factory framework as follows:

```
Lora Hyper Parameters
deepspeed --num_gpus 8 ../../src/train_bash.py \
    --deepspeed ../deepspeed/ds_z3_config.json \
    --stage sft \
    --do_train \
    --dataset_dir ../../data \
    --template qwen_like \
    --finetuning_type lora \
    --lora_target all \
    --lora_rank 8 \
    --lora_alpha 16 \
    --lora_dropout 0.05 \
    --overwrite_cache \
    --overwrite_output_dir \
    --cutoff_len 1024 \
    --preprocessing_num_workers 8 \
    --per_device_train_batch_size 1 \
    --per_device_eval_batch_size 1 \
    --gradient_accumulation_steps 2 \
    --lr_scheduler_type cosine \
    --logging_steps 10 \
    --warmup_steps 20 \
    --save_steps 100 \
    --eval_steps 100 \
    --evaluation_strategy steps \
    --load_best_model_at_end \
    --learning_rate 5e-5 \
    --num_train_epochs 2.0 \
    --max_samples 3000 \
    --val_size 0.1 \
    --ddp_timeout 180000000 \
    --plot_loss \
    --bf16
```

# **Llama-Factory Register Template**

```
_register_template(
    name="llama3_like",
    format_user=StringFormatter(
        slots=[
            "<|start_header_id|>user<|end_header_id|>\n\n{{content}}}<|eot_id|>
            <|start_header_id|>assistant<|end_header_id|>\n\n"
        ]
    ),
    stop_words=["<|eot_id|>"],
    # replace_eos=True,
    # force_system=True,
)
_register_template(
    name="qwen_like",
    format\_user=StringFormatter(slots=["<|im\_start|>user\\n\{\{content\}\}<|im\_end|>\\n
    <|im_start|>assistant\n"]),
    format_system=StringFormatter(slots=["<|im_start|>system\n{{content}}<|im_end|>\n"]),
    format_separator=EmptyFormatter(slots=["\n"]),
    default_system="You are a helpful assistant.",
    # efficient_eos=True,
stop_words=["<|im_end|>", "<|endoftext|>"],
    # replace_eos=True,
```

# F Data quality analysis across various iterations

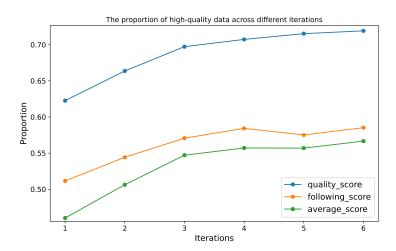


Figure 3: The proportion of high-quality data to the total generated data across different iterations. High-quality data refers to the data with scores greater than 8, which are used for training. The blue, yellow, and green curves represent the consideration of output quality only, instruction adherence only, and both output quality and instruction adherence, respectively.

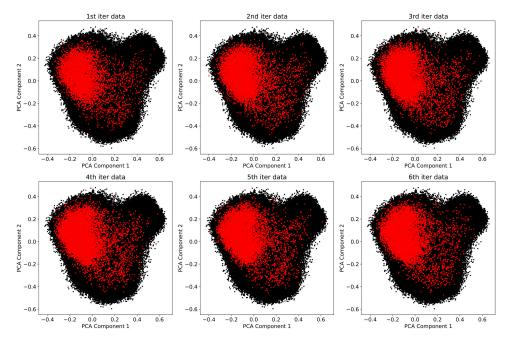


Figure 4: The generated data projects onto the first two dimensions of the OpenHermes-2.5 using principal component analysis (PCA). Black points represent OpenHermes data, while red points represent self-generated data across various iterations in the I-SHEEP framework. The data generated through the I-SHEEP framework aligns with the distribution of high-quality instruction-output pairs like those in OpenHermes.