Learning Robust Representations for Communications over Noisy Channels

Sudharsan Senthil*, Shubham Paul*, Nambi Seshadri^{†*}, and R. David Koilpillai*

*Indian Institute of Technology Madras, Chennai, India
Email: {sudharsansenthil@hotmail.com, paulshubham96@outlook.com, koilpillai@ee.iitm.ac.in}

[†]University of California San Diego, USA. Email: naseshadri@ucsd.edu

Abstract—A deep learning (DL)-based communication system offers advantages over traditional mathematically modelled systems, as the former may be jointly optimized. FCNNs (Fully Connected Neural Networks) are common Deep Learning architectures. Though they are well known to solve optimization problems, existing literature suggests that they fail to learn robust representations for communication models. This work explores the potential of FCNNs to learn an end-to-end communication system without taking any inspiration from existing classical models. The study investigates the impact of imbibing domain knowledge by varying cost functions to generate robust representations of symbols under strict power constraints. Additionally, we introduce a novel encoder structure inspired by the Barlow Twins framework. Finally, we introduce a training strategy that addresses the often-overlooked issue of training Signal to Noise Ratio (SNR) sensitivity, highlighting its importance in communication systems. We demonstrate that such a method leads to more reliable models.

Keywords: FCNN, Optimization, Coded Modulation, Autoencoders, Mutual Information, Cost Function

I. INTRODUCTION

This paper considers the design of end-to-end communication systems using deep learning [1], [2]. Deep learning has proved to be a powerful framework for analyzing and exploiting complex data patterns and has found wide-ranging applications such as classification, compression, language modelling, language translation, generation of synthetic data, denoising etc.

The design of communication systems for data transmission over noisy channels continues to be an active area of research although many aspects of the problem are well understood. For example, for channels like the band-limited or power-limited additive white Gaussian noise channel, the channel capacity or the Shannon limit which is the maximum data rate (in bits/sec/Hz) for transmission that is achievable while operating arbitrarily close to zero error rate, is well characterized [3]. Practical communication systems that perform close to the capacity limit have been designed for various transmission media such as cable, DSL, optical and wireless. These schemes rely upon state-of-the-art error control coding techniques such as Turbo codes [4], LDPC [5], or Polar codes [6] in combination with well-known modulation schemes such as Quadrature amplitude modulation (QAM) or Phase shift keying (PSK). Less well understood in an optimal sense are the impact of non-Gaussian noise, multiplicative fading and the effects of non-linearities in the transmission or receiver chain.

Most deep learning problems are focused on understanding and utilizing the structure of underlying data. In contrast, a deep learning network for reliable communications is required to add structure to the original data which is typically modelled as independent and identically distributed binary random data. This structured redundancy is necessary to combat impairments in the channel as mentioned previously. When this redundant data is transmitted over a noisy channel, another deep learning network will exploit the redundancy to decode the original data that has been impaired with a low message error rate. Recently there has been significant interest in applying deep learning tools to the design of communication systems [7]–[11] as well as using deep learning to build better codes [12], [13] and use of deep learning to come up with better decoding algorithms [14] for some of the conventional error correcting codes that doesn't lend easily to maximum likelihood decoding.

In this work, we focus on the use of autoencoders [1] to create robust latent spaces using only the tools of machine learning and communication and information theoretic bounds without resorting to explicit use of the vast literature on hand-crafted error correcting codes or their decoding methods. A primary reason to undertake this study is that unlike most of the machine learning tasks where the best achievable performance is either not known or good classic approaches are non-existent, here optimal performance theoretically achievable as well as practical schemes performing close to optimal limits are known and hence serve to benchmark machine learning performance. We study multiple techniques to build deep learning models using the following criteria

- 1) Maximizing the minimum squared Euclidean distance between distinct transmitted codewords.
- 2) Minimizing upper bound on error rate calculated using union bound.
- 3) Maximizing mutual information using the Donsker-Varadhan variational bound.
- 4) Use of Parallel encoders to create multiple representations of data and transmit them.
- 5) Minimizing KL divergence between true message and reconstructed message at randomly chosen SNR (Signal-

to-Noise Ratio).

II. END-TO-END SYSTEM MODEL

In this section, we detail the communication model under study. We also demonstrate how an Autoencoder suits the model. We also discuss the details of the Autoencoder model.

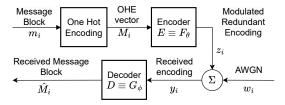


Fig. 1. End-to-End System Model

The diagram of the model is given in Fig 1. We intend to transmit a k-bit long message m from a transmitter in a noisy channel across n symbols. If n > k, we can have some redundancy in transmission and expect it to yield a better BER and BLER performance. Essentially, this mimics the behavior of block codes. We represent a binary message using One Hot Encoding (OHE), so a k-block size binary message will become 2^k -length block vector M. The mappings from message M to n-symbol codeword are learned by the Fully Connected Neural Network (FCNN) (1). This can be viewed as a case of coded modulation. An average power constraint is imposed on the encodings produced to mimic the transmit power constraint (2).

Assume we have a transmitter Tx and a receiver Rx. Let Tx transmit the encoder's output z. The relation between the input message M and the encoding z is given by (1).

$$E \equiv F_{\theta} : M \to z \tag{1}$$

$$\mathbb{E}\left[\|z^2\|\right] = n \tag{2}$$

The encoded vector $z \in \mathbb{R}^n$. Where, n = k/r, is the size of the encoded dimension or the number of symbol transmissions per message block. Throughout this paper, we keep $r = \frac{1}{2}$. The vector y received by Rx is given by (3).

$$y = z + w; w \sim \mathcal{N}(0, \sigma^2 \mathbb{I}) \tag{3}$$

$$\sigma^2 = \frac{1}{2rE_b/N_0},\tag{4}$$

Where w denotes white noise samples, throughout the paper all the experiments are carried out with AWGN channel where the variance is calculated based on (4) from the specified $\frac{E_b}{N_0}$.

$$D \equiv G_{\phi} : y \to \hat{M} \tag{5}$$

$$P_e = \frac{1}{2^k} \sum_{i=1}^{i=2^k} P(\hat{M}_i \neq M_i)$$
 (6)

The task of the decoder D as given in (5) is to find the best estimate \hat{M} using the received vector y.

III. THE AUTOENCODER MODEL

The end-to-end network's architecture is given in Fig. 2. An optimum decoder minimizes the probability of error in recovering the transmitted messages, given by (6). The parameters θ and ϕ associated with the encoder's and decoder's functions are learned during the end-to-end training to optimize cost functions in use. All the models' parameters are learned using Adam optimizer with the default learning rate of 0.001. As depicted in Fig. 2, the encoder has an initial input layer.

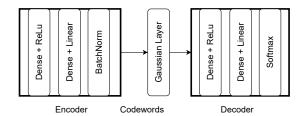


Fig. 2. End-to-End Network Architecture

The input layer accepts one-hot encoded representations of the input message M. This is followed by a hidden Dense layer that is "ReLu" activated, which in turn, is followed by a linearly activated layer and a "Batch-Norm" layer. A "Gaussian layer" is inserted to simulate the behaviour of the AWGN channel. The Decoder has one hidden layer which is "ReLu" activated followed by a linear layer and an output layer which is "softmax" activated. Note that with the softmax layer's output M^* , $\sum_{j=1}^{j=2^k} M^*[j] = 1$, where $M^*[j]$ denotes the j^{th} element. \hat{M} is the reconstructed message from M^* (7). Here, M_j refers to the j^{th} message, $j \in [0, 2^k - 1]$.

$$\hat{M} = M_{argmax_b M^*[b]} \tag{7}$$

IV. EXPERIMENTS AND RESULTS

The cost function in [7] is based on Kullback–Leibler divergence D_{KL} between the true distribution P_M and the predicted distribution Q_{M^*} for one instance. Note that, $P_M(M_b)=0$ $\forall M_b \neq M$ and $Q_{M^*}(M_b)=M^*[b]$, where $b \in [0,2^k-1]$. Eqn (9) defines the categorical cross-entropy. In (8) only $H(P_M,Q_{M^*})$ (9) depends on $\{\phi,\theta\}$ hence (10). This model results in an end-to-end performance that worsens with the increasing block size, which is undesirable.

$$D_{KL}(P_M \mid\mid Q_{M^*}) = \sum_{b=0}^{b=2^k-1} P_M(M_b) log(\frac{P_M(M_b)}{Q_{M^*}(M_b)})$$
(8)

$$H(P_M, Q_{M^*}) = -\sum_{b=0}^{b=2^k-1} P_M(M_b) log(Q_{M^*}(M_b))$$
 (9)

$$\min_{\phi,\theta} D_{KL}(P_M \mid\mid Q_{M^*}) = \min_{\phi,\theta} H(P_M, Q_{M^*})$$
 (10)

It can be observed from Fig. 3 that the performance of the

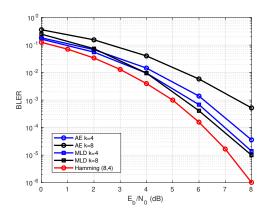


Fig. 3. AE models proposed in [7] vs Maximum-Likelihood Decoders

model in [7] falls short of the performance achieved by the neural encoder followed by a maximum likelihood decoder (11). This indicates that the learned neural decoders may not be optimal. Additionally, the performance of the neural encoder with ML-Decoder is not comparable to that of Hamming (8,4), raising questions about the optimality of the encoders. To address this, we suggest novel cost functions for learning the encoder's parameters. Our results demonstrate that models utilizing customized loss functions exhibit significantly enhanced performance. Furthermore, we propose a new encoder structure based on Barlow Twins. Lastly, we introduce a new training strategy that approaches the performance level of Hamming (8,4).

$$\hat{M}_i = argmax_{M_i} P(y_i|M_i) \tag{11}$$

$$P(y_i|M_i) = P_{y_i|Z=z_i}(y_i|Z=z_i) \sim \mathcal{N}(z_i, \sigma^2 \mathbb{I})$$
 (12)

$$P_z(z_i) = \frac{1}{M} \tag{13}$$

A. Cost Functions for Encoders

As pointed out in the literature, ([12], [15]), straightforward use of FCNNs may not perform better than repetition codes. However, the integration of customized cost functions informed by domain knowledge presents an avenue to guide the model learning process. This approach conduces to a more methodical training methodology, mitigating the risk of optimizers getting ensnared in some local minima. Consequently, the resultant models exhibit enhanced performance when compared to those trained using straightforward methodologies.

Type I: Maximizing Mutual Information: The maximization of mutual information between transmitted codewords and received vectors at the receiver (Rx) can reduce the block error rate (BLER) and bit error rate (BER) in end-to-end communication systems, as evidenced in the work by [16]. In the study [17], MINE (Mutual Information Neural Estimation) [18] was employed to estimate the mutual information between learned codewords and received vectors (14). However, the applicability of MINE for mutual information estimation di-

minishes as the block size increases. Additionally, effectively using MINE for mutual information estimation requires extensive hyperparameter tuning and is computationally intensive. Instead, we propose adopting the Weak Law of Large Numbers (WLLN) (15) to approximate mutual information, given complete knowledge of the channel's distribution and codewords' distribution (13). Subsequently, the parameter θ can be optimized to maximize the $I_{\theta}(Z;Y)$ (I(Z; Y)-estimate).

$$I(Z;Y) = \mathbb{E}_{P_{zy}} \left[\log \frac{P_{zy}(z,y)}{P_z(z)P_y(y)} \right]$$
 (14)

$$I_{\theta}(Z;Y) = \frac{1}{N} \sum_{i=1}^{i=N} \log \frac{P_{zy}(z_i, y_i)}{P_z(z_i) P_y(y_i)}; I_{\theta}(Z;Y) \approx I(Z;Y)$$
(15)

A lower bound on MI can be derived from Donsker-Varadhan's MI variational bound (16) by using T^* which is different from the optimal T. We substitute the dot-product between codewords and channel output as T^* in (16). Similar to using $I_{\theta}(Z;Y)$, θ can be optimized by maximizing $I^*(Z;Y)$ (17-18) which is a lower bound on I(Z; Y).

$$I(Z;Y) = \sup_{T \in \mathcal{F}} \left(\mathbb{E}_{P_{zy}}[T(z,Y)] - \log \mathbb{E}_{P_z P_y} \left[e^{T(z,y)} \right] \right) \tag{16}$$

$$I^{*}(Z;Y) = \mathbb{E}_{P_{zy}}[T^{*}(z,y)] - \log \mathbb{E}_{P_{z}P_{y}} \left[e^{T^{*}(z,y)} \right]$$
 (17)

$$I^*(Z;Y) < I(Z;Y) \tag{18}$$

where $T^*(z, y) = z.y$

Steps 5 and 6 in Algorithm 1 generate N samples of z_i and y_i to estimate I(Z; Y). In the 2^{nd} term in (16), one can mix and match the pairs to have independent samples of z_i and y_i . From experiments, we found out that varying a secondary learning factor F^l associated with only MI-maximization in cost functions leads to better performance. We keep $F^l = 100$ and N = 1600.

Type II: Maximizing Pairwise Distance: In addition to maximizing the MI estimate or MI-lower bound, the encoder's parameters can be optimized by maximizing the pairwise distances between the learned codewords. This can be done by maximizing the sum of squares of pairwise distances (19) and by minimizing the union-bound on error probability (20). We shall term the former model obtained as *d-Max* model. More details on the bound (20) can be found in [19].

$$D_{\theta}(Z) = \sum_{i=1}^{i=2^k} \sum_{j=1}^{j=2^k} ||z_i - z_j||^2$$
 (19)

$$U_{\theta}(Z) = \sum_{i=1}^{i=2^k} \sum_{j=1}^{j=2^k} \exp \frac{-\|z_i - z_j\|^2}{2\sigma^2}$$
 (20)

Type III: Power Constraint: Along with different combinations of proposed cost functions, a term that enforces unit

average power constraint on the codewords is used in place of a batch-normalization layer (21).

$$P_{\theta}(Z) = \left| \frac{1}{2^k} \sum_{i=1}^{i=2^k} ||z_i^2|| - n \right|$$
 (21)

$$L_{\theta,\phi}[P_M, Q_{M^*}] = H(P_M, Q_{M^*}) \tag{22}$$

In Fig 4. we observe the performance obtained upon using union-bound along with an MI estimate this gives the best performance, refer to Algorithm 1. In step 9 $L_{\theta,\phi}[P_M,Q_{M^*}]$ comes from (22) . Fig. 5 shows the underperforming cost functions compared to Union bound and MI-estimate. Upon pairing the encoding cost functions with the batch normalization layer, the performance improvement becomes less visible as shown in Fig. 6. Algorithm 1 contains training with U(Z) and $I_{\theta}(Z;Y)$ and training with D(Z) and $I^*(Z;Y)$ is very similar and hence not included here.

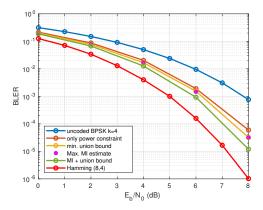


Fig. 4. BLER performance with varying Loss Functions and Customised Power Constraints

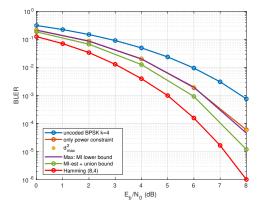


Fig. 5. BLER performance with varying Loss Functions which are underperforming in comparison.

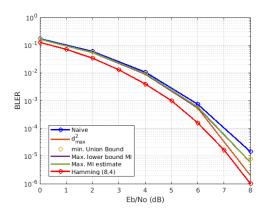


Fig. 6. BLER performance for varying cost functions with Batch Norm Power Constraints

Algorithm 1 Training with I(Z;Y), U(Z) and P(Z)

```
1: \frac{E_b}{N_0} \leftarrow input;
     while epoch < maxepochs do
          z = F_{\theta}(M); w \leftarrow AWGN(\sigma); y = z + w
 3:
          for i < N do
 4:
             z_i = F_{\theta}(M_{i\%2^k}) \; ; \; w_i \leftarrow AWGN(\sigma)
 5:
             y_i = z_i + w_i
 6:
 7:
          end for
         Y = \{y_1, y_2...y_N\} ; Z = \{z_1, z_2...z_N\} ; M^* = D_\phi(y) C = -L_{\theta,\phi}[M,M^*] - U_\theta - P_\theta(Z) + F^lI_\theta(Z;Y) ;
 8:
 9:
          \{\theta, \phi\}_{epoch+1} \leftarrow \{\theta, \phi\}_{epoch} + \{\nabla_{\theta}C, \nabla_{\phi}C\}
10:
11: end while
```

B. Barlow Twin based Encoder Structure

Inspired by [20] instead of having one FCNN rate-1/2 encoder, having two parallel rate-1 encoders $F_{\theta_1}^1$, $F_{\theta_2}^2$ (23) that are disconnected from each other improves the performance from [7] Fig. 7. Note that splitting the encoder decreases the number of learnable parameters. But, naively splitting the encoder any further wouldn't help. In step 1 in Algorithm 2, z is created by concatenating z_1 and z_2 .

$$F_{\theta} \equiv F_{\theta_1}^1 F_{\theta_2}^2 : M \to z \tag{23}$$

C. Randomized Training SNRs

One can train one end-to-end system for every SNR in a range but this is not feasible, so instead we can train an encoder-decoder with a fixed SNR and evaluate it across a range of SNRs but the performance of these networks is heavily influenced by the training SNR. Fig. 8. This implies that the models fail to generalize well over the "untrained" SNRs. To overcome this problem, we suggest uniformly-randomly sampling from a range of SNRs in our case $\frac{E_b}{N_0}$ from 0 dB to 12 dB to train the model once and keep doing this iterative until the model converges, refer Algorithm 3. Step 3 in Algorithm

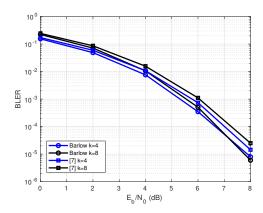


Fig. 7. BLER performance of Barlow Twin based structure vs [7]

Algorithm 2 Training Barlow-Twins Network

```
\begin{array}{l} \text{1: } \frac{E_b}{N_0} \leftarrow input \ ; \\ \text{2: while } \text{epoch} < \text{maxepochs do} \\ \text{3: } z_1 = F_{\theta_1}^1(M); \ z_2 = F_{\theta_2}^2(M) \ ; \ z = z_1 z_2 \\ \text{4: } w \leftarrow AWGN(\sigma) \ ; \ y = z + w \\ \text{5: } M^* = D_{\phi}(y); \ C = -L_{\theta,\phi}[M,M^*] \ ; \\ \text{6: } \{\theta_1,\theta_2,\phi\} \leftarrow \{\theta_1,\theta_2,\phi\} + \{\nabla_{\theta_1}C,\nabla_{\theta_2}C,\nabla_{\phi}C\} \\ \text{7: end while} \end{array}
```

3, σ is calculated based on $\frac{E_b}{N_0}$ (4) Fig. 9 presents the best performance so far achieved using only FCNNs to the best of authors' knowledge. We will term this the *RTM*. Fig. 10

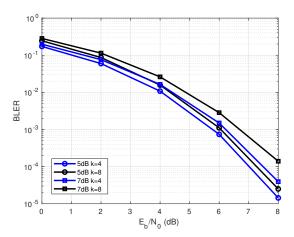


Fig. 8. BLER performance of networks trained at 5dB vs 7dB

shows that randomized training yields improved encoder and decoder combinations. This is evident as the performance is even closer to the ML decoder than the model from [7]. Note that, Maximum-Likelihood Decoder performance lies exactly on top of Randomized-Noise trained networks for K=4, but it becomes better for K=8. However, there was no visible improvement using randomized noise training with Barlow

twins. All the experiments in this subsection are carried out with the same "naive" AE architecture as in Fig. 2.

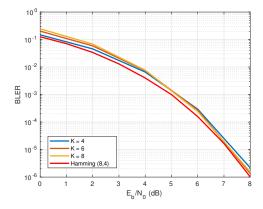


Fig. 9. BLER performance of networks trained with random-noise

Algorithm 3 Randomized Training

```
1: while epoch < maxepochs do

2: \frac{E_b}{N_0} \leftarrow uniform[1, 12]dB;

3: w \leftarrow AWGN(\sigma(\frac{E_b}{N_0}));

4: z = F_{\theta}(M); y = z + w

5: M^* = D_{\phi}(y); C = -L_{\theta,\phi}[M, M^*];

6: \{\theta, \phi\}_{epoch+1} \leftarrow \{\theta, \phi\}_{epoch} + \{\nabla_{\theta}C, \nabla_{\phi}C\}

7: end while
```

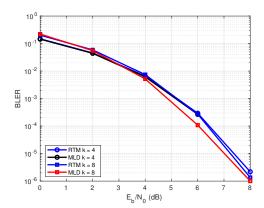


Fig. 10. BLER performance of Random-noise trained vs ML-Decoders

V. LATENT SPACE OR CODEWORD ANALYSIS

Autoencoders generate transmitted codewords in their latent space, as illustrated in Fig. 2. In this section, we explore and analyze the properties of the latent space. As discussed in the preceding subsections, the decoder's performance is significantly influenced by the obtained codewords. The n-dimensional codewords reside on the surface of an n-dimensional hyper-surface.

	d_{min}	$N_{d_{min}}$	d_{avg}	$N_{d_{avg}}$	d_{max}	$N_{d_{avg}}$
RTM	3.97	4	3.99	2	5.98	2
d-Max model	3.46	2	3.97	2	5.75	2
TABLE I						

PAIRWISE MINIMUM DISTANCE

Effective decoder performance is achieved when the distance between codewords is maximized, as smaller distances increase the susceptibility to errors caused by noise. Practical codewords for a power-limited transmitter are obtained by imposing power constraints, as detailed in the preceding section. Furthermore, we have examined models' Block Error Rate (BLER) performance under varying power constraints. Specifically, we have analyzed and compared codewords from two models. Fig. 11-a illustrates the pairwise mutual distance of codewords for the *RTM* model, while Fig. 11-b shows the same for the *d-Max*. As noted in the previous section, the randomized network exhibited the best BLER performance.

Analyzing Fig. 11, we observe that randomized training leads to nearly equidistant codewords on the hypersphere. In contrast, the *d-Max* model achieves varying levels of separation between codewords, resulting in inconsistent performance. We observe upon closer analysis that the RTM model has a larger minimum distance (=3.97) than the d_{max} model (=3.46). And, the d_{max} model has a lesser number of codewords (=2) that lie on the said minimum distance than the RTM model (=4). Table I details the distance properties. Further study of this is deferred to a future work.

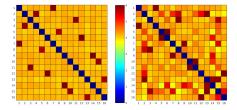


Fig. 11. Pairwise mutual distance between codewords produced by the AE-based models. (a): *RTM* (b): *d-Max* model

VI. CONCLUSIONS AND FUTURE WORK

In this work, we have demonstrated that FCNNs can be effectively utilized to learn an end-to-end redundant communication system without any inspiration from existing classical Encoder-Decoder algorithms. We have studied the impact of varying cost functions on improving codewords performance with hard power constraints. We have also demonstrated a new encoder structure based on the Barlow-twins philosophy to build a less complex and better-performing encoder. In the end, we show the performance achieved with randomized training is the best so far and is very close to the ML-Decoder's performance on the learned codewords.

Future works in this domain will study the larger block lengths. We would also like to springboard on this work to move to cases that study MIMO, and fading channels and further extend to interference-limited channels.

REFERENCES

- M. A. Kramer, "Nonlinear principal component analysis using autoassociative neural networks," *AIChE Journal*, vol. 37, no. 2, pp. 233–243, Feb. 1991.
- [2] I. Goodfellow, Y. Bengio, and A. Courville, *Deep Learning*. MIT Press, 2016, http://www.deeplearningbook.org.
- [3] C. Shannon, "Communication in the presence of noise," Proceedings of the IEEE, vol. 72, no. 9, pp. 1192–1201, 1984.
- [4] C. Berrou, A. Glavieux, and P. Thitimajshima, "Near shannon limit error-correcting coding and decoding: Turbo-codes. 1," in *Proceedings of ICC* '93 IEEE International Conference on Communications, vol. 2, 1993, pp. 1064–1070 vol.2.
- [5] T. Richardson, M. Shokrollahi, and R. Urbanke, "Design of capacity-approaching irregular low-density parity-check codes," *IEEE Transactions on Information Theory*, vol. 47, no. 2, pp. 619–637, 2001.
- [6] E. Arikan, "Channel polarization: A method for constructing capacity-achieving codes for symmetric binary-input memoryless channels," *IEEE Transactions on Information Theory*, vol. 55, no. 7, pp. 3051–3073, 2009.
- [7] T. O'Shea and J. Hoydis, "An introduction to deep learning for the physical layer," *IEEE Transactions on Cognitive Communications and Networking*, vol. 3, no. 4, pp. 563–575, 2017.
- [8] T. J. O'Shea, K. Karra, and T. C. Clancy, "Learning to communicate: Channel auto-encoders, domain specific regularizers, and attention," in 2016 IEEE International Symposium on Signal Processing and Information Technology (ISSPIT), 2016, pp. 223–228.
- [9] V. Raj and S. Kalyani, "Backpropagating through the air: Deep learning at physical layer without channel models," *IEEE Communications Letters*, vol. 22, no. 11, pp. 2278–2281, 2018.
- [10] V. Raj, N. Nayak, and S. Kalyani, "Deep reinforcement learning based blind mmwave mimo beam alignment," *IEEE Transactions on Wireless Communications*, vol. 21, no. 10, pp. 8772–8785, 2022.
- [11] Y. Jiang, H. Kim, H. Asnani, S. Kannan, S. Oh, and P. Viswanath, "Joint channel coding and modulation via deep learning," in 2020 IEEE 21st International Workshop on Signal Processing Advances in Wireless Communications (SPAWC), 2020, pp. 1–5.
- [12] —, "Turbo autoencoder: Deep learning based channel codes for point-to-point communication channels," 2019. [Online]. Available: https://arxiv.org/abs/1911.03038
- [13] Y. Jiang, H. Kim, H. Asnani, S. Oh, S. Kannan, and P. Viswanath, "Feedback turbo autoencoder," in ICASSP 2020 2020 IEEE International Conference on Acoustics, Speech and Signal Processing (ICASSP), 2020, pp. 8559–8563.
- [14] E. Nachmani, Y. Be'ery, and D. Burshtein, "Learning to decode linear codes using deep learning," in 2016 54th Annual Allerton Conference on Communication, Control, and Computing (Allerton), 2016, pp. 341–346.
- [15] Y. Jiang, H. Kim, H. Asnani, S. Kannan, S. Oh, and P. Viswanath, "Learn codes: Inventing low-latency codes via recurrent neural networks," in *ICC* 2019 2019 IEEE International Conference on Communications (ICC), 2019, pp. 1–7.
- [16] R. Fritschek, R. F. Schaefer, and G. Wunder, "Neural mutual information estimation for channel coding: State-of-the-art estimators, analysis, and performance comparison," 2020. [Online]. Available: https://arxiv.org/abs/2006.16015
- [17] —, "Deep learning for channel coding via neural mutual information estimation," 2019. [Online]. Available: https://arxiv.org/abs/1903.02865
- [18] M. I. Belghazi, A. Baratin, S. Rajeswar, S. Ozair, Y. Bengio, A. Courville, and R. D. Hjelm, "Mine: Mutual information neural estimation," 2021. [Online]. Available: https://arxiv.org/abs/1801.04062
- [19] R. G. Gallager, Principles of Digital Communication. Cambridge University Press, 2008.
- [20] J. Zbontar, L. Jing, I. Misra, Y. LeCun, and S. Deny, "Barlow twins: Self-supervised learning via redundancy reduction," 2021. [Online]. Available: https://arxiv.org/abs/2103.03230