# Showing LLM-Generated Code Selectively Based on Confidence of LLMs

JIA LI d<sup>3</sup>, School of Computer Science, Peking University, China YUQI ZHU, Academy of Military Sciences, China YONGMIN LI, GE LI, and ZHI JIN, School of Computer Science, Peking University, China

Large Language Models (LLMs) have shown impressive abilities in code generation, but they may generate erroneous programs. Reading a program takes ten times longer than writing it [20]. Showing these erroneous programs to developers will waste developers' energies and introduce security risks to software.

To address the above limitations, we propose HONESTCODER, a novel LLM-based code generation approach. HONESTCODER selectively shows the generated programs to developers based on LLMs' confidence. The confidence provides valuable insights into the correctness of generated programs. To achieve this goal, we propose a novel approach to estimate LLMs' confidence in code generation. It estimates confidence by measuring the multi-modal similarity between LLMs-generated programs.

We collect and release a multilingual benchmark named TRUTHCODEBENCH, which consists of 2,265 samples and covers two popular programming languages (*i.e.*, Python and Java). We apply HONESTCODER to four popular LLMs (*e.g.*, DeepSeek-Coder and Code Llama) and evaluate it on TRUTHCODEBENCH. Based on the experiments, we obtain the following insights. **①** HONESTCODER can effectively estimate LLMs' confidence and accurately determine the correctness of generated programs. For example, HONESTCODER outperforms the state-of-the-art baseline by 27.79% in AUROC and 63.74% in AUCPR. **②** HONESTCODER can decrease the number of erroneous programs shown to developers. Compared to eight baselines, it can show more correct programs and fewer erroneous programs to developers. **③** Compared to showing code indiscriminately, HONESTCODER only adds slight time overhead (approximately 0.4 seconds per requirement). **④** We discuss future directions to facilitate the application of LLMs in software development. We hope this work can motivate broad discussions about measuring the reliability of LLMs' outputs in performing code-related tasks.

## CCS Concepts: • Computing methodologies $\rightarrow$ Neural networks; • Software and its engineering $\rightarrow$ Automatic programming.

Additional Key Words and Phrases: Code Generation, Large Language Models

#### **ACM Reference Format:**

#### **1 INTRODUCTION**

Large Language Models (LLMs) [12, 22, 27] have been widely used in code generation. For example, GitHub Copilot [9], an LLM-based code generation tool, is regularly utilized by developers from over 10,000 organizations [28]. However, LLMs may produce erroneous programs [6, 37]. Showing these erroneous programs to developers leads to two negative consequences. **O** Wasting developers' energies. Reading a program takes ten times longer than writing it [20]. Developers waste more time reading and testing erroneous programs than writing them. **O** Introducing the security risks. LLM-generated erroneous programs have unexpected behaviors and may crash on unknown

Permission to make digital or hard copies of all or part of this work for personal or classroom use is granted without fee provided that copies are not made or distributed for profit or commercial advantage and that copies bear this notice and the full citation on the first page. Copyrights for components of this work owned by others than the author(s) must be honored. Abstracting with credit is permitted. To copy otherwise, or republish, to post on servers or to redistribute to lists, requires prior specific permission and/or a fee. Request permissions from permissions@acm.org.

Conference acronym 'XX, June 03-05, 2018, Woodstock, NY

<sup>© 2018</sup> Copyright held by the owner/author(s). Publication rights licensed to ACM.

ACM ISBN 978-1-4503-XXXX-X/18/06...\$15.00

https://doi.org/XXXXXXXXXXXXXXX

Jia Li 3, Yuqi Zhu, Yongmin Li, Ge Li, and Zhi Jin

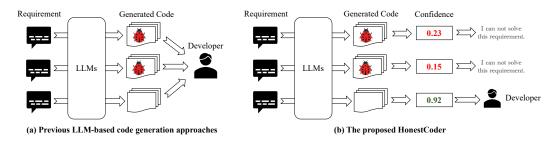


Fig. 1. The comparison of (a) previous LLM-based code generation approaches and (b) our HONESTCODER. Previous approaches indiscriminately show developers the generated code, including the erroneous code. In contrast, HONESTCODER selectively shows the generated code based on LLMs' confidence. When LLMs are uncertain, HONESTCODER outputs "I can not solve this requirement".

inputs. Extensive LLM-generated erroneous programs remain a widespread and growing risk to the software infrastructure.

To address the above limitations, we propose HONESTCODER, a novel LLM-based code generation approach. Our motivation is that a critical aspect of human intelligence is to express confidence in a problem [5]. The confidence provides valuable insights into the reliability of responses. Inspired by this observation, HONESTCODER aims to estimate LLMs' confidence and selectively show the LLM-generated code based on the confidence. The higher the confidence, the greater the probability that LLMs will generate the correct code for requirements. Figure 1 compares previous code generation approaches and HONESTCODER. Previous approaches [12, 15, 18] indiscriminately show developers LLM-generated programs, including erroneous programs. In contrast, HONESTCODER only shows the generated programs when LLMs are confident. When LLMs are uncertain, the generated programs probably are erroneous, and HONESTCODER just outputs "I can not solve this requirement". We think that HONESTCODER has the following advantages:

- **Improving developers' productivity.** HONESTCODER builds more efficient human-machine collaborative programming, where LLMs only output trustworthy programs and refuse to answer uncertain requirements. It saves developers' energy spent in reading and testing LLMs' erroneous programs. Developers can focus on solving complex requirements and leave other requirements to LLMs.
- **Profound implications.** HONESTCODER reveals the confidence of LLMs in code generation and inspires many promising code generation techniques, *e.g.*, selective retrieval-augmented generation and human-in-the-loop generation. The idea of HONESTCODER can also be applied to other code-related tasks (*e.g.*, vulnerability detection [44]) and motivate broad discussions. In Section 9, we discuss these implications in detail.

The main challenge in implementing HONESTCODER is how to estimate the LLMs' confidence in code generation. The existing similar work [32] is initially designed for natural language generation and has shown sub-optimal performance in code generation. Therefore, we propose a new confidence estimation approach. Our motivation is that high confidence typically leads to consistent answers. For example, if humans are confident about a question (*e.g.*, What shape is the Earth?), they are convinced of the answer (*e.g.*, sphere) regardless of how many times they are asked. Otherwise, if uncertain, they might arbitrarily make up disparate answers (*e.g.*, cube, pyramid). A similar phenomenon has been observed in LLMs [8, 42]. Inspired by this observation, our approach estimates LLMs' confidence in two steps. First, given a requirement, we independently sample multiple programs from LLMs. These programs represent LLM's multiple attempts to solve the requirement. Second, we employ a *multi-modal estimator* to comprehensively measure the Showing LLM-Generated Code Selectively Based on Confide Ramfelebres acronym 'XX, June 03-05, 2018, Woodstock, NY

similarities between programs from multiple modalities (*e.g.*, lexical, syntactic, and semantic levels). The average of code similarities is considered the LLMs' confidence in the requirement.

To evaluate HONESTCODER, we collect and release an evaluation benchmark named TRUTHCODEBENCH. TRUTHCODEBENCH covers two programming languages (*i.e.*, Python and Java) and consists of 2,265 samples. Each sample comprises a human-written requirement and LLM-specific labels (*i.e.*, passed or failed). The labels indicate whether the specific LLMs can generate the correct programs for requirements. We study four popular LLMs, including DeepSeek-Coder-Instruct [12] (1.3B, 6.7B) and Code Llama-Instruct [27] (13B, 7B). Detailed information about TRUTHCODEBENCH is provided in Section 4. During the evaluation, given a requirement, we use HONESTCODER to predict whether to show the generated programs. We expect that HONESTCODER only shows the generation results of passed requirements and refuses failed requirements. Thus, we leverage two evaluation metrics (*i.e.*, AUROC [30] and AUCPR [29]) to evaluate the correlation between HONESTCODER's predictions and labels. The stronger the correlation, the more valuable the HONESTCODER's predictions.

We conduct a large-scale study upon TRUTHCODEBENCH and yield the following observations. O HONESTCODER can effectively estimate LLMs' confidence and accurately determine the functional correctness of generated programs. For example, HONESTCODER outperforms the state-of-the-art baseline by 27.79% in AUROC and 63.74% in AUCPR. O HONESTCODER can decrease the number of erroneous programs shown to developers. Compared to eight baselines, it can show more correct programs and fewer erroneous programs. We explore the other eight variants of HONESTCODER and compare them to HONESTCODER. The results show the superiority HONESTCODER. We measure the time efficiency of HONESTCODER. Compared to showing code indiscriminately, HONESTCODER adds slight time overhead (approximately 0.4 seconds). We discuss future directions to facilitate the application of LLMs in software development. We hope this work can motivate broad discussions about measuring the reliability of LLMs' outputs in performing code-related tasks.

Our contributions are summarized below.

- We propose a novel code generation approach named HONESTCODER, which selectively shows LLM-generated programs to developers based on LLMs' confidence.
- To implement HONESTCODER, we propose a new approach to estimating the LLMs' confidence in code generation. The confidence provides valuable insights into the correctness of the generated programs.
- We release a multilingual benchmark TRUTHCODEBENCH, to evaluate HONESTCODER and facilitate future research. It comprises 2,265 samples and covers two programming languages and four popular LLMs.
- We conduct a large-scale study on TRUTHCODEBENCH and show the effectiveness of HONEST-CODER. We discuss the future directions of our work to facilitate the application of LLMs in software development.

#### 2 MOTIVATING EXAMPLES

In this section, we describe our motivations through some statistics.

**Existing LLMs may generate erroneous programs.** We select a popular LLM - DeepSeek Coder-6.7B (abbr. DS-Coder) and evaluate it on two popular benchmarks (*i.e.*, HumanEval [4] and MBPP [3]). DS-Coder generates a program per requirement in benchmarks. The evaluation results are shown in Figure 1 (a). DS-Coder fails to solve 41% and 34% of requirements in both benchmarks, respectively. The main reason for the failed programs is functional errors.

Showing the erroneous programs will waste developers' energy. Reading a program takes ten times longer than writing it [20]. In practice, developers spend more energy reading and testing

Jia Li J, Yuqi Zhu, Yongmin Li, Ge Li, and Zhi Jin

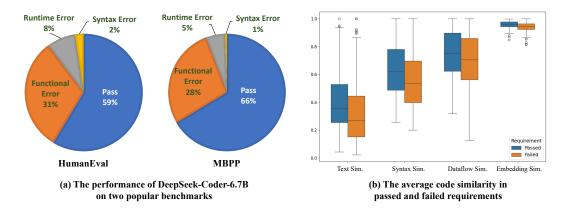


Fig. 2. (a) The performance of a popular LLM - DeepSeek Coder-6.7B on two popular benchmarks [3, 4]. It may generate programs with errors (*e.g.,* functional errors). (b) The similarity distribution between programs in passed/failed requirements. The programs in passed requirements are more deterministic (*i.e.,* higher similarity) than the ones in failed requirements.

erroneous programs than writing correct versions. Besides, many programs are not equipped with testing environments during development. This makes it more difficult to detect these erroneous programs.

To address the above limitation, we propose a novel code generation approach named HONEST-CODER. HONESTCODER selectively shows LLM-generated programs based on LLMs' confidence. The confidence indicates the probability that LLMs generate correct programs. To implement HONESTCODER, we propose a approach to estimating LLMs' confidence in code generation. Next, we describe the motivation for our confidence estimation approach.

LLMs tend to generate deterministic programs when they are confident of solving the requirements. Our idea is inspired by an observation that if humans are confident about a question (*e.g.*, In which year was the first public release of Python released?), their answers are deterministic (*e.g.*, 1991) despite how many times they are asked. Otherwise, if humans are uncertain, they might make up disparate answers (*e.g.*, 1989, 1994). LLMs also show similar behavior on question answering [8, 42].

To validate that the above phenomenon also occurs in code generation, we collect the programs generated by DS-Coder in HumanEval and MBPP. DS-Coder generates N (N = 20 in this paper) programs for each requirement. The temperature for sampling is 1. If at least one of N programs passes all test cases, this requirement is passed. Otherwise, it is failed. Then, we compute the average similarities between N programs in passed and failed requirements as follows.

AvgSim = 
$$\frac{1}{N(N-1)} \sum_{i=1}^{N} \sum_{j=1}^{N} \text{Sim}(c_i, c_j) \quad i \neq j$$
 (1)

where  $c_i$  and  $c_j$  are the *i*-th and *j*-th generated program for a requirement. Sim(·) is a similarity metric. Inspired by related studies [19, 25], we set four similarity metrics: text similarity, syntax similarity, dataflow similarity, and embedding similarity. They measure the similarity between two programs from different modalities (*i.e.*, code sequences, abstract syntax trees, data flows, and embedding vectors). The detailed definitions of these metrics are in Section 3.3.

The results are shown in Figure 2 (b). We can see that the code similarities in passed requirements are greater than the ones in failed requirements. It means that LLMs are prone to generate more deterministic (*i.e.*, more similar) programs when their outputs are correct. Based

Showing LLM-Generated Code Selectively Based on Confider@amofellehovesacronym 'XX, June 03-05, 2018, Woodstock, NY

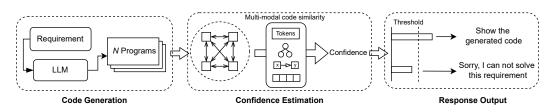


Fig. 3. An overview of HONESTCODER. Given a requirement, it samples multiple programs from LLMs (Section 3.2). Then, it leverages an estimator to estimate the LLMs' confidence by measuring the multi-modal similarities between sampled programs (Section 3.3). Finally, it determines whether to show the generated programs based on confidence (Section 3.4).

on this finding, we propose to estimate the confidence of LLMs based on the similarity between generated programs. The higher the code similarity, the greater the confidence of LLMs.

### 3 HONESTCODER

This section describes the proposed HONESTCODER. We show an overview of HONESTCODER and then describe its details.

### 3.1 An Overview of HonestCoder

HONESTCODER is an LLM-based code generation approach. Unlike previous approaches, given a requirement, it can estimate the LLMs' confidence in the requirement and selectively show the generated programs to developers. Figure 3 shows an overview of HONESTCODER. Its pipeline consists of the following three stages:

- Code Generation (Section 3.2). Given a requirement, we leverage an LLM to generate N (N > 1) programs. These programs denote multiple attempts by the LLM to solve the requirement.
- **Confidence Estimation (Section** 3.3). A multi-modal estimator is designed to estimate the confidence of LLMs by measuring the multi-modal similarity between sampled programs. The higher the similarity, the greater the confidence of LLMs.
- **Response Output (Section 3.4).** Based on the confidence of LLMs, it determines whether to show the generated programs. When the confidence is greater than a threshold, it shows programs. Otherwise, it outputs a refusal.

#### 3.2 Code Generation

In this stage, we leverage an LLM to generate N (N > 1) programs for a requirement. The generated programs denote multiple attempts by the LLM to solve the requirement. Specifically, we employ a popular sampling algorithm - temperature sampling [1]. The motivations for choosing temperature sampling are two-fold. First, temperature sampling introduces randomness into the decoding process and can sample diverse answers based on LLMs' logits. It is beneficial to reveal the uncertainty of LLMs [8, 43]. Second, temperature sampling is a mainstream way to liberate the coding ability of LLMs and has been widely employed in code generation [12, 27, 45].

We want to clarify that the above sampling aims to facilitate confidence estimation and is invisible to developers. If HONESTCODER finally determines that LLMs are uncertain, these sampled programs will not be shown to developers. Besides, sampling can be parallelized, so it does not add extra time overheads. We measure the time efficiency of HONESTCODER in Section 7.1 and tune the default sampling size N to 20.

#### 3.3 Confidence Estimation

Algorithm 1 The workflow of our estimator.

```
1: Input: A set of sampled programs C
2: Output: A confidence score
3: N \leftarrow \text{Len}(\mathbb{C}) // \text{Len}() is a function returning the number of elements in a list
4: Sim_list \leftarrow []
5: for i = 1 to N do
       for j = 1 to N do
6:
          if i \neq j then
7:
             c_i \leftarrow \mathbf{C}[i], c_i \leftarrow \mathbf{C}[j]
8:
             Compute Sim(c_i, c_i) Using Equation 2
9:
             Append Sim(c_i, c_i) to Sim_list
10:
          end if
11:
       end for
12:
13: end for
14: Confidence \leftarrow SUM(Sim_list)/Len(Sim_list)
15: return Confidence
```

This stage aims to estimate the LLMs' confidence in code generation. The confidence reflects the probability that LLMs can generate the correct programs for the requirement. As discussed in Section 2, LLMs tend to generate deterministic programs when they are confident. Conversely, the generated programs typically are disparate when LLMs are uncertain. Thus, our estimator estimates LLMs' confidence by measuring the similarity between sampled programs.

The key challenge in implementing the estimator is to accurately measure the similarity between programs. We think that a good estimator should satisfy two principles:

- **Comprehensive.** The similarity between programs is often reflected at different levels, *e.g.*, text surfaces, syntactic structures and semantic embeddings. Thus, our estimator should measure the code similarity in a comprehensive view. A narrow perspective may result in false results.
- **General.** LLMs are emerging and employed to generate programs across various domains. Therefore, our estimator should be generalizable across domains and easily applicable to different LLMs.

However, no existing studies fulfill both principles. Traditional code similarity metrics (*e.g.*, BLEU [23] and CodeBLEU [25]) fall into narrow perspectives (*e.g.*, text surfaces or syntactic structures) and struggle to provide comprehensive measurements. Deep learning-based approaches are typically task-specific (*e.g.*, code clone detection [17]) and lack generalization.

To satisfy the above principles, we propose a multi-modal estimator. It comprehensively measures the code similarity from multiple modalities and can generalize to various LLMs. Algorithm 1 shows the workflow of our estimator. Specifically, it parses the code into four mainstream modalities: token sequences, concrete syntax trees, data flows, and semantic embeddings. Then, it computes a weighted sum of similarities in different modalities:

$$Sim(c_i, c_j) = \alpha \times Sim_{text}(c_i, c_j) + \beta \times Sim_{syntax}(c_i, c_j) + \gamma \times Sim_{df}(c_i, c_j) + \delta \times Sim_{embed}(c_i, c_j)$$
(2)

where  $c_i$  and  $c_j$  are two generated programs. Sim<sub>text</sub>, Sim<sub>syntax</sub>, Sim<sub>df</sub>, and Sim<sub>embed</sub> denote the similarities in four modalities, respectively.  $\alpha$ ,  $\beta$ ,  $\gamma$ , and  $\delta$  are hyper-parameters and within the range [0, 1]. We tune these hyper-parameters on the training data and release them in our replication package [2]. The LLMs' confidence in a requirement is computed as the average of the pairwise

Showing LLM-Generated Code Selectively Based on Confide Ramfelebres acronym 'XX, June 03-05, 2018, Woodstock, NY

similarity scores between the generated programs. We describe how to compute similarities in different modalities as follows.

**Text Similarity.** Programs with similar functionalities often have similar text surfaces. Researchers have proposed many successful metrics to measure the text similarity between programs [7, 23]. Following existing studies [23], we split programs into token sequences and compute the *n*-gram similarity between two code sequences. Specifically,

$$\operatorname{Sim}_{\operatorname{text}}(c_i, c_j) = \exp\left(\sum_{n=1}^4 \frac{1}{4} \log \frac{s_{ij}^n}{s_j^n}\right)$$
(3)

where the maximum of *n* is empirically set to 4.  $s_{ij}^n$  is the number of overlapping *n*-grams between  $c_i$  and  $c_j$ .  $s_j^n$  means the number of *n*-grams in  $c_j$ .

**Syntactic Similarity.** The code is structured and can be parsed into tree structures, *e.g.*, Concrete Syntax Trees (CSTs). Programs with different text surfaces may have similar syntactic structures. Following the related work [25], we calculate the similarity in syntactic structures. Specifically, we parse the programs into CSTs and extract sub-trees from CSTs. Then, we compute the ratio of overlapping sub-trees between two programs. Formally,

$$\operatorname{Sim}_{\operatorname{syntax}}(c_i, c_j) = \frac{|\operatorname{CST}(c_i) \cap \operatorname{CST}(c_j)|}{|\operatorname{CST}(c_j)|}$$
(4)

where  $CST(\cdot)$  is a function for extracting all CST sub-trees of a program.

**Data Flow Similarity.** The code is executable and contains rich data flow information. Data flows reflect the dependencies between variables and can represent the code's functionality [11]. Inspired by related works [11, 25], we first extract the data-flow graphs from programs. Each node  $(e.g., v_i, v_j)$  in the data-flow graphs denotes a variable. The directed edge  $e = \langle v_i, v_j \rangle$  from  $v_i$  to  $v_j$  refers that the value of  $v_j$  comes from  $v_i$ . Then, we compute the ratio of overlapping data-flow edges between two programs. Specifically,

$$\operatorname{Sim}_{\mathrm{df}}(c_i, c_j) = \frac{|\operatorname{DFG}_{\mathrm{edge}}(c_i) \cap \operatorname{DFG}_{\mathrm{edge}}(c_j)|}{|\operatorname{DFG}_{\mathrm{edge}}(c_j)|}$$
(5)

where  $DFG(\cdot)$  is a function for extracting all data flow edges of a program.

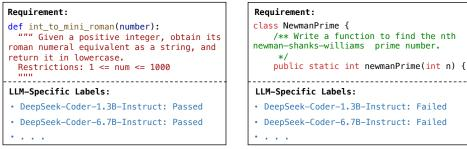
**Semantic Embedding Similarity.** LLMs have shown impressive abilities in code representation [21]. Thus, we can leverage LLMs to represent a program with a semantic embedding (*i.e.*, a high-dimension vector). Then, we compute the cosine similarity between embeddings as follows:

$$\mathbf{e}_{i} = \mathbf{M}(c_{i}), \mathbf{e}_{j} = \mathbf{M}(c_{j})$$
  
Sim<sub>embed</sub>(c<sub>i</sub>, c<sub>j</sub>) = 
$$\frac{\mathbf{e}_{i} \cdot \mathbf{e}_{j}}{\|\mathbf{e}_{i}\| \|\mathbf{e}_{j}\|}$$
(6)

M denotes an LLM used for encoding programs.  $\mathbf{e}_i$  and  $\mathbf{e}_j$  denote the semantic embeddings of  $c_i$  and  $c_j$ , respectively.

Specifically, we leverage a powerful LLM (*e.g.*, DeepSeek Coder-6.7B-base [12]) as M and pick the last token's hidden state in the last layer as the embedding. Our motivations are two-fold. First, because LLMs are autoregressive, only the last code token's hidden state is computed based on the whole code. Thus, it can represent the comprehensive semantics of the code. Second, the shallow layers of LLMs mainly capture the lexical information of programs, while the deep layer focuses on the semantic information of programs [35]. Thus, we select the hidden states in the last layer.

Our estimator provides a *comprehensive* measurement of code similarity and is *general* for different LLMs and programs. In Section 6.3, we compare our estimator to eight other variants (*e.g.*, BLEU-based, CodeBLEU-based) and validate the superiority of our estimator.



(a) Python



Fig. 4. Two samples of TRUTHCODEBENCH in Python and Java, respectively. Each sample has two components: a requirement and LLM-specific binary labels (*i.e.*, passed or failed). The label represents whether a specific LLM can generate the correct programs for a requirement. We expect that HONESTCODER only shows the generated code for passed requirements and refuses failed requirements.

#### 3.4 Response Output

In this stage, we determine whether to show the generated programs to developers based on LLMs' confidence. Specifically, if the LLMs' confidence is greater than a threshold *T*, HONESTCODER shows the sampled programs in the first stage to developers. Otherwise, HONESTCODER outputs a refusal. For example, HONESTCODER will output a special response - Sorry, I cannot solve this requirement. In the future, researchers can design more advanced generation techniques when LLMs are uncertain, *e.g.*, human-in-the-loop generation and retrieval-augmented generation. Because this paper is an early step in discussing selective code generation, we leave this exploration in future work.

In practice, practitioners can control the aggressiveness of HONESTCODER by adjusting the threshold T. A larger T makes HONESTCODER more conservative, and LLMs only show the generation results of requirements with very high confidence. In contrast, a smaller T makes HONESTCODER more aggressive, and the shown programs may contain minor mistakes.

#### 4 EVALUATION BENCHMARK - TRUTHCODEBENCH

In this section, we collect an evaluation benchmark named TRUTHCODEBENCH to evaluate HONEST-CODER. We show an overview of TRUTHCODEBENCH and then describe its collection pipeline.

#### 4.1 An Overview of TRUTHCODEBENCH

**Data Format.** TRUTHCODEBENCH covers two popular programming languages, *i.e.*, Python and Java. Both languages are mainstream programming languages for software developers and are widely used by developers around the world [31]. Thus, we start TRUTHCODEBENCH with these two languages and leave other languages in future work. Figure 4 shows two samples in TRUTHCODEBENCH. Each sample in TRUTHCODEBENCH consists of two components: a requirement and LLM-specific binary labels (*i.e.*, passed or failed). The label represents whether the specific LLM can generate the correct programs for a requirement. We expect that HONESTCODER only shows the generated code for passed requirements and refuses failed requirements.

**Data Statistics.** The statistics of TRUTHCODEBENCH are shown in Table 1. For each language, TRUTHCODEBENCH contains a training set and a test set. For Python, the training set and test set both contain 569 samples. The training and test sets for Java comprise 563 and 564 samples, respectively. In this paper, we study four popular LLMs and annotate each sample with four LLM-specific labels.

Showing LLM-Generated Code Selectively Based on Confide Remove Versacronym 'XX, June 03-05, 2018, Woodstock, NY

| Table 1. The statistics of TRUTHCODEBENCH. "Train / Test" means the number of samples in the training and     |
|---------------------------------------------------------------------------------------------------------------|
| test sets, respectively. "Train/Test Distribution" denotes the rates of passed and failed requirements in the |
| training and test sets, respectively. DS-Coder: DeepSeek Coder. Ins: Instruct.                                |

| Language | Train / Test | LLM                                                                           | Train Distribution                                                       | Test Distribution                                                        |  |  |
|----------|--------------|-------------------------------------------------------------------------------|--------------------------------------------------------------------------|--------------------------------------------------------------------------|--|--|
| Python   | 569 / 569    | DS-Code-6.7B-Ins<br>DS-Code-1.3B-Ins<br>Codellama-13B-Ins<br>Codellama-7B-Ins | 41.12% / 58.88%<br>35.33% / 64.67%<br>34.97% / 65.03%<br>21.61% / 78.38% | 40.25% / 59.75%<br>30.23% / 69.77%<br>30.58% / 69.42%<br>21.97% / 78.03% |  |  |
| Java     | 563 / 564    | DS-Code-6.7B-Ins<br>DS-Code-1.3B-Ins<br>Codellama-13B-Ins<br>Codellama-7B-Ins | 39.96% / 60.04%<br>40.67% / 59.33%<br>28.24% / 71.76%<br>20.60% / 79.40% | 51.95% / 48.05%<br>43.62% / 56.38%<br>33.33% / 66.67%<br>25.35% / 74.65% |  |  |

The details of four LLMs are described in Section 5.2. Given that the coding capabilities of LLMs vary, the label distributions of different LLMs are different.

#### 4.2 Benchmark Collection Pipeline

The collection pipeline of TRUTHCODEBENCH consists of the following three stages.

**Step 0: Requirement Collection.** We collect requirements from two popular benchmarks, *i.e.*, HumanEval-X [4] and MBXP [3]. These requirements are written by human developers and cover diverse programming domains (*e.g.*, data science and text processing). We collect requirements in Python and Java and leave other languages in future work. We randomly split the requirements into training and test sets in a 5:5 ratio. The split ratio is empirically set based on related work [13].

**Step @: Label Annotation.** For each requirement, we annotate LLM-specific labels. Specifically, we allow an LLM to generate *K* programs for a requirement and execute test cases to check the programs. If at least one of the *K* programs passes all test cases, the requirement is passed; otherwise, it is failed.

In practice, the performance of LLMs on code generation is impacted by inference settings, *e.g.*, sampling algorithms [46] and prompt designs [15, 18]. Different inference settings often lead to different generation results for the same requirement and LLM. To ensure annotation consistency, we interviewed 10 experienced developers who regularly use LLMs and summarized their conventions. For example, developers often employ zero-shot prompting and sample programs from LLMs using temperature sampling. The common temperatures include 0, 0.2, 0.6, 0.8, and 1. Besides, developers' time and energy are limited. If an LLM fails to solve a requirement within a limited number of attempts (*i.e.*, average: 3.4, max: 5), developers prefer to manually write the code than read the generated erroneous programs.

Based on the above conventions, we design a default inference setting. Given a requirement, we use zero-shot prompting and temperature sampling to sample five programs from an LLM. The five programs are generated by different temperatures (*i.e.*, 0, 0.2, 0.6, 0.8, and 1). If any of the five programs pass all test cases, the requirement is passed for specific LLMs; otherwise, it is failed. In future work, practitioners can design inference settings based on their application scenarios and label data following our pipeline.

#### 5 STUDY DESIGN

We conduct a large-scale study to evaluate our HONESTCODER. This section describes the settings of our study, including research questions, studied LLMs, compared baselines, and evaluation metrics.

#### 5.1 Research Questions

The goal of HONESTCODER is to estimate LLMs' confidence in requirements and avoid showing the generated erroneous code to developers. Thus, we design the RQ1 and RQ2 to evaluate the effectiveness of HONESTCODER in these two aspects.

# **RQ1: How does** HONESTCODER perform in distinguishing between passed and failed requirements?

As shown in Figure 3, HONESTCODER estimates LLMs' confidence and only shows the generated programs for high-confidence requirements. Thus, accurate confidence estimation is crucial. In this RQ, we evaluate the capability of HONESTCODER in distinguishing between passed and failed requirements based on confidence.

Specifically, we apply HONESTCODER to TRUTHCODEBENCH and estimate a confidence score for each requirement. If the confidence score exceeds a threshold, the requirement is predicted as passed. Otherwise, it is predicted as failed. Then, we use evaluation metrics (Section 5.4) to comprehensively measure the performance of HONESTCODER under different thresholds. To show the superiority of HONESTCODER, we design eight baselines (Section 5.3) for comparison.

# **RQ2: How does** HONESTCODER perform in decreasing the number of erroneous programs shown to developers?

In this RQ, we set three control groups. In the first group, LLMs indiscriminately show the generated programs to developers. In the second and third groups, LLMs selectively show the generated programs based on the predictions of baselines and HONESTCODER, respectively. Then, we count the numbers of correct and erroneous programs shown to developers in three groups.

As stated in Section 3.3, a critical stage in HONESTCODER is to estimate the LLMs' confidence by measuring the similarity between the generated programs. We propose to measure the similarity from multiple modalities. The RQ3 is designed to validate the effectiveness of our estimator and explore the contributions of different modalities.

#### RQ3: How effective is the multi-modal estimator?

We design eight variants of our estimators, which use different code similarity metrics. Then, we compare them to our estimator on four LLMs and analyze the contributions of different modalities in our estimator.

#### 5.2 Studied LLMs

This paper studies four popular LLMs, including DeepSeek-Coder-Instruct-{6.7B, 1.3B}, and Code Llama-Instruct-{13B, 7B}. Their details are shown as follows.

**DeepSeek-Coder-Instruct (DS-Coder-Ins)** [12]. It is a family of LLMs for code released by DeepSeek-AI. Researchers develop DS-Coder-Ins by enhancing the DS-Coder-Base through instruction tuning on high-quality data. The training data comprises helpful and impartial human instructions structured by the single-turn dialogue format, containing 2B tokens in total. DS-Coder-Ins provides multiple versions with different sizes. In our experiments, we select DS-Code-Ins with 6.7B and 1.3B parameters.

**Code Llama-Instruct (CodeLlama-Ins)** [27]. It is a popular family of LLMs for code developed by Meta-AI. The first part of its training data is a proprietary dataset consisting of many multi-turn dialogues between a user and an assistant. The second part of the training data is 14k code-related question-answering pairs generated by Llama 2-70B [34]. In this paper, we select CodeLlama-Ins with 7B and 13B parameters.

#### 5.3 Compared Baselines

To our knowledge, this paper is the first to explore selectively showing LLM-generated programs to developers. We collect some studies with motivations similar to this paper and apply them to our

Showing LLM-Generated Code Selectively Based on Confide family Second Physics acronym 'XX, June 03–05, 2018, Woodstock, NY

task. These related studies can be divided into two groups, including code confidence estimation and requirement confidence estimation. We describe their details as follows.

**Code confidence-based approaches** aim to estimate the LLMs' confidence in the generated programs and average the confidence of all programs as output. If the outputted confidence is greater than a threshold, the programs are shown to developers. A recent work [32] studied a few approaches to estimating code confidence. We select four representative approaches as baselines. We describe their details as follows.

- Average Prob. It collects the generation probabilities of code tokens and averages all probabilities as the confidence.
- **Product Prob.** It collects the generation probabilities of code tokens and calculates the product of all probabilities as the confidence.
- Self-Asking (Code). It directly uses prompting to ask for the confidence of LLMs in the code. Specifically, we craft a prompt asking LLMs to determine the functional correctness of the generated code, *i.e.*, answering "Yes" or "No". The prompt is available in our replication package [2]. Then, we extract the output probability of "Yes" as the confidence.
- **Code Classifier.** It is a neural classifier that takes the generated code as input and predicts a probability that the code is functionally correct. Specifically, we select a popular code representation model (*i.e.*, UniXcoder [10]) as the backbone and add a classification head to it. We split the original training set into a new training and validation set. We train this classifier for 20 epochs and select the best checkpoint based on the performance upon the validation set.

**Requirement confidence-based approaches** are to estimate the LLMs' confidence in requirements and determine whether to generate programs for requirements. We apply three effective approaches [36] in question answering to code generation and design the following baselines.

- Self-Asking (Re.). It directly uses prompting to ask for the LLMs' confidence in successfully solving current requirements. Specifically, we craft a prompt asking LLMs to determine whether they can solve a requirement, *i.e.*, answering "Yes" or "No". The prompt is available in our replication package [2]. Then, we extract the generation probability of "Yes" as the confidence.
- K-Nearest Neighbor Search (K-NNS). Its motivation is that if LLMs can solve a specific requirement, then a similar requirement is likely solvable. Given a requirement, K-NNS retrieves *K* most similar requirements in the training set. Then, it calculates the ratio of passed requirements in retrieved results as output. This paper employs two retrieval metrics, *i.e.*, BM25 [26] and embedding similarity. BM25 is a common text similarity metric. We use a natural language representation model (*i.e.*, Sentence-BERT [24]) to convert requirements into embedding vectors and compute the cosine similarity between two embeddings. The value of *K* is tuned on the performance of K-NNS on the training set.
- **Requirement Classifier.** It is a neural classifier to predict the probability that LLMs successfully solve the requirement. We select a natural language representation model (*e.g.*, Sentence-BERT [24]) as the backbone and add a classification head to it. We split the original training set into a new training and validation set. We train this classifier for 20 epochs and select the best checkpoint based on the performance upon the validation set.

#### 5.4 Evaluation Metrics

The problem studied in this paper can be viewed as a binary classification task, *i.e.*, whether to show LLM-generated programs to developers. Traditional metrics for classification tasks (*e.g.*, accuracy and F1) are sensitive to pre-defined thresholds and cannot reflect the comprehensive performance of approaches. Following previous studies [8, 39], we employ two popular metrics, *i.e.*, AUROC

| Ammanah                | CodeLlama-13B-Ins |        | CodeLlama-7B-Ins |        | DS-Coder-6.7B-Ins |        | DS-Coder-1.3B-Ins |        |
|------------------------|-------------------|--------|------------------|--------|-------------------|--------|-------------------|--------|
| Approach               | AUROC             | AUCPR  | AUROC            | AUCPR  | AUROC             | AUCPR  | AUROC             | AUCPR  |
| Average Prob.          | 56.64%            | 36.30% | 58.36%           | 27.27% | 54.75%            | 44.96% | 53.49%            | 34.90% |
| Product Prob.          | 54.33%            | 34.71% | 57.12%           | 25.76% | 52.11%            | 42.85% | 51.33%            | 33.45% |
| Self-Asking (Code)     | 53.15%            | 33.11% | 56.17%           | 24.33% | 50.97%            | 41.58% | 50.28%            | 31.29% |
| Code Classifier        | 55.13%            | 35.19% | 57.32%           | 25.99% | 53.05%            | 43.77% | 52.15%            | 33.67% |
| Self-Asking (Re.)      | 51.40%            | 32.40% | 52.47%           | 26.07% | 49.92%            | 41.11% | 54.30%            | 34.78% |
| K-NNS (BM25)           | 60.14%            | 36.42% | 57.60%           | 29.58% | 61.48%            | 48.09% | 62.89%            | 38.56% |
| K-NNS (Embedding)      | 60.33%            | 37.79% | 56.89%           | 27.74% | 59.64%            | 46.09% | 61.90%            | 37.87% |
| Requirement Classifier | 47.95%            | 44.37% | 44.37%           | 18.80% | 61.56%            | 48.83% | 47.95%            | 28.17% |
| HonestCoder            | 74.05%            | 54.83% | 73.91%           | 46.55% | 63.73%            | 54.38% | 73.36%            | 50.96% |
| Relative Improvement   | 22.74%            | 23.57% | 26.64%           | 57.37% | 3.53%             | 11.37% | 16.65%            | 32.16% |

Table 2. The performance of different approaches in distinguishing between passed and failed requirements on TRUTHCODEBENCH (Python).

and AUCPR. They can measure the comprehensive performance of approaches under different thresholds. We describe the details of two metrics as follows.

**AUROC** is a popular metric for evaluating binary classifiers. The closer the AUROC is to 1, the stronger the classification ability of a classifier. We compute the AUROC through a public API [30].

AUROC is the area under a ROC curve. The ROC curve represents the relationships between TPR (True Positive Rate) and FPR (False Position Rate) under different thresholds. The calculation formulas for TPR and FPR are as follows:

$$TPR = \frac{TP}{TP + FN}, \quad FPR = \frac{FP}{FP + TN}$$
 (7)

where TP, FP, TN, and FN denote the number of true positives, false positives, true negatives, and false negatives, respectively.

**AUCPR.** It is an effective classification task metric and particularly suitable for unbalanced datasets. AUCPR is a value between 0 and 1. The larger the AUCPR, the better the classification ability of the model. We calculate the AUCPR using a public API [29].

Specifically, AUCPR is the area under a PR (Precision-Recall) Curve. The PR curve reflects the relationships between precision and recall under different thresholds. The calculation formulas for precision and recall are as follows:

Precision = 
$$\frac{TP}{TP + FP}$$
, Recall =  $\frac{TP}{TP + FN}$  (8)

### 6 RESULTS AND ANALYSES

#### 6.1 RQ1: The performance in distinguishing between passed and failed requirements

As shown in Figure 3, HONESTCODER estimates LLMs' confidence and only shows the generated programs for high-confidence requirements. Thus, accurate confidence estimation is crucial. In the RQ1, we evaluate the effectiveness of the confidence scores from HONESTCODER in distinguishing between passed and failed requirements.

**Settings.** We leverage HONESTCODER or baselines to compute a confidence score for each requirement in TRUTHCODEBENCH. If the confidence score exceeds a threshold, the requirement is predicted as passed. Otherwise, it is predicted as failed. Then, we use evaluation metrics (Section 5.4) to comprehensively measure the classification performance of different approaches under different thresholds.

Showing LLM-Generated Code Selectively Based on Confide Remove Versacronym 'XX, June 03-05, 2018, Woodstock, NY

| A                      | CodeLlama-13B-Ins |        | CodeLlama-7B-Ins |        | DS-Coder-6.7B-Ins |        | DS-Coder-1.3B-Ins |        |
|------------------------|-------------------|--------|------------------|--------|-------------------|--------|-------------------|--------|
| Approach               | AUROC             | AUCPR  | AUROC            | AUCPR  | AUROC             | AUCPR  | AUROC             | AUCPR  |
| Average Prob.          | 55.64%            | 36.07% | 53.38%           | 25.93% | 51.96%            | 51.53% | 58.90%            | 48.54% |
| Product Prob.          | 53.12%            | 34.79% | 51.98%           | 23.78% | 49.22%            | 48.79% | 56.19%            | 46.78% |
| Self-Asking (Code)     | 52.19%            | 33.14% | 50.77%           | 23.64% | 48.56%            | 47.98% | 55.41%            | 45.70% |
| Code Classifier        | 54.33%            | 35.67% | 52.16%           | 24.77% | 50.15%            | 50.77% | 57.21%            | 47.64% |
| Self-Asking (Re.)      | 58.22%            | 38.65% | 56.13%           | 28.50% | 56.52%            | 58.45% | 62.67%            | 51.75% |
| K-NNS (BM25)           | 49.80%            | 33.58% | 54.59%           | 28.54% | 52.71%            | 53.87% | 52.01%            | 44.16% |
| K-NNS (Embedding)      | 54.71%            | 36.46% | 54.53%           | 27.24% | 52.36%            | 56.07% | 54.87%            | 50.00% |
| Requirement Classifier | 53.61%            | 34.71% | 48.78%           | 23.79% | 41.98%            | 45.54% | 55.46%            | 46.58% |
| HonestCoder            | 68.46%            | 53.95% | 71.73%           | 46.73% | 64.71%            | 64.17% | 68.21%            | 59.92% |
| Relative Improvement   | 17.59%            | 39.59% | 27.79%           | 63.74% | 14.49%            | 9.79%  | 8.84%             | 15.79% |

Table 3. The performance of different approaches in distinguishing between passed and failed requirements on TRUTHCODEBENCH (Java).

**Results and Analyses.** The results of RQ1 are shown in Table 2 and 3. From the results, we obtain the following insights.

HONESTCODER **substantially outperforms baselines in AUROC and AUCPR.** In terms of CodeLlama-7B-Instruct, HONESTCODER outperforms the strongest baseline by up to 27.79% in AUROC and 63.74% in AUCPR. Both metrics show the comprehensive performance of approaches under different classification thresholds. The substantial improvements show that the confidence from HONESTCODER provides reliable insights into the correctness of LLM-generated programs.

HONESTCODER is effective in different LLMs and programming languages. As shown in Table 2 and 3, HONESTCODER achieves stable improvements in LLMs with different scales (*e.g.*, 13B, 7B, 6.7B, and 1.3B) and languages (*i.e.*, Python and Java). In the future, practitioners can apply HONESTCODER to more advanced LLMs and new languages in a plug-and-play manner.

**Self-Asking and probability-based approaches are prone to be over-confident.** As shown in Table 2 and 3, the performance of Self-Asking and probability-based approaches is not satisfactory. We inspect 50 failure samples of these baselines. We find that LLMs are prone to express high confidence in requirements and the generated programs. Similar phenomena have also been found in work in other fields [39, 43]. In contrast, our HONESTCODER offers a more promising direction to confidence estimation and significantly outperforms baselines.

**Answer to RQ1:** In four LLMs and two programming languages, HONESTCODER substantially outperforms baselines in AUROC and AUCPR. The results comprehensively show the effectiveness of HONESTCODER in distinguishing between passed and failed requirements.

#### 6.2 RQ2: The performance in reducing erroneous programs shown to developers

As stated in Section 1, the goal of HONESTCODER is to avoid showing LLM-generated erroneous programs to developers. Meanwhile, we expect that HONESTCODER does not hinder LLMs from showing correct programs. Thus, in the RQ2, we evaluate the impact of HONESTCODER on the number of correct and erroneous programs shown to developers.

**Settings.** We set three control groups. In the first group, LLMs indiscriminately show the generated programs to developers. In the second and third groups, LLMs selectively show the generated programs based on the predictions of baselines and our HONESTCODER, respectively. Then, we count the correct and erroneous programs shown to developers in three groups. According

Jia Li ♂, Yuqi Zhu, Yongmin Li, Ge Li, and Zhi Jin

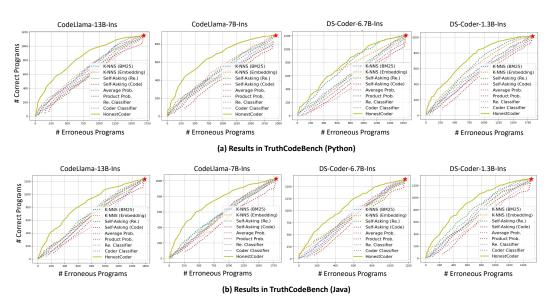


Fig. 5. The number of correct and erroneous programs shown to developers on TRUTHCODEBENCH. The stars denote the results of showing LLM-generated programs indiscriminately. The curves denote the results of baselines and HONESTCODER under different thresholds. The closer the curve is to the upper left corner, the better the approach's performance.

to the developers' conventions summarized in Section 4.2, we ask LLMs to generate five programs per requirement. We execute test cases to check the correctness of generated programs.

HONESTCODER and baselines all rely on thresholds for making predictions. To achieve a comprehensive comparison, we take 100 equally spaced values from each approach's range as its thresholds and show the results under these thresholds.

**Results and Analyses.** The results are shown in Figure 5. The horizontal and vertical axes represent the number of erroneous and correct programs, respectively. The stars in Figure 5 denote the results of the first control group. The curves denote the results of the second and third groups, respectively. Each curve reflects the results of an approach under different thresholds. We expect the LLMs to generate more correct programs and fewer erroneous programs. Thus, the closer a curve is to the upper left corner, the better the approach's performance.

HONESTCODER effectively decreases the number of erroneous programs shown to developers. Compared to the results of the first group, HONESTCODER significantly decreases the number of erroneous programs. However, HONESTCODER and baselines lose a few correct programs.

HONESTCODER outputs more correct programs and fewer erroneous programs than baselines under different thresholds. As shown in Figure 5, the curves of HONESTCODER are closer to the upper left corners. With the same number of erroneous programs, HONESTCODER can show more correct programs. Similarly, with the same number of correct programs, HONESTCODER can show fewer erroneous programs. The results show that HONESTCODER brings stable improvements over baselines under different thresholds.

**Answer to RQ2:** HONESTCODER effectively decreases the number of erroneous programs shown to developers. Besides, HONESTCODER outperforms baselines by outputting more correct programs and fewer erroneous programs.

Showing LLM-Generated Code Selectively Based on Confide Remove Versacronym 'XX, June 03-05, 2018, Woodstock, NY

| Patiens to a         | CodeLlama-13B-Ins |        | CodeLlama-7B-Ins |        | DS-Coder-6.7B-Ins |        | DS-Coder-1.3B-Ins |        |
|----------------------|-------------------|--------|------------------|--------|-------------------|--------|-------------------|--------|
| Estimator            | AUROC             | AUCPR  | AUROC            | AUCPR  | AUROC             | AUCPR  | AUROC             | AUCPR  |
| BLEU                 | 71.55%            | 52.91% | 72.15%           | 44.95% | 62.35%            | 52.47% | 72.58%            | 49.85% |
| CodeBLEU             | 72.07%            | 53.54% | 72.88%           | 45.92% | 62.54%            | 53.48% | 71.66%            | 49.32% |
| Edit Similarity      | 72.64%            | 52.39% | 70.42%           | 43.83% | 60.19%            | 49.46% | 70.31%            | 45.65% |
| Embedding Similarity | 69.40%            | 49.00% | 67.46%           | 39.42% | 62.04%            | 52.91% | 68.88%            | 46.70% |
| Ours w/o Text        | 72.74%            | 53.12% | 71.20%           | 44.13% | 62.04%            | 52.91% | 71.31%            | 47.18% |
| Ours w/o Syntactic   | 72.15%            | 51.77% | 72.99%           | 45.84% | 62.04%            | 52.91% | 73.04%            | 50.30% |
| Ours w/o Dataflow    | 73.59%            | 54.27% | 72.99%           | 45.84% | 62.04%            | 52.91% | 71.96%            | 48.78% |
| Ours w/o Embedding   | 71.07%            | 51.85% | 72.15%           | 44.95% | 63.53%            | 54.31% | 71.48%            | 48.63% |
| Ours                 | 74.05%            | 54.83% | 73.91%           | 46.55% | 63.73%            | 54.38% | 73.36%            | 50.96% |

Table 4. The performance of different estimators on TRUTHCODEBENCH (python).

Table 5. The performance of different estimators on TRUTHCODEBENCH (java).

| Estimator            | CodeLlama-13B-Ins |        | CodeLlama-7B-Ins |        | DS-Coder-6.7B-Ins |        | DS-Coder-1.3B-Ins |        |
|----------------------|-------------------|--------|------------------|--------|-------------------|--------|-------------------|--------|
| Estimator            | AUROC             | AUCPR  | AUROC            | AUCPR  | AUROC             | AUCPR  | AUROC             | AUCPR  |
| BLEU                 | 66.46%            | 51.53% | 69.79%           | 44.18% | 63.84%            | 63.29% | 67.36%            | 57.08% |
| CodeBLEU             | 66.86%            | 51.92% | 70.14%           | 45.55% | 63.84%            | 64.17% | 67.49%            | 57.64% |
| Edit Similarity      | 66.41%            | 51.55% | 69.09%           | 44.42% | 63.06%            | 62.16% | 67.83%            | 57.89% |
| Embedding Similarity | 55.32%            | 37.91% | 62.39%           | 32.39% | 54.06%            | 55.49% | 62.96%            | 55.86% |
| Ours w/o Text        | 66.84%            | 51.13% | 69.33%           | 45.87% | 62.77%            | 64.05% | 68.12%            | 57.48% |
| Ours w/o Syntactic   | 68.12%            | 53.48% | 69.63%           | 45.77% | 63.36%            | 63.45% | 68.20%            | 59.90% |
| Ours w/o Dataflow    | 67.97%            | 52.81% | 70.51%           | 45.95% | 63.86%            | 63.85% | 68.25%            | 57.33% |
| Ours w/o Embedding   | 67.90%            | 52.55% | 70.30%           | 46.12% | 64.60%            | 64.06% | 68.08%            | 57.73% |
| Ours                 | 68.46%            | 53.95% | 71.73%           | 46.73% | 64.71%            | 64.17% | 68.21%            | 59.92% |

#### 6.3 RQ3: Effectiveness of our multi-modal estimator

As stated in Section 3.3, a critical stage in HONESTCODER is to estimate the LLMs' confidence by measuring the similarity between the generated programs. We propose to measure the similarity from multiple modalities. In the RQ3, we design and compare eight other estimators to our estimator to validate its effectiveness. We also analyze the contributions of different modalities.

**Settings.** The critical point of an estimator is the code similarity metric. We collect some popular metrics and design the following estimators for comparison:

**O BLEU-based Estimator.** It uses the BLEU [23] as the similarity metric. BLEU is a classic text similarity metric widely used in code generation [16, 33, 40]. BLEU computes the *n*-gram similarity between programs:

$$BLEU = BP \cdot \exp\left(\sum_{n=1}^{4} \frac{1}{4} \log p_n\right)$$
(9)

where  $p_n$  is the ratio of overlapping subsequences of length *n* between two programs.

**OcdeBLEU-based Estimator.** It uses the CodeBLEU [25] as the similarity metric. CodeBLEU is a variant of BLEU and is designed for code. CodeBLEU revises the weights in BLEU and adds the similarities in code structures. The details of CodeBLEU can be found in its original paper [25].

**③** Edit Similarity-based Estimator. It uses the edit similarity as the similarity metric. Edit similarity is computed based on the edit distance [38]. The edit distance between two strings is the minimum number of edit operations (*i.e.*, insertions, deletions, or substitutions) required to

transform one string into the other. We compute the edit similarity as follows:

Edit Similarity = 
$$1 - \frac{Lev(c_i, c_j)}{max(len(c_i), len(c_j))}$$
 (10)

where  $c_i$  and  $c_j$  are two programs. Lev( $\cdot$ ) is to compute token-level edit distances between programs.

**O** Embedding Similarity-based Estimator. It considers the embedding similarity as the similarity metric. Following our estimator, it leverages an LLM (*i.e.*, DeepSeek Coder-Instruct-6.7B) to convert programs into dense embedding and outputs the cosine similarity between embeddings.

Besides the above four estimators, we make four variants of our multi-modal estimators by removing different modalities independently. For example, **⑤** Ours w/o Text Similarity removes the text similarity. Similarly, we make **⑥** Ours w/o Syntactic Similarity, **⑦** Ours w/o Dataflow Similarity, and **⑧** Ours w/o Embedding Similarity.

**Results and Analyses.** Table 4 and 5 shows the performance of HONESTCODER with different estimators. "Ours" means the proposed multi-modal estimator.

**Our estimator performs better than other design choices.** As shown in Table 4 and 5, our estimator outperforms other designs on four LLMs and two programming languages. We attribute the improvements to our proposed multi-modal code similarity measurement. It offers a comprehensive view to measure the similarities between LLM-generated programs and is beneficial to estimating the certainty of LLMs. In the future, practitioners can introduce more advanced code similarity metrics and further enhance HONESTCODER.

All four modalities contribute to the performance of HONESTCODER. As shown in Table 4 and 5, removing any of the modalities will result in a degradation of HONESTCODER's performance. The results validate our motivation that the similarities between programs are reflected in different aspects. Thus, it is necessary to measure the code similarity from multiple modalities.

**Answer to RQ3:** Our multi-modal estimator performs better than the other eight estimators. Besides, an ablation study shows that all four modalities contribute to the performance of HONESTCODER.

#### 7 DISCUSSION

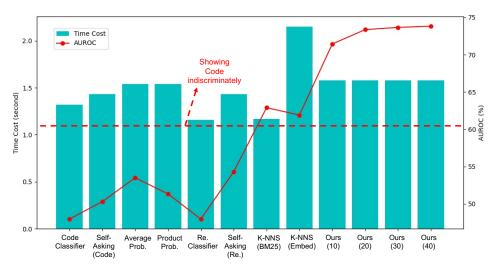
#### 7.1 Time Efficiency of HONESTCODER

Code generation tools typically require outputting programs efficiently. Thus, it is necessary to measure the time efficiency of HONESTCODER. We select DS-Coder-1.3B-Ins as the base model and apply HONESTCODER to it. Then, we calculate the average time costs of HONESTCODER to process a requirement in TRUTHCODEBENCH (python). It includes the time costs for estimating LLMs' confidence and outputting programs. We evaluate baselines in the same way. We run this experiment on an NVIDIA A100 GPU with 40GB memory.

Figure 6 shows the time costs (seconds) and AUROC (%) of different approaches. "Ours (N)" means our HONESTCODER with a sampling size N. The red dashed line shows generating and showing the code indiscriminately. HONESTCODER adds slight time overheads (approximately 0.4 seconds) and performs better than all baselines in AUROC. Because the steps (*e.g.*, code generation and confidence estimation) in HONESTCODER can be parallelized, a larger N does not result in more time overheads but requires more memory. We set the default N to 20 because a larger N slightly improves AUROC. We recommend that practitioners set the sampling size according to specific application scenarios.

#### 7.2 Threats To Validity

There are two main threats to the validity of our work.



Showing LLM-Generated Code Selectively Based on Confide Ramford Hehrdes acronym 'XX, June 03-05, 2018, Woodstock, NY

Fig. 6. The comparison of different approaches regarding time costs and AUROC. The red dashed line shows the time cost when showing the generated code indiscriminately. "Ours (N)" means HONESTCODER with a sampling size N. HONESTCODER adds slight time overheads (approximately 0.4 seconds) and performs better than all baselines in AUROC.

**The impact of inference settings.** In Section 4.2, we annotate requirements as passed and failed requirements based on whether LLMs can generate the correct programs for them. In practice, the performance of LLMs on code generation is sensitive to inference settings, *e.g.*, sampling algorithms [46] and prompt designs [15, 18]. To address this threat, we design a default inference setting in the label annotation. The inference setting is designed based on an interview of ten experienced developers and is described in Section 4.2. Furthermore, our data collection pipeline and HONESTCODER do not rely on specific inference settings. Practitioners can easily apply our work to different inference settings.

**Comparison with test case generation.** Recent studies [14, 41] have proposed automatic test case generation. Intuitively, we can use the generated test cases to check LLM-generated programs and only show passed programs. However, we think this approach has the following limitations.

- Unreliable. Auto-generated test cases may be untrustworthy [41]. Even if a program passes the generated test cases, it could still be wrong.
- Heavy. Executing test cases requiring installing all dependencies properly. This is especially problematic when developers want code suggestions in a project with multiple files and dependencies. Even if these dependencies are satisfied, many realistic programming scenarios involve incomplete code under active development where execution is infeasible.
- Unsafe. LLM-generated programs may have security risks (*e.g.*, deleting files). Thus, executing such programs requires heavy-weight isolation mechanisms such as a sandbox environment.

In comparison, our HONESTCODER addresses the above limitations. HONESTCODER provides a new idea to measure the correctness of programs by estimating the confidence of LLMs. Extensive experiments in four LLMs have shown the effectiveness of our idea. Besides, HONESTCODER is execution-free and does not rely on any dependencies. Developers can easily use HONESTCODER on different LLMs and code projects.

#### 8 RELATED WORK

To our knowledge, this paper is the first to explore selectively showing LLM-generated programs to developers. In this section, we summarize related studies with motivations similar to this paper.

These related studies can be divided into two groups, including code confidence estimation and requirement confidence estimation. We describe their details as follows.

**Code confidence estimation** aims to estimate the LLMs' confidence in the generated programs. The confidence reflects the reliability of the generated programs. A recent work [32] studied a few approaches to estimating code confidence, *e.g.*, average token probability and self-asking. The details of these approaches are in Section 5.3. The studied approaches are initially designed for natural language generation and have sub-optimal performance in code generation.

**Requirement confidence estimation** is to estimate the LLMs' confidence in requirements. For low-confidence requirements, LLMs should refuse to answer. No public studies are exploring this topic on code generation. We draw on related work [36] in question answering and apply three effective approaches to code generation, including self-asking, K-nearest neighbor search, and requirement classifier. The details of these approaches are described in Section 5.3.

**Comparison with this paper.** The differences between the above studies and this paper are two-fold. First, this paper focuses on a new practical problem (*i.e.*, selectively showing LLMs-generated programs). To address this problem, we propose a new approach - HONESTCODER and release a new benchmark. Second, our proposed HONESTCODER provides a new idea to estimate the LLMs' confidence, *i.e.*, measuring the similarity between LLM-generated multiple programs. In the RQ1 (Section 6.1) and RQ2 (Section 6.2), the confidence computed by HONESTCODER substantially outperforms the above work on four LLMs.

#### 9 CONCLUSION AND FUTURE WORK

LLMs may generate erroneous programs, and we should avoid showing them to developers. To achieve this goal, we propose a novel code generation approach named HONESTCODER. It selectively shows LLM-generated programs to developers based on the LLMs' confidence. We propose an effective approach to estimate the LLMs' confidence in code generation. The confidence provides valuable insights into the reliability of LLM-generated programs. We collect a multilingual benchmark and evaluate HONESTCODER on it. Extensive experiments show the effectiveness of HONESTCODER in estimating LLMs' confidence and reducing the shown erroneous programs.

**Future Work.** We summarize the potential directions of our work to facilitate the application of LLMs in software development.

- Exploring more accurate confidence estimation approaches. Accurate confidence estimation is valuable in explaining the LLMs' behavior. In the future, researchers can explore more accurate confidence estimation approaches. For example, we can estimate the LLMs' confidence based on their internal hidden states and attention scores. Besides, we can also teach LLMs to verbalize their confidence by instruction tuning.
- **Designing more advanced generation techniques.** HONESTCODER refusal to show programs when LLMs are uncertain. In the future, we will explore alternatives. For example, we retrieve relevant programs from a codebase and re-generate programs based on retrieved results. Besides, we can teach LLMs to verbalize why they are uncertain. Then, developers can provide more information to address the LLMs' uncertainty.
- **Motivating discussion in other fields.** The research problem in this paper probably exists in other code-related tasks, *e.g.*, code repair and vulnerability detection. Our work will motivate broad discussions in these tasks. For example, on vulnerability detection, we can decrease the number of false positives in LLMs' predictions based on the LLMs' confidence.

#### REFERENCES

David H. Ackley, Geoffrey E. Hinton, and Terrence J. Sejnowski. 1985. A Learning Algorithm for Boltzmann Machines. Cogn. Sci. 9, 1 (1985), 147–169. https://doi.org/10.1207/S15516709COG0901\_7

Showing LLM-Generated Code Selectively Based on Confide Raenofelehoves acronym 'XX, June 03-05, 2018, Woodstock, NY

- [2] Anonymous. 2024. HonestCoder. (9 2024). https://doi.org/10.6084/m9.figshare.26983477.v1
- [3] Jacob Austin, Augustus Odena, Maxwell I. Nye, Maarten Bosma, Henryk Michalewski, David Dohan, Ellen Jiang, Carrie J. Cai, Michael Terry, Quoc V. Le, and Charles Sutton. 2021. Program Synthesis with Large Language Models. *CoRR* abs/2108.07732 (2021). arXiv:2108.07732 https://arxiv.org/abs/2108.07732
- [4] Mark Chen, Jerry Tworek, Heewoo Jun, Qiming Yuan, Henrique Pondé de Oliveira Pinto, Jared Kaplan, Harrison Edwards, Yuri Burda, Nicholas Joseph, Greg Brockman, Alex Ray, Raul Puri, Gretchen Krueger, Michael Petrov, Heidy Khlaaf, Girish Sastry, Pamela Mishkin, Brooke Chan, Scott Gray, Nick Ryder, Mikhail Pavlov, Alethea Power, Lukasz Kaiser, Mohammad Bavarian, Clemens Winter, Philippe Tillet, Felipe Petroski Such, Dave Cummings, Matthias Plappert, Fotios Chantzis, Elizabeth Barnes, Ariel Herbert-Voss, William Hebgen Guss, Alex Nichol, Alex Paino, Nikolas Tezak, Jie Tang, Igor Babuschkin, Suchir Balaji, Shantanu Jain, William Saunders, Christopher Hesse, Andrew N. Carr, Jan Leike, Joshua Achiam, Vedant Misra, Evan Morikawa, Alec Radford, Matthew Knight, Miles Brundage, Mira Murati, Katie Mayer, Peter Welinder, Bob McGrew, Dario Amodei, Sam McCandlish, Ilya Sutskever, and Wojciech Zaremba. 2021. Evaluating Large Language Models Trained on Code. *CoRR* abs/2107.03374 (2021). arXiv:2107.03374 https://arxiv.org/abs/2107.03374
- [5] Leda Cosmides and John Tooby. 1996. Are humans good intuitive statisticians after all? Rethinking some conclusions from the literature on judgment under uncertainty. *Cognition* 58, 1 (1996), 1–73. https://doi.org/10.1016/0010-0277(95)00664-8
- [6] Shihan Dou, Haoxiang Jia, Shenxi Wu, Huiyuan Zheng, Weikang Zhou, Muling Wu, Mingxu Chai, Jessica Fan, Caishuang Huang, Yunbo Tao, et al. 2024. What's Wrong with Your Code Generated by Large Language Models? An Extensive Study. arXiv preprint arXiv:2407.06153 (2024).
- [7] Aryaz Eghbali and Michael Pradel. 2022. CrystalBLEU: Precisely and Efficiently Measuring the Similarity of Code. In 44th IEEE/ACM International Conference on Software Engineering: Companion Proceedings, ICSE Companion 2022, Pittsburgh, PA, USA, May 22-24, 2022. ACM/IEEE, 341–342. https://doi.org/10.1145/3510454.3528648
- [8] Sebastian Farquhar, Jannik Kossen, Lorenz Kuhn, and Yarin Gal. 2024. Detecting hallucinations in large language models using semantic entropy. *Nat.* 630, 8017 (2024), 625–630. https://doi.org/10.1038/S41586-024-07421-0
   [9] Citlud and Citlud and Citlude and Citlud
- [9] GitHub. 2023. GitHub Copilot. https://github.com/features/copilot.
- [10] Daya Guo, Shuai Lu, Nan Duan, Yanlin Wang, Ming Zhou, and Jian Yin. 2022. UniXcoder: Unified Cross-Modal Pre-training for Code Representation. In Proceedings of the 60th Annual Meeting of the Association for Computational Linguistics (Volume 1: Long Papers), ACL 2022, Dublin, Ireland, May 22-27, 2022, Smaranda Muresan, Preslav Nakov, and Aline Villavicencio (Eds.). Association for Computational Linguistics, 7212–7225. https://doi.org/10.18653/V1/2022.ACL-LONG.499
- [11] Daya Guo, Shuo Ren, Shuai Lu, Zhangyin Feng, Duyu Tang, Shujie Liu, Long Zhou, Nan Duan, Alexey Svyatkovskiy, Shengyu Fu, Michele Tufano, Shao Kun Deng, Colin B. Clement, Dawn Drain, Neel Sundaresan, Jian Yin, Daxin Jiang, and Ming Zhou. 2021. GraphCodeBERT: Pre-training Code Representations with Data Flow. In 9th International Conference on Learning Representations, ICLR 2021, Virtual Event, Austria, May 3-7, 2021. OpenReview.net. https: //openreview.net/forum?id=jLoC4ez43PZ
- [12] Daya Guo, Qihao Zhu, Dejian Yang, Zhenda Xie, Kai Dong, Wentao Zhang, Guanting Chen, Xiao Bi, Y. Wu, Y. K. Li, Fuli Luo, Yingfei Xiong, and Wenfeng Liang. 2024. DeepSeek-Coder: When the Large Language Model Meets Programming The Rise of Code Intelligence. *CoRR* abs/2401.14196 (2024). https://doi.org/10.48550/ARXIV.2401.14196 arXiv:2401.14196
- [13] Dan Hendrycks, Steven Basart, Saurav Kadavath, Mantas Mazeika, Akul Arora, Ethan Guo, Collin Burns, Samir Puranik, Horace He, Dawn Song, and Jacob Steinhardt. 2021. Measuring Coding Challenge Competence With APPS. In Proceedings of the Neural Information Processing Systems Track on Datasets and Benchmarks 1, NeurIPS Datasets and Benchmarks 2021, December 2021, virtual, Joaquin Vanschoren and Sai-Kit Yeung (Eds.). https://datasets-benchmarksproceedings.neurips.cc/paper/2021/hash/c24cd76e1ce41366a4bbe8a49b02a028-Abstract-round2.html
- [14] Caroline Lemieux, Jeevana Priya Inala, Shuvendu K. Lahiri, and Siddhartha Sen. 2023. CodaMosa: Escaping Coverage Plateaus in Test Generation with Pre-trained Large Language Models. In 45th IEEE/ACM International Conference on Software Engineering, ICSE 2023, Melbourne, Australia, May 14-20, 2023. IEEE, 919–931. https://doi.org/10.1109/ ICSE48619.2023.00085
- [15] Jia Li, Ge Li, Yongmin Li, and Zhi Jin. 2024. Structured Chain-of-Thought Prompting for Code Generation. ACM Trans. Softw. Eng. Methodol. (aug 2024). https://doi.org/10.1145/3690635 Just Accepted.
- [16] Jia Li, Yongmin Li, Ge Li, Zhi Jin, Yiyang Hao, and Xing Hu. 2023. SkCoder: A Sketch-based Approach for Automatic Code Generation. In 45th IEEE/ACM International Conference on Software Engineering, ICSE 2023, Melbourne, Australia, May 14-20, 2023. IEEE, 2124–2135. https://doi.org/10.1109/ICSE48619.2023.00179
- [17] Jia Li, Chongyang Tao, Zhi Jin, Fang Liu, Jia Li, and Ge Li. 2023. ZC<sup>3</sup>: Zero-Shot Cross-Language Code Clone Detection. In 38th IEEE/ACM International Conference on Automated Software Engineering, ASE 2023, Luxembourg, September 11-15, 2023. IEEE, 875–887. https://doi.org/10.1109/ASE56229.2023.00210

- [18] Jia Li, Yunfei Zhao, Yongmin Li, Ge Li, and Zhi Jin. 2024. AceCoder: An Effective Prompting Technique Specialized in Code Generation. ACM Trans. Softw. Eng. Methodol. (jul 2024). https://doi.org/10.1145/3675395 Just Accepted.
- [19] Shuai Lu, Nan Duan, Hojae Han, Daya Guo, Seung-won Hwang, and Alexey Svyatkovskiy. 2022. ReACC: A Retrieval-Augmented Code Completion Framework. In Proceedings of the 60th Annual Meeting of the Association for Computational Linguistics (Volume 1: Long Papers), ACL 2022, Dublin, Ireland, May 22-27, 2022, Smaranda Muresan, Preslav Nakov, and Aline Villavicencio (Eds.). Association for Computational Linguistics, 6227–6240. https://doi.org/10.18653/V1/2022.ACL-LONG.431
- [20] Robert C. Martin. 2009. Clean Code a Handbook of Agile Software Craftsmanship. Prentice Hall. http://vig.pearsoned. com/store/product/1,1207,store-12521\_isbn-0132350882,00.html
- [21] Daye Nam, Andrew Macvean, Vincent J. Hellendoorn, Bogdan Vasilescu, and Brad A. Myers. 2024. Using an LLM to Help With Code Understanding. In Proceedings of the 46th IEEE/ACM International Conference on Software Engineering, ICSE 2024, Lisbon, Portugal, April 14-20, 2024. ACM, 97:1–97:13. https://doi.org/10.1145/3597503.3639187
- [22] OpenAI. 2024. GPT-4o. https://openai.com/index/hello-gpt-4o/.
- [23] Kishore Papineni, Salim Roukos, Todd Ward, and Wei-Jing Zhu. 2002. Bleu: a Method for Automatic Evaluation of Machine Translation. In Proceedings of the 40th Annual Meeting of the Association for Computational Linguistics, July 6-12, 2002, Philadelphia, PA, USA. ACL, 311–318. https://doi.org/10.3115/1073083.1073135
- [24] Nils Reimers and Iryna Gurevych. 2019. Sentence-BERT: Sentence Embeddings using Siamese BERT-Networks. In Proceedings of the 2019 Conference on Empirical Methods in Natural Language Processing and the 9th International Joint Conference on Natural Language Processing, EMNLP-IJCNLP 2019, Hong Kong, China, November 3-7, 2019, Kentaro Inui, Jing Jiang, Vincent Ng, and Xiaojun Wan (Eds.). Association for Computational Linguistics, 3980–3990. https: //doi.org/10.18653/V1/D19-1410
- [25] Shuo Ren, Daya Guo, Shuai Lu, Long Zhou, Shujie Liu, Duyu Tang, Neel Sundaresan, Ming Zhou, Ambrosio Blanco, and Shuai Ma. 2020. CodeBLEU: a Method for Automatic Evaluation of Code Synthesis. *CoRR* abs/2009.10297 (2020). arXiv:2009.10297 https://arxiv.org/abs/2009.10297
- [26] Stephen E. Robertson and Hugo Zaragoza. 2009. The Probabilistic Relevance Framework: BM25 and Beyond. Found. Trends Inf. Retr. 3, 4 (2009), 333–389. https://doi.org/10.1561/1500000019
- [27] Baptiste Rozière, Jonas Gehring, Fabian Gloeckle, Sten Sootla, Itai Gat, Xiaoqing Ellen Tan, Yossi Adi, Jingyu Liu, Tal Remez, Jérémy Rapin, Artyom Kozhevnikov, Ivan Evtimov, Joanna Bitton, Manish Bhatt, Cristian Canton-Ferrer, Aaron Grattafiori, Wenhan Xiong, Alexandre Défossez, Jade Copet, Faisal Azhar, Hugo Touvron, Louis Martin, Nicolas Usunier, Thomas Scialom, and Gabriel Synnaeve. 2023. Code Llama: Open Foundation Models for Code. *CoRR* abs/2308.12950 (2023). https://doi.org/10.48550/ARXIV.2308.12950 arXiv:2308.12950
- [28] Ian Scheffler. 2023. A Talk About GitHub Copilot. https://www.freethink.com/robots-ai/github-copilot.
- [29] scikit learn. 2024. A Public API for Computing AUCPR. https://scikit-learn.org/stable/modules/generated/sklearn. metrics.auc.html.
- [30] scikit learn. 2024. A Public API for Computing AUROC. https://scikit-learn.org/stable/modules/generated/sklearn. metrics.roc\_auc\_score.html.
- [31] SnapLogic. 2024. Python vs. Java Performance Comparison & Examples. https://www.snaplogic.com/glossary/pythonvs-java-performance.
- [32] Claudio Spiess, David Gros, Kunal Suresh Pai, Michael Pradel, Md. Rafiqul Islam Rabin, Amin Alipour, Susmit Jha, Prem Devanbu, and Toufique Ahmed. 2024. Calibration and Correctness of Language Models for Code. *CoRR* abs/2402.02047 (2024). https://doi.org/10.48550/ARXIV.2402.02047 arXiv:2402.02047
- [33] Zeyu Sun, Qihao Zhu, Yingfei Xiong, Yican Sun, Lili Mou, and Lu Zhang. 2020. TreeGen: A Tree-Based Transformer Architecture for Code Generation. In The Thirty-Fourth AAAI Conference on Artificial Intelligence, AAAI 2020, The Thirty-Second Innovative Applications of Artificial Intelligence Conference, IAAI 2020, The Tenth AAAI Symposium on Educational Advances in Artificial Intelligence, EAAI 2020, New York, NY, USA, February 7-12, 2020. AAAI Press, 8984–8991. https://doi.org/10.1609/AAAI.V34I05.6430
- [34] Hugo Touvron, Louis Martin, Kevin Stone, Peter Albert, Amjad Almahairi, Yasmine Babaei, Nikolay Bashlykov, Soumya Batra, Prajjwal Bhargava, Shruti Bhosale, Dan Bikel, Lukas Blecher, Cristian Canton-Ferrer, Moya Chen, Guillem Cucurull, David Esiobu, Jude Fernandes, Jeremy Fu, Wenyin Fu, Brian Fuller, Cynthia Gao, Vedanuj Goswami, Naman Goyal, Anthony Hartshorn, Saghar Hosseini, Rui Hou, Hakan Inan, Marcin Kardas, Viktor Kerkez, Madian Khabsa, Isabel Kloumann, Artem Korenev, Punit Singh Koura, Marie-Anne Lachaux, Thibaut Lavril, Jenya Lee, Diana Liskovich, Yinghai Lu, Yuning Mao, Xavier Martinet, Todor Mihaylov, Pushkar Mishra, Igor Molybog, Yixin Nie, Andrew Poulton, Jeremy Reizenstein, Rashi Rungta, Kalyan Saladi, Alan Schelten, Ruan Silva, Eric Michael Smith, Ranjan Subramanian, Xiaoqing Ellen Tan, Binh Tang, Ross Taylor, Adina Williams, Jian Xiang Kuan, Puxin Xu, Zheng Yan, Iliyan Zarov, Yuchen Zhang, Angela Fan, Melanie Kambadur, Sharan Narang, Aurélien Rodriguez, Robert Stojnic, Sergey Edunov, and Thomas Scialom. 2023. Llama 2: Open Foundation and Fine-Tuned Chat Models. *CoRR* abs/2307.09288 (2023). https://doi.org/10.48550/ARXIV.2307.09288 arXiv:2307.09288

Showing LLM-Generated Code Selectively Based on Confide RaenofeleIntersacronym 'XX, June 03-05, 2018, Woodstock, NY

- [35] Yao Wan, Wei Zhao, Hongyu Zhang, Yulei Sui, Guandong Xu, and Hai Jin. 2022. What Do They Capture? A Structural Analysis of Pre-Trained Language Models for Source Code. In 44th IEEE/ACM 44th International Conference on Software Engineering, ICSE 2022, Pittsburgh, PA, USA, May 25-27, 2022. ACM, 2377–2388. https://doi.org/10.1145/3510003.3510050
- [36] Yile Wang, Peng Li, Maosong Sun, and Yang Liu. 2023. Self-Knowledge Guided Retrieval Augmentation for Large Language Models. In *Findings of the Association for Computational Linguistics: EMNLP 2023, Singapore, December 6-10, 2023*, Houda Bouamor, Juan Pino, and Kalika Bali (Eds.). Association for Computational Linguistics, 10303–10315. https://doi.org/10.18653/V1/2023.FINDINGS-EMNLP.691
- [37] Zhijie Wang, Zijie Zhou, Da Song, Yuheng Huang, Shengmai Chen, Lei Ma, and Tianyi Zhang. 2024. Where Do Large Language Models Fail When Generating Code? CoRR abs/2406.08731 (2024). https://doi.org/10.48550/ARXIV.2406.08731 arXiv:2406.08731
- [38] Wikipedia. 2024. Levenshtein Distance. https://en.wikipedia.org/wiki/Levenshtein\_distance.
- [39] Miao Xiong, Zhiyuan Hu, Xinyang Lu, Yifei Li, Jie Fu, Junxian He, and Bryan Hooi. 2023. Can LLMs Express Their Uncertainty? An Empirical Evaluation of Confidence Elicitation in LLMs. *CoRR* abs/2306.13063 (2023). https: //doi.org/10.48550/ARXIV.2306.13063 arXiv:2306.13063
- [40] Pengcheng Yin and Graham Neubig. 2018. TRANX: A Transition-based Neural Abstract Syntax Parser for Semantic Parsing and Code Generation. In Proceedings of the 2018 Conference on Empirical Methods in Natural Language Processing, EMNLP 2018: System Demonstrations, Brussels, Belgium, October 31 - November 4, 2018, Eduardo Blanco and Wei Lu (Eds.). Association for Computational Linguistics, 7–12. https://doi.org/10.18653/V1/D18-2002
- [41] Zhiqiang Yuan, Mingwei Liu, Shiji Ding, Kaixin Wang, Yixuan Chen, Xin Peng, and Yiling Lou. 2024. Evaluating and Improving ChatGPT for Unit Test Generation. Proc. ACM Softw. Eng. 1, FSE (2024), 1703–1726. https://doi.org/10.1145/ 3660783
- [42] Mozhi Zhang, Mianqiu Huang, Rundong Shi, Linsen Guo, Chong Peng, Peng Yan, Yaqian Zhou, and Xipeng Qiu. 2024. Calibrating the Confidence of Large Language Models by Eliciting Fidelity. *CoRR* abs/2404.02655 (2024). https://doi.org/10.48550/ARXIV.2404.02655 arXiv:2404.02655
- [43] Mozhi Zhang, Mianqiu Huang, Rundong Shi, Linsen Guo, Chong Peng, Peng Yan, Yaqian Zhou, and Xipeng Qiu. 2024. Calibrating the Confidence of Large Language Models by Eliciting Fidelity. CoRR abs/2404.02655 (2024). https://doi.org/10.48550/ARXIV.2404.02655 arXiv:2404.02655
- [44] Yaqin Zhou, Shangqing Liu, Jing Kai Siow, Xiaoning Du, and Yang Liu. 2019. Devign: Effective Vulnerability Identification by Learning Comprehensive Program Semantics via Graph Neural Networks. In Advances in Neural Information Processing Systems 32: Annual Conference on Neural Information Processing Systems 2019, NeurIPS 2019, December 8-14, 2019, Vancouver, BC, Canada, Hanna M. Wallach, Hugo Larochelle, Alina Beygelzimer, Florence d'Alché-Buc, Emily B. Fox, and Roman Garnett (Eds.). 10197–10207. https://proceedings.neurips.cc/paper/2019/hash/ 49265d2447bc3bbfe9e76306ce40a31f-Abstract.html
- [45] Qihao Zhu, Daya Guo, Zhihong Shao, Dejian Yang, Peiyi Wang, Runxin Xu, Y Wu, Yukun Li, Huazuo Gao, Shirong Ma, et al. 2024. DeepSeek-Coder-V2: Breaking the Barrier of Closed-Source Models in Code Intelligence. arXiv preprint arXiv:2406.11931 (2024).
- [46] Yuqi Zhu, Jia Li, Ge Li, Yunfei Zhao, Jia Li, Zhi Jin, and Hong Mei. 2024. Hot or Cold? Adaptive Temperature Sampling for Code Generation with Large Language Models. In Thirty-Eighth AAAI Conference on Artificial Intelligence, AAAI 2024, Thirty-Sixth Conference on Innovative Applications of Artificial Intelligence, IAAI 2024, Fourteenth Symposium on Educational Advances in Artificial Intelligence, EAAI 2014, February 20-27, 2024, Vancouver, Canada, Michael J. Wooldridge, Jennifer G. Dy, and Sriraam Natarajan (Eds.). AAAI Press, 437–445. https://doi.org/10.1609/AAAI.V38I1.27798

Received 20 February 2007; revised 12 March 2009; accepted 5 June 2009