arXiv:2410.15148v1 [cs.CL] 19 Oct 2024

Less is More: Parameter-Efficient Selection of Intermediate Tasks for Transfer Learning

David Schulte, Felix Hamborg, Alan Akbik

Humboldt University of Berlin davidsiriusschulte@gmail.com {felix.hamborg, alan.akbik}@hu-berlin.de

Abstract

Intermediate task transfer learning can greatly improve model performance. If, for example, one has little training data for emotion detection, first fine-tuning a language model on a sentiment classification dataset may improve performance strongly. But which task to choose for transfer learning? Prior methods producing useful task rankings are infeasible for large source pools, as they require forward passes through all source language models. We overcome this by introducing Embedding Space Maps (ESMs), light-weight neural networks that approximate the effect of fine-tuning a language model. We conduct the largest study on NLP task transferability and task selection with 12k source-target pairs. We find that applying ESMs on a prior method reduces execution time and disk space usage by factors of 10 and 278, respectively, while retaining high selection performance (avg. regret@5 score of 2.95).

1 Introduction

The current default approach for supervised learning in NLP involves directly fine-tuning a pretrained transformer using labeled data of the target task. However, prior work showed that in some cases it is beneficial to perform two consecutive fine-tunings in a row: first, on an *intermediate task*, and then on the target task (Phang et al., 2018; Vu et al., 2020). This may be particularly effective when little training data exists for the target task, while much exists for the intermediate task.

However, whether and how much performance is gained with intermediate task transfer learning heavily depends on the chosen intermediate task. Worse, finding the best intermediate task for a given target task is a non-trivial problem given the large amount of labeled datasets that exist for NLP. For instance, the HuggingFace Hub alone contains more than 160k datasets and 700k models. This renders an exhaustive search for the best possible intermediary task infeasible. The problem of finding promising intermediate tasks for a target task is called intermediate task selection.¹

Prior work investigates approaches for finding suitable intermediate tasks given a source transformer LM and a target task (Achille et al., 2019; Bassignana et al., 2022; Li et al., 2020; Nguyen et al., 2020; Tran et al., 2019; Vu et al., 2020). These approaches rely on the local availability of (large) source models or a space-intense representation of source datasets. Methods also require resource-intensive computation for each source-target pair (Poth et al., 2021; You et al., 2021b). Thus, most approaches are infeasible in real-world scenarios, i.e., with large source pools and constrained resources. While the large pool of available models and datasets is a valuable resource, user cannot optimally utilize it (You et al., 2021b).

This paper makes two contributions. First, we propose Embedding Space Maps (ESMs), linear transformations of the embedding space, to be used in combination with LogME (You et al., 2021a), a source selection method that achieves high selection performance but suffers from its dependency on forward passes through each source model. We overcome this by approximating the embeddings of fine-tuned language models with ESMs. The resulting source selection method ESM-LogME reduces execution time by a factor of 10 and disk space usage by a factor of 278, and thus enables efficient source selection also on large source pools.

Second, we compare the performance of ESM-LogME to prior methods in the to date largest study on transferability across NLP tasks with more than 1.5k source datasets from HuggingFace Hub and 8 target datasets across several task types and languages. The results show that ESM-LogME is the

¹In contrast, source selection includes ranking source models of any kind, e.g., not only intermediate tasks (already fine-tuned language models), but also only pre-trained models.

best-performing source selection method that is feasible in real-world scenarios. We release source code and all resources under the Apache 2 license. Our Python package also allows to share and find ESMs to facilitate efficient source selection among researchers and practitioners. The repository is available at: https://github.com/davidschulte/hfdataset-selector

2 Related Work

Transfer learning is a common paradigm in NLP. With BERT, Devlin et al. (2019) propose encoders that are trained on a large corpus and then finetuned on individual target tasks. Phang et al. (2018) show that language models can benefit from adding an intermediate fine-tuning step. This procedure is called intermediate task transfer learning. One of its challenges is finding the right intermediate task.

Source selection methods determine transfer suitability of source tasks for a given target task. The resulting rankings enable users to pick the potentially best sources, e.g., to perform transfer learning using these top picks to find the actual best source. Methods typically consist of two resource-intense phases. In a one-time process, for each source a target-independent representation is created (P1). Then, for a given target task, a ranking is produced using these representations (P2).

TextEmb (Vu et al., 2020) and TaskEmb (Achille et al., 2019) embed datasets into a vector space and compute the distance of their representations. TaskEmb shows good performance in the literature, but its vector representation is in general as large as the language model itself. The vectors produced by TextEmb are small, but describe only the task domain and not the relation of inputs and labels.

NCE (Tran et al., 2019), LEEP (Nguyen et al., 2020), and LogME (You et al., 2021a) rank source models by evaluating pseudo-labels, their distributions, and target embeddings. These methods show state-of-the-art performance in source selection, but require forward passes through each source model. For scenarios with many source models, such approaches may thus be infeasible.

Prior studies evaluate the effect of intermediate task transfer learning and the performance of source selection methods on NLP tasks (Bassignana et al., 2022; Poth et al., 2021; Vu et al., 2020). But these studies do not represent real-world scenarios. Employed source pools are small (n < 50), whereas users can and have to choose from a very large pool of source datasets and models. Also, studies largely do not evaluate execution time and disk space usage. We argue that efficiency is crucial for practical use of source selection methods.

In sum, prior work can achieve high ranking accuracy, but does not explore source selection in real-world scenarios. Studies largely neglect efficiency and use benchmarks that do not resemble source pools available on popular model hubs.

3 Embedding Space Maps

Fine-tuning a base language model f_0 on a task Tusing dataset \mathcal{D}_T results in a fine-tuned language model f_T , which embeds texts differently than the base language model. We describe this effect as a function $h_{0\to T}$ on the embedding space and approximate this function using a neural network, which we call ESM, $\phi_{0\to T}$. Specifically, an ESM's inputs are embeddings produced by the base model f_0 and its outputs are d-dimensional approximations of the embeddings produced by the fine-tuned model f_T . Attaching this network to a base model allows us to approximate how the respective fine-tuned model embeds a given text x.

$$\phi_{0 \to T}(f_0(x)) \approx h_{0 \to T}(f_0(x)) = f_T(x) \qquad (1)$$

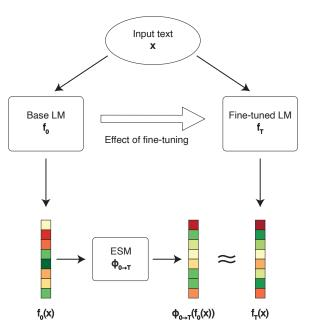


Figure 1: Embedding Space Maps approximate how a fine-tuned language model embeds an input text x by transforming embeddings produced by the base model.

For phase P1 (cf. Section 2), i.e., to train an ESM, we embed each text x of a dataset \mathcal{D} with both f_0 and f_T . We train the ESM $\phi_{0\to T}$ by using

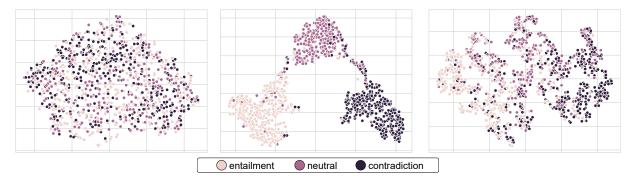


Figure 2: We use T-SNE to visualize embeddings of inputs of the SNLI validation split using BERT (l.), BERT fine-tuned on SNLI (m.), and BERT and an ESM that was trained using the fine-tuned model (r.). The ESM-transformed embeddings are clearly arranged with regard to their classes. While classes are not as distinguished as when embedded by the fine-tuned model, a clear gradient is visible (albeit having applied dimension reduction).

the resulting embeddings $(f_0(x), f_T(x))$ as train examples. Although any dataset could be used in this step, we choose to embed D_T (the dataset that f_0 was fine-tuned on to obtain f_T), as its input texts describe task T and its effect on the language model best.²

For P2, we once compute embeddings for the inputs of a target task using the base model and transform them using an ESM for each intermediate task. Following this, we rank sources by the LogME score of their ESM-transformed embeddings and target labels. We call this workflow ESM-LogME. Since ESMs approximate the embeddings produced by the intermediate model, ESM-LogME can be viewed as an approximation of LogME.

We design ESMs as a single forward layer to minimize their size and computational complexity. Therefore, ESMs are linear transformations. This design choice greatly reduces the amount of parameters needed to describe fine-tuning f_0 on a task, e.g., from 110M to less than 0.6M for BERT. Thus, ESMs drastically reduce compute cost and disk space usage of source representations.

Since $h_{0\to T}$ is the result of changing (many) parameters inside the language model, $\phi_{0\to T}$ underfits this function. Our evaluation shows that—albeit their simplicity—ESMs can encode abstract characteristics of their corresponding task. For a more intuitive understanding of the concept of ESMs, we visualize how well they approximate the effect of fine-tuning in an experiment (see Figure 2).

ESMs are parameter-efficient representations of transfer learning that are attached to a base language model. This modular design of ESMs resembles that of adapters (Houlsby et al., 2019; Pfeiffer

et al., 2020). While adapter blocks are inserted between transformer layers of a language model, ESMs are placed solely on top. Using adapters for source selection requires a forward pass through the entire language model for each source. This also holds for state-of-the-art methods such as Log-ME. In contrast, with ESMs, only a single forward pass through the base language model is required to compute the base embeddings of the target task. These can then quickly be transformed using an ESM for each intermediate task. In turn, ESMs significantly decrease computational effort in P2.

4 Experimental Setup

In contrast to prior studies, we aim to evaluate ranking performance in a real-world scenario. We parse datasets from the HuggingFace Hub and heuristically determine their input and label columns to gather as many intermediate tasks as possible. This process includes searching for common column names, analyzing column types and contents³. The resulting pool consists of 1553 datasets (1496 classification and 57 regression tasks).

We manually curate a selection of target datasets that is diverse as to task type, domain, and language. It consists of datasets or subsets from **IMDB** (Maas et al., 2011), TweetEval with Emotion and Sentiment subsets (**TES**, **TSS**) (Barbieri et al., 2020), **J-STS** (Kurihara et al., 2022), Multi-Dimensional Gender Bias Classification (**MDGB**) (Dinan et al., 2020), the English subset of **PAWS-X** (Yang et al., 2019), Query Wellformedness (**GQW**) (Faruqui and Das, 2018), and Civil Comments (**GCC**) (Borkan et al., 2019).⁴ We artificially re-

 $^{^{2}}$ We train ESMs for 10 epochs with a learning rate of 0.001 and weight decay of 0.01.

³Cf. Appendix B.2.

⁴Cf. Appendix B.1.

	NDCG	Classifi R@1	cation R@3	R@5	NDCG	Regre R@1	ssion R@3	R@5	Runtime (ms)	Memory (MB)
ESM-LogME	57	6.85	3.83	1.91	61	10.53	7.41	4.69	423	2
LogME	82	2.89	0.12	0.12	86	1.64	1.64	1.64	4,501	639
Vocabulary Overlap	59	4.45	2.37	1.80	60	22.07	12.25	11.24	8,579	5
TaskEmb	46	15.28	13.62	13.08	80	7.38	3.02	3.02	2,767	639
TextEmb	54	7.97	7.26	6.73	54	7.32	11.52	11.10	0.01	0.01
Frozen Transfer	46	6.91	3.79	3.00	66	8.53	1.76	1.76	10,541	639
NCE	74	4.47	2.70	0.12	-	-	-	-	3,857	639
LEEP	82	1.90	0.12	0.12	-	-	-	-	3,893	639

Table 1: Overview of Ranking Performances and Efficiency

duce the train size of target datasets to 1k rows to simulate data scarcity and of source datasets to 10k rows for evaluation efficiency.

We use BERT (*bert-base-multilingual-uncased*), perform transfer learning for all source-target pairs⁵, and evaluate the rankings of several source selection methods using the realized performance gains on a validation dataset as ground truth.⁶ We calculate source rankings using ESM-LogME, LogME, NCE, LEEP, TextEmb, TaskEmb, vocabulary overlap (Jacard Index of the sets of tokenized inputs), and fine-tuning source models while freezing the parameters of the language model. Model performance is measured in accuracy for classification tasks and as mean of Pearson correlation and Spearman's rank corr. coefficient for regression.

We follow prior work (Vu et al., 2020; Poth et al., 2021) and measure the quality of source rankings using NDCG (Järvelin and Kekäläinen, 2002) and regret@k (Renggli et al., 2020) with k = 1, 3, 5 (all reported as pp.). Effectively, R@k expresses how well the best task in the selected k tasks performs compared to using the best task from the entire pool. The metric assumes that users employ transfer learning on all k selected tasks to find the actual best from those. We use R@5 as the primary metric.

5 Results

5.1 Transfer Results

Figure 3 shows the performance for each target task distributed over all source tasks. With one exception, target tasks benefit from the majority of intermediate tasks, albeit to a different extent. Though, depending on the chosen intermediate task, transfer learning may also degrade performance compared

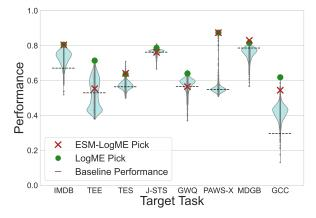


Figure 3: The baseline performance indicates the performance resulting from fine-tuning the base model without any intermediary task. Marks indicate the sources ranked highest by ESM-LogME and LogME.

to the base model.⁷ The findings highlight the effectiveness of intermediate task transfer learning, but also the importance of proper task selection.

5.2 Source Ranking Evaluation

Model-based methods perform better than datasetbased approaches (Table 1). In particular, LogME, NCE, and LEEP produce the best rankings (R@5 of 0.12 for classification and 1.64 for regression).⁸ ESM-LogME performs better than most remaining methods on classification target tasks (1.91). Its performance slightly worsens on regression targets (4.69). However, in 4 target tasks, the best source task is contained in the top 5 rankings of ESM-LogME (0). Averaged over all tasks, ESM-LogME yields R@5 of 2.95, i.e., transferring from the best of the top 5 picks leads to 97.05% of the best possible performance of the entire source pool.⁹

⁵We train the model for 3 epochs with a learning rate of 2e - 5 and a weight decay of 0.01.

⁶Computations were run on a single Nvidia RTX 600 GPU.

⁷The best sources generally are of the same task type, e.g., sentiment classification, as the target (cf. Appendix A.1).

⁸NCE and LEEP have to be treated separately: as they do not apply to regression tasks, we evaluate them on a source pool that contains only classification tasks.

⁹For detailed results per target task, cf. Appendix A.2.

Figure 3 shows the source tasks ranked highest by ESM-LogME and LogME. While for 3 target tasks the top 1 picks of ESM-LogME lead to no significant transfer gains (or even a slight transfer loss), it also finds the best source for 2 of the target tasks (for 2 tasks, it even picks a better source task than LogME, likely due to a positive approximation error). This highlights that the rankings of ESM-LogME and other methods should be used to determine a small candidate set for transfer learning, rather than solely relying on the top pick.

5.3 Efficiency

Results from P1 are target-independent and can be shared publicly. We measure efficiency in P2, which needs to be performed by users for intermediate task selection.

Table 1 shows that ESM-LogME is by far the fastest and also most storage efficient selection method (aside from TextEmb, which yields inferior rankings). It is $\approx 10x$ faster than LogME, NCE, and LEEP and scales well across source tasks, since ESMs can quickly transform base embeddings. It is 278x more storage-efficient than model-based methods, which require trained source models.

6 Conclusion

We show that a linear transformation of the embedding space suffices to describe a source task well enough for source selection. Although ESM-LogME yields less accurate rankings than LogME, our results show that the ESM-LogME workflow performs well on most target tasks (avg. regret@5 score of 2.95). At the same time, ESM-LogME is substantially more efficient than all wellperforming state-of-the-art methods. This makes it the best-performing source selection method that is feasible in a real-world scenario.

7 Limitations

This study has the following limitations that result either from weaknesses of ESM-LogME or resource scarcity during the evaluation.

7.1 Specificity to a language model

One drawback of ESMs is that they are specific to a base language model. In practice, a user might not care which base model they use, but may care only about the performance on the target task. In this case, the user would have to compute target embeddings with several base language models and then apply ESM-LogME using ESMs specific to the corresponding language models.

7.2 ESM Architectures

We designed ESMs as single linear layers for simplicity and efficiency. However, other architectures are also worth exploring. We expect non-linear transformations to better approximate the effect of fine-tuning. On the downside, they are larger and have a higher risk of overfitting.

7.3 Results across language models

In this study, we evaluated ESM-LogME solely on a single base language model. As mentioned previously, users might want to consider several base models. Furthermore, we did not study how well the rankings of ESM-LogME specific to language model *A* could be transferred to intermediate task transfer learning using language model *B*. Poth et al. (2021) show a strong correlation of the performance of source-target pairs using the base models BERT and RoBERTa. This result indicates that intermediate task selection across language models may be viable.

7.4 Dataset sizes

To enable an evaluation across many source tasks, we considered only one configuration of dataset sizes, i.e., 10k source rows (or less) and 1k target rows. Prior work shows that the size of target datasets significantly affects transfer gains (Poth et al., 2021; Vu et al., 2020). We did not research the effect of dataset sizes on task transferability and source selection accuracy.

7.5 Dataset Selection

Our heuristic parsing of the source datasets yields non-sensical datasets resulting from wrong assignments of input or label columns. It also forgoes many datasets whose columns it cannot assign. Additionally, it considers only one input-labelcombination, whereas certain datasets have multiple combinations describing different tasks. Although the target datasets are curated to be as diverse as possible, they only contain a single non-English-language dataset, i.e., J-STS. Thus, the dataset selection does not allow us to analyze the effect of transfer learning across languages. Though, our results on J-STS imply that language may have a significant affect on transferability, since the magnitude of transfer gains are low, and the best sources are largly defined by language and not task type.

7.6 Real-world applicability

The assumption behind the efficiency of ESM-LogME is that users do not have to train the ESM for each source themselves. ESM-LogME is useful only if users can access ESMs specific to their chosen base language model and the source datasets in their source pool. This can be facilitated by either storing them on model hubs, such as HuggingFace, or by creating a model hub specific to ESMs, similar to Adapter Hub (Pfeiffer et al., 2020). We plan to initially publish ESMs created for the paper at hand and currently investigate both options.

Acknowledgments

We thank all reviewers for their valuable comments. Felix Hamborg was supported by the WIN program of the Heidelberg Academy of Sciences and Humanities, financed by the Ministry of Science, Research and Arts of the State of Baden-Wurttemberg, Germany, and by the State Criminal Police Office of the State of North Rhine-Westphalia, Germany.

References

- Alessandro Achille, Michael Lam, Rahul Tewari, Avinash Ravichandran, Subhransu Maji, Charless C. Fowlkes, Stefano Soatto, and Pietro Perona. 2019. Task2vec: Task embedding for meta-learning. *CoRR*, abs/1902.03545.
- Francesco Barbieri, Jose Camacho-Collados, Luis Espinosa Anke, and Leonardo Neves. 2020. TweetEval: Unified benchmark and comparative evaluation for tweet classification. In *Findings of the Association* for Computational Linguistics: EMNLP 2020, pages 1644–1650, Online. Association for Computational Linguistics.
- Elisa Bassignana, Max Müller-Eberstein, Mike Zhang, and Barbara Plank. 2022. Evidence > intuition: Transferability estimation for encoder selection. In *Proceedings of the 2022 Conference on Empirical Methods in Natural Language Processing*, pages 4218–4227, Abu Dhabi, United Arab Emirates. Association for Computational Linguistics.
- Daniel Borkan, Lucas Dixon, Jeffrey Sorensen, Nithum Thain, and Lucy Vasserman. 2019. Nuanced metrics for measuring unintended bias with real data for text classification. *CoRR*, abs/1903.04561.
- Jacob Devlin, Ming-Wei Chang, Kenton Lee, and Kristina Toutanova. 2019. BERT: Pre-training of deep bidirectional transformers for language understanding. In *Proceedings of the 2019 Conference of the North American Chapter of the Association for*

Computational Linguistics: Human Language Technologies, Volume 1 (Long and Short Papers), pages 4171–4186, Minneapolis, Minnesota. Association for Computational Linguistics.

- Emily Dinan, Angela Fan, Ledell Wu, Jason Weston, Douwe Kiela, and Adina Williams. 2020. Multidimensional gender bias classification. In Proceedings of the 2020 Conference on Empirical Methods in Natural Language Processing (EMNLP), pages 314–331, Online. Association for Computational Linguistics.
- Manaal Faruqui and Dipanjan Das. 2018. Identifying well-formed natural language questions. In *Proceedings of the 2018 Conference on Empirical Methods in Natural Language Processing*, pages 798–803, Brussels, Belgium. Association for Computational Linguistics.
- Neil Houlsby, Andrei Giurgiu, Stanislaw Jastrzebski, Bruna Morrone, Quentin de Laroussilhe, Andrea Gesmundo, Mona Attariyan, and Sylvain Gelly. 2019. Parameter-efficient transfer learning for NLP. CoRR, abs/1902.00751.
- Kalervo Järvelin and Jaana Kekäläinen. 2002. Cumulated gain-based evaluation of ir techniques. *ACM Trans. Inf. Syst.*, 20:422–446.
- Kentaro Kurihara, Daisuke Kawahara, and Tomohide Shibata. 2022. JGLUE: Japanese general language understanding evaluation. In *Proceedings of the Thirteenth Language Resources and Evaluation Conference*, pages 2957–2966, Marseille, France. European Language Resources Association.
- Yandong Li, Xuhui Jia, Ruoxin Sang, Yukun Zhu, Bradley Green, Liqiang Wang, and Boqing Gong. 2020. Ranking neural checkpoints. *CoRR*, abs/2011.11200.
- Andrew L. Maas, Raymond E. Daly, Peter T. Pham, Dan Huang, Andrew Y. Ng, and Christopher Potts. 2011. Learning word vectors for sentiment analysis. In Proceedings of the 49th Annual Meeting of the Association for Computational Linguistics: Human Language Technologies, pages 142–150, Portland, Oregon, USA. Association for Computational Linguistics.
- Cuong V. Nguyen, Tal Hassner, Cédric Archambeau, and Matthias W. Seeger. 2020. LEEP: A new measure to evaluate transferability of learned representations. *CoRR*, abs/2002.12462.
- Jonas Pfeiffer, Andreas Rücklé, Clifton Poth, Aishwarya Kamath, Ivan Vulić, Sebastian Ruder, Kyunghyun Cho, and Iryna Gurevych. 2020. AdapterHub: A framework for adapting transformers. In *Proceedings* of the 2020 Conference on Empirical Methods in Natural Language Processing: System Demonstrations, pages 46–54, Online. Association for Computational Linguistics.

- Jason Phang, Thibault Févry, and Samuel R. Bowman. 2018. Sentence encoders on stilts: Supplementary training on intermediate labeled-data tasks. *CoRR*, abs/1811.01088.
- Clifton Poth, Jonas Pfeiffer, Andreas Rücklé, and Iryna Gurevych. 2021. What to pre-train on? Efficient intermediate task selection. In *Proceedings of the* 2021 Conference on Empirical Methods in Natural Language Processing, pages 10585–10605, Online and Punta Cana, Dominican Republic. Association for Computational Linguistics.
- Cédric Renggli, André Susano Pinto, Luka Rimanic, Joan Puigcerver, Carlos Riquelme, Ce Zhang, and Mario Lucic. 2020. Which model to transfer? finding the needle in the growing haystack. *CoRR*, abs/2010.06402.
- Anh Tuan Tran, Cuong V. Nguyen, and Tal Hassner. 2019. Transferability and hardness of supervised classification tasks. *CoRR*, abs/1908.08142.
- Tu Vu, Tong Wang, Tsendsuren Munkhdalai, Alessandro Sordoni, Adam Trischler, Andrew Mattarella-Micke, Subhransu Maji, and Mohit Iyyer. 2020. Exploring and predicting transferability across NLP tasks. In Proceedings of the 2020 Conference on Empirical Methods in Natural Language Processing (EMNLP), pages 7882–7926, Online. Association for Computational Linguistics.
- Yinfei Yang, Yuan Zhang, Chris Tar, and Jason Baldridge. 2019. PAWS-X: A cross-lingual adversarial dataset for paraphrase identification. In Proceedings of the 2019 Conference on Empirical Methods in Natural Language Processing and the 9th International Joint Conference on Natural Language Processing (EMNLP-IJCNLP), pages 3687–3692, Hong Kong, China. Association for Computational Linguistics.
- Kaichao You, Yong Liu, Mingsheng Long, and Jianmin Wang. 2021a. Logme: Practical assessment of pre-trained models for transfer learning. *CoRR*, abs/2102.11005.
- Kaichao You, Yong Liu, Jianmin Wang, Michael I. Jordan, and Mingsheng Long. 2021b. Ranking and tuning pre-trained models: A new paradigm of exploiting model hubs. *CoRR*, abs/2110.10545.

A Detailed Results

A.1 Top 10 Source Tasks and ESM-LogME Picks

	Source Task	Perf.	ESM-LM Rank
1	rotten_tomatoes:default	81.0	9
2	amazon_polarity:amazon_polarity	80.5	6
3	sst:dictionary	80.4	1
4	yelp_polarity:plain_text	80.3	17
5	senti_lex:hi	80.3	823
6	BDas/EnglishNLPDataset:EnglishData	80.2	43
7	senti_lex:bg	80.2	204
8	KBLab/overlim:sst_da	80.1	83
9	tweet_eval:emotion	80.0	161
10	silicone:sem	80.0	679

Table 2: Ground Truth Ranking: IMDB

	Source Task	Perf.	True Rank
1	sst:dictionary	80.4	3
2	sst:default	78.6	65
3	kuroneko5943/snap21:CDs_and_Viny1_5	78.6	63
4	kuroneko5943/snap21:Video_Games_5	77.4	172
5	kuroneko5943/snap21:Movies_and_TV_5	79.3	30
6	amazon_polarity:amazon_polarity	80.5	2
7	glue:sst2	79.9	16
8	Patt/ReCoRD_TH_drop:default	72.2	1035
9	rotten_tomatoes:default	81.0	1
10	evaluate/glue-ci:sst2	79.9	15

Table 3: ESM-LogME Ranking: IMDB

	Source Task	Perf.	ESM-LM Rank		Source Task	Perf.	True Rank
1	emo:emo2019	72.73	287	1	sst:dictionary	55.35	643
2	tasksource/crowdflower:text_emotion	71.39	173	2	philschmid/emotion:split	66.31	52
3	silicone:meld_s	71.39	1109	3	Patt/ReCoRD_TH_drop:default	42.78	1323
4	tyqiangz/multilingual-sentiments:ind	70.86	1054	4	sst:default	54.28	690
5	Deysi/sentences-and-emotions:default	69.79	357	5	dair-ai/emotion:split	66.31	45
6	Sharathhebbar24/app_reviews_modded	69.79	674	6	google/civil_comments:default	63.64	148
7	scaredmeow/shopee-reviews-tl-bin	69.52	1156	7	dair-ai/emotion:unsplit	66.58	40
8	tyqiangz/multilingual-sentiments	69.25	985	8	ttxy/emotion:default	66.31	47
9	tyqiangz/multilingual-sentiments:all	68.98	1277	9	d0rj/rudetoxifier data:default	59.63	372
10	tweet_eval:sentiment	68.98	128	10	sst2:default	63.37	160

_

Table 4: Ground Truth Ranking: TEE

Table 5: ESM-LogME Ranking: TEE

	Source Task	Perf.	ESM-LM Rank		Source Task	Perf.	True Rank
1	cardiffnlp/tweet_sentiment_multilingual:all	70.9	4	1	tasksource/crowdflower:airline-sent	64.1	8
2	cardiffnlp/tweet_sentiment_multilingual:e	68.2	51	2	sst:dictionary	62.5	32
3	tyqiangz/multilingual-sentiments:eng	66.8	36	3	sst:default	64.1	7
4	BDas/EnglishNLPDataset:EnglishData	65.8	29	4	cardiffnlp/tweet_sentiment_multilingual:all	70.9	1
5	MichiganNLP/TID-8:goemotions-ann	65.3	44	5	tasksource/crowdflower:text emotion	62.6	29
6	Areeb123/drug_reviews:default	64.2	22	6	yelp_polarity:plain_text	62.6	26
7	sst:default	64.1	3	7	tweet eval:offensive	61.5	53
8	tasksource/crowdflower:airline-sent	64.1	1	8	MichiganNLP/TID-8:sentiment-ann	62.8	22
9	MichiganNLP/TID-8:sentiment-atr	63.8	14	9	claritylab/utcd:out-of-domain	55.7	1199
10	MichiganNLP/TID-8:goemotions-atr	63.6	16	10	glue:sst2	62.9	19

Table 6: Ground Truth Ranking: TES

Table 7: ESM-LogME Ranking: TES

	Source Task	Perf.	ESM-LM Rank		Source Task	Perf.	True Rank
1	llm-book/JGLUE:JNLI	80.76	653	1	kejian/codeparrot-train-more-filter	76.1	1188
2	shunk031/JGLUE:JNLI	80.76	1006	2	Patt/ReCoRD_TH_drop:default	77.0	640
3	clue:cmnli	79.38	665	3	lex glue:case hold	76.64	876
4	shunk031/jsnli:without-filtering	79.27	888	4	sileod/probability_words_nli:reasoning_2	75.94	1258
5	shunk031/jsnli:with-filtering	79.14	998	5	sst:dictionary	76.15	1162
6	xtreme:XNLI	78.99	1060	6	RussianNLP/russian_super_glue:muserc	74.97	1463
7	PNLPhub/FarsTail:FarsTail	78.99	939	7	go emotions:raw	71.16	1551
8	paws:labeled final	78.86	364	8	ltg/norec:default	74.57	1497
9	csebuetnlp/xnli bn:xnli bn	78.77	910	9	metaeval/defeasible-nli:snli	74.7	1489
10	stsb_multi_mt:zh	78.67	664	10	claudios/cubert_ETHPy150Open:variable	76.72	814

Table 8: Ground Truth Ranking: J-STS

Table 9: ESM-LogME Ranking: J-STS

	Source Task	Perf.	ESM-LM Rank		Source Task
1	kuroneko5943/amz20:Baby	65.56	448	1	pragmeval:persuasiveness-eloquence
2	journalists_questions:plain_text	64.65	1075	2	TheBritishLibrary/blbooksgenre:annotate
3	humicroedit:subtask-1	64.24	969	3	Patt/ReCoRD_TH_drop:default
4	joelniklaus/lextreme:swiss_criticality_pr	64.03	92	4	xtreme:PAWS-X.en
5	evaluate/glue-ci:cola	64.02	257	5	ScandEval/scala-is:default
6	glue:cola	64.02	389	6	akhtet/myXNLI:default
7	sbx/superlim-2:dalaj-ged	63.88	241	7	indic_glue:wstp.mr
8	strombergnlp/nordic_langid:10k	63.72	1080	8	sileod/probability_words_nli:reasoning_1
9	kuroneko5943/amz20:CableModem	63.61	54	9	tasksource/mmlu:high_school_macroecon
10	hpprc/janli:base	63.49	511	10	davebulaval/CSMD:meaning_holdout_ide

Table 10: Ground Truth Ranking: GWQ

Table 11: ESM-LogME Ranking: GWQ

Perf.

56.49

50.76

57.91

55.41 59.39

51.83

58.54

60.55

56.9

58.56

True Rank

1144

1475

942 1259

596

1444

828

279

1082

821

True Rank

8

7

3 2 1

5 30 4

88

59

Perf

54.42

55.47

58.18

58.73 61.83

56.18

50.74

56.82

47.98

49.04

	Source Task	Perf.	ESM-LM Rank
1	paws:labeled_final	87.4	1
2	xtreme:PAWS-X.en	87.0	234
3	paws-x:es	85.7	666
4	paws:unlabeled_final	85.4	257
5	paws-x:fr	85.2	317
6	xtreme:PAWS-X.es	84.3	790
7	paws-x:de	84.2	812
8	xtreme:PAWS-X.de	83.1	561
9	xtreme:PAWS-X.zh	82.5	869
10	paws-x:zh	82.5	833

	Source Task	Perf.	True Rank
1	paws:labeled_final	87.4	1
2	claritylab/utcd:out-of-domain	55.4	491
3	tasksource/zero-shot-label-nli:default	53.8	1234
4	turkish_product_reviews:default	55.3	550
5	swag:full	53.8	1250
6	go_emotions:raw	55.2	594
7	seara/ru_go_emotions:raw	55.2	582
8	davebulaval/CSMD:meaning	55.6	420
9	metaeval/defeasible-nli:social	55.5	462
10	TheBritishLibrary/blbooksgenre:annotated	. 52.9	1470

Table 12: Ground Truth Ranking: PAWS-X

Table 13: ESM-LogME Ranking: PAWS-X

	Source Task	Perf.	ESM-LM Rank
1	md_gender_bias:opensubtitles_inferred	83.0	1
2	md_gender_bias:yelp_inferred	82.7	28
3	klue:re	82.5	1244
4	AmazonScience/massive:sw-KE	82.2	1539
5	AI-Sweden/SuperLim:sweana	81.7	1455
6	md gender bias:light inferred	81.6	3
7	DBQ/Mr.Porter.Product.prices.Hungary:de.	. 81.5	1353
8	conv ai 3:conv ai 3	81.4	1461
9	sagteam/author profiling:main	81.3	5
10	DBQ/Gucci.Product.prices.Romania:default	81.2	1336

Source Task Perf. True Rank md_gender_bias:opensubtitles_inferred 83.0 1 2 Patt/ReCoRD_TH_drop:default 69.7 1468 3 md_gender_bias:light_inferred 81.6 6 4 5 md_gender_bias:wizard sagteam/author_profiling:main 430 9 77.9 81.3 6 7 1252 art:anli 73.7 md_gender_bias:funpedia 381 78.1 8 omp:posts_unlabeled 75.9 922 9 10 swag:full 71.2 1424 metaeval/defeasible-nli:social 75.8 945

Table 15: ESM-LogME Ranking: MDGB

	ource Task	Perf.	ESM-LM Rank		Source Task
1 tw	eet_eval:offensive	61.83	5	1	MichiganNLP/TID-8:md-agreement-
2 Ox	AISH-AL-LLM/wiki_toxic:default	58.73	4		ann
3 pie	etrolesci/wikitoxic:default	58.18	3	2	MichiganNLP/TID-8:md-agreement-atr
4 cla	assla/FRENK-hate-en:multiclass	56.82	8	3	pietrolesci/wikitoxic:default
5 cla	assla/FRENK-hate-en:binary	56.18	6	4	OxAISH-AL-LLM/wiki_toxic:default
6 hat	te_speech_filipino:default	56.08	106	5	tweet_eval:offensive
7 Mi	ichiganNLP/TID-8:md-agreement-atr	55.47	2	6	classla/FRENK-hate-en:binary
8 Mi	ichiganNLP/TID-8:md-agreement-	54.42	1	7	sst:dictionary
anı	n			8	classla/FRENK-hate-en:multiclass
9 two	eet_eval:emotion	54.38	198	9	clue:csl
10 tas	sksource/crowdflower:text_emotion	53.88	412	10	d0rj/rudetoxifier_data:default

Table 16: Ground Truth Ranking: GCC

Table 17: ESM-LogME Ranking: GCC

	NDCG	Regret@1	Regret@3	Regret@5
IMDB	78	0.74	0.74	0.74
TEE	25	23.9	8.82	8.82
TES	45	9.59	9.59	0
PAWS-X	63	0	0	0
MDGB	72	0	0	0
J-STS	80	5.77	4.65	4.65
GWQ	59	13.83	11.66	9.41
QCC	45	11.99	5.91	0
avg	58	8.23	5.17	2.95

A.2 Detailed Source Ranking Evaluation

	NDCG	Regret@1	Regret@3	Regret@5
IMDB	73	2.96	2.1	0
TEE	48	6.62	1.84	1.84
TES	30	5.78	3.81	3.81
PAWS-X	84	0	0	0
MDGB	59	6.87	4.1	3.37
J-STS	90	0	0	0
GWQ	57	11.74	11.74	11.74
QCC	33	54.46	25.01	21.98
avg	59	11.05	6.07	5.34

Table 20: Vocabulary Overlap Results

	NDCG	Regret@1	Regret@3	Regret@5
IMDB	59	14.2	11.11	10.12
TEE	31	18.01	18.01	18.01
TES	30	3.81	3.81	3.81
PAWS-X	83	0.46	0	0
MDGB	64	3.37	3.37	1.69
J-STS	89	0	0	0
GWQ	56	21.75	4.37	4.37
QCC	18	30.21	30.21	28.94
avg	54	11.48	8.86	8.37

Table 22: TextEmb Results

	NDCG	Regret@1	Regret@3	Regret@5
IMDB	86	0.62	0.62	0.62
TEE	52	12.87	12.87	0
TES	55	7.19	0	0
PAWS-X	99	0	0	0
MDGB	78	1.69	0	0
J-STS	-	-	-	-
GWQ	-	-	-	-
QCC	-	-	-	-
avg	74	4.47	2.7	0.12

Table 24: NCE Results

	NDCG	Regret@1	Regret@3	Regret@5
IMDB	88	0.62	0.62	0.62
TEE	77	1.84	0	0
TES	65	10.3	0	0
PAWS-X	99	0	0	0
MDGB	81	1.69	0	0
J-STS	87	2.58	2.58	2.58
GWQ	70	2.35	2.35	2.35
QCC	100	0	0	0
avg	83	2.42	0.69	0.69

Table 19: LogME Results

	NDCG	Regret@1	Regret@3	Regret@5
IMDB	69	6.54	4.32	2.96
TEE	39	16.18	12.5	12.5
TES	27	16.5	16.5	16.5
PAWS-X	20	35.47	33.07	33.07
MDGB	74	1.69	1.69	0.36
J-STS	85	3.36	3.36	3.36
GWQ	57	18.79	5.69	5.69
QCC	98	0	0	0
avg	59	12.32	9.64	9.31

Table 21: TaskEmb Results

	NDCG	Regret@1	Regret@3	Regret@5
IMDB	66	3.46	0.74	0.74
TEE	65	0	0	0
TES	15	11.42	10.01	10.01
PAWS-X	28	1.95	1.95	1.95
MDGB	58	17.71	6.27	2.29
J-STS	82	5.79	2.93	2.93
GWQ	65	2.35	2.35	2.35
QCC	51	17.44	0	0
avg	54	7.51	3.03	2.53

Table 23: Frozen Transfer Results

	NDCG	Regret@1	Regret@3	Regret@5
IMDB	87	0.62	0.62	0.62
TEE	79	0	0	0
TES	66	7.19	0	0
PAWS-X	99	0	0	0
MDGB	77	1.69	0	0
J-STS	-	-	-	-
GWQ	-	-	-	-
QCC	-	-	-	-
avg	82	1.9	0.12	0.12

Table 25: LEEP Results

B Datasets

B.1 Target Datasets

	Description	# Classes	Language	Config	Input columns	Label column
IMDB	Sentiment analysis	2	en	plain_text	text	label
TES	Sentiment analysis	3	en	sentiment	text	labe
TEE	Emotion recognition	4	en	emotion	text	labe
PAWS-X	Paraphrase identification	2	en	en	text	labe
MDGB	Gender bias analysis	2	en	convai2_inferred	text	binary_labe
J-STS	Semantical similarity	R	ja	JSTS	sentence1, sentence2	labe
GWQ	Query quality analysis	R	en	default	content	rating
GCC	Hate speech detection	R	en	default	text	toxicity

Table 26: Target Datasets

B.2 Source Datasets

The source datasets were heuristically parsed from the Huggingface Hub. We remove source datasets that are exact duplicates of any of the target datasets. We do not control for duplicates between source datasets.

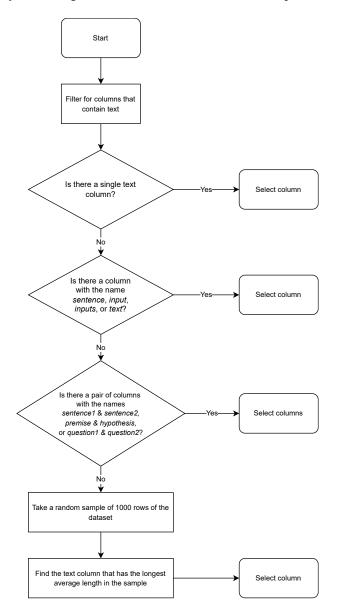


Figure 4: Input Column Assigment

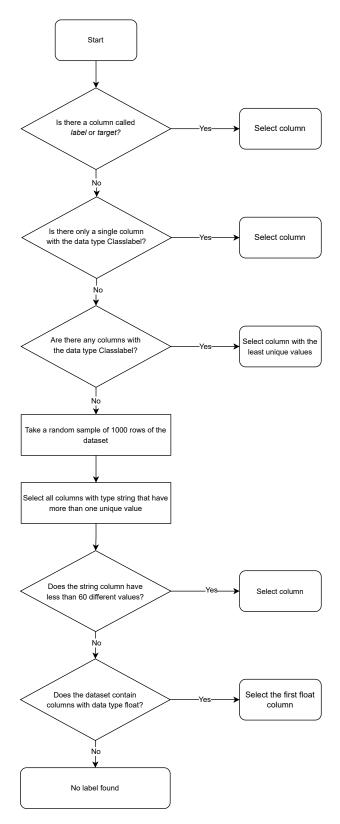


Figure 5: Label Column Assigment