When and How Does CLIP Enable Domain and Compositional Generalization?

Elias Kempf^{*1} Simon Schrodi^{*1} Max Argus¹ Thomas Brox¹

Abstract

The remarkable generalization performance of contrastive vision-language models like CLIP is often attributed to the diversity of their training distributions. However, key questions remain unanswered: Can CLIP generalize to an entirely unseen domain when trained on a diverse mixture of domains (domain generalization)? Can it generalize to unseen classes within partially seen domains (compositional generalization)? What factors affect such generalization? To answer these questions, we trained CLIP models on systematically constructed training distributions with controlled domain diversity and object class exposure. Our experiments show that domain diversity is essential for both domain and compositional generalization, yet compositional generalization can be surprisingly weaker than domain generalization when the training distribution contains a suboptimal subset of the test domain. Through data-centric and mechanistic analyses, we find that successful generalization requires learning of shared representations already in intermediate layers and shared circuitry.

1. Introduction

Foundation models are considered a decisive step towards more generic AI models (Bommasani et al., 2021). For example, CLIP scaled the alignment of image-text pairs via a contrastive loss to millions of samples (Radford et al., 2021; Jia et al., 2021; Zhai et al., 2023). Unlike traditional classifiers from the ImageNet era, which often experience substantial performance drops under distribution shifts, CLIP demonstrates unprecedented generalization to "Out-of-Distribution (OOD)" data (Radford et al., 2021). However, what drives this improved OOD generalization?

Recent work has converged on the conclusion that CLIP's diverse training distribution is the primary factor driving its unprecedented generalization performance. For example, Fang et al. (2022) found that other factors such as language supervision, training data size, or the contrastive loss play only a minor role, while Nguyen et al. (2022) showed that data quality is more important than quantity. More recently, Mayilvahanan et al. (2024b) demonstrated that CLIP's "generalization performance [...] drops to levels similar to what has been observed for ImageNet-trained models" (Mayilvahanan et al., 2024b, p. 10) by limiting the diversity of (visual) domains¹ to a minimum, i.e., by removing all nonnatural samples. This shows that the mixture of various (non-natural) domains plays an important role for CLIP's generalization, yet the underlying mechanisms remain unexplored. This brings us to our core research question:

How does the mixture of diverse (visual) domains in the training data affect CLIP's generalization performance?

In particular, we investigate under which circumstances CLIP can learn the object class invariances across the training domains with the aim to generalize to entirely unseen domains–a fundamental question about its *domain generalization* capability (Blanchard et al., 2011; Muandet et al., 2013; Gulrajani & Lopez-Paz, 2021). We also study questions about CLIP's *compositional generalization* (Hupkes et al., 2020; Wiedemer et al., 2023), which is believed to be an important factor of its generalization performance (Mayilvahanan et al., 2024a; Udandarao et al., 2024) and a longstanding challenge of machine learning research. Adapting Szabó's (2012) classical example, we ask pictorially: Can CLIP, trained on natural images of cats and dogs along with sketches of cats, generalize to sketches of dogs?

To answer such questions, we construct fully controllable experimental conditions that allow precise and systematic manipulation of the domain mixtures and exposure to object classes in the training data (see Figure 1), while keeping all other variables, such as the CLIP model type, training process, and class distribution constant. Specifically, we augmented a base dataset consisting primarily of natural images, such as ImageNet-Captions (Fang et al., 2022), with non-natural samples from DomainNet (Peng et al., 2019), including the domains Clipart, Infograph, Painting, Quick-

1

^{*}Equal contribution ¹University of Freiburg. Correspondence to: Elias Kempf <kempfe@cs.uni-freiburg.de>, Simon Schrodi <schrodi@cs.uni-freiburg.de>.

¹We refer to a domain as a group of images sharing a common style, such as natural images, sketches, paintings, etc.

draw, and Sketch. By systematically including subsets of these domains and their classes, we study questions about CLIP's domain generalization and compositional generalization capabilities. We complement these experiments with in-depth data-centric and mechanistic analyses to understand what changes in the CLIP model led to the improved generalization or failure thereof. Our experiments uncovered the following key findings:

- **Domain diversity improves generalization**: We reaffirm the intuition that diversity of domains in the training distribution is critical for both domain and compositional generalization. However, CLIP only *weakly* generalizes, as there remains a performance gap to a model that has seen similar samples during training.
- Compositional generalization is challenging: Surprisingly, including a domain in the training data does not always improve generalization to unseen classes within that domain. However, ensuring sufficient class diversity within the test domain–ideally with no overlap with the queried classes in evaluation–along with high domain diversity, can significantly reduce the aforementioned performance gap.
- Generalization requires sufficient feature and circuit sharing: When CLIP generalizes well compositionally, it shares more embeddings and intermediate features between different domains. However, CLIP sometimes fails to generalize to certain domains. We provide a twofold explanation: (1) the inputs from these domains lack shared features and, as a result, (2) the model has limited shared intermediate features and circuitry between domains, constraining its ability to generalize effectively. We support this hypothesis through representational similarity analysis and introduce a related concept for circuits²: mechanistic similarity, which measures similarity between circuits.

This work presents a comprehensive study for systematically investigating CLIP's domain generalization and compositional generalization capabilities. This enables us to unveil the capabilities and limitations of CLIP. Our code will be published together with the conference paper.

2. Related Work

OOD generalization of CLIP CLIP's remarkable OOD generalization has sparked research in identifying the factors driving it. Fang et al. (2022) showed that CLIP's training distribution–rather than its dataset size, language supervision, or contrastive loss–is the primary factor of its OOD generalization. Similarly, Nguyen et al. (2022) found that dataset quality outweighs quantity. However, the precise

characteristics of the training distribution contributing to CLIP's generlization performance remained unclear.

While high train-test similarity was initially believed to be a key factor, Mayilvahanan et al. (2024a) found its impact to be smaller than expected. Instead, other factors, such as the class distribution, were shown to have a more important role (Wen et al., 2024). Moreover, caption richness has been found to enhance CLIP's robustness (Xue et al., 2024; Wen et al., 2024), and CLIP's loss fosters the learning of disentangled representations, facilitating the generalization to unseen attribute-object combinations (Abbasi et al., 2024). At the same time, other work revealed that CLIP exhibits behaviors resembling those of supervised classifiers. For example, CLIP fails to generalize when all non-natural images are removed from its training data (Mayilvahanan et al., 2024b), and CLIP can be vulnerable to spurious correlations (Wang et al., 2024). While these works have significantly advanced our understanding of CLIP's OOD generalization, key questions remain. For example, "Can CLIP generalize to an entirely unseen domain?" (domain generalization), "Can CLIP generalize to unseen class-domain combinations?" (compositional generalization), and which factors contribute to such generalization?

OOD generalization beyond CLIP The study of OOD generalization has been a focal point in the recent machine learning literature, covering various learning setups (refer to Table 2 of Gulrajani & Lopez-Paz (2021) for a comprehensive overview). In this work, we focus on two specific setups: domain generalization and compositional generalization. In domain generalization, models are trained on multiple domains and evaluated on an entirely unseen domain (Blanchard et al., 2011; Muandet et al., 2013; Gulrajani & Lopez-Paz, 2021). This is known as "learning from multiple environments" in the causality literature (Peters et al., 2016; Arjovsky et al., 2019; Arjovsky, 2019; Richens & Everitt, 2024). Compositional generalization, on the other hand, examines whether models generalize to unseen combinations of factors which were seen separately in training. Compositional generalization was recently studied for, e.g., (causal) generative models (Atzmon et al., 2020; Okawa et al., 2023; Wiedemer et al., 2023), object-centric models (Wiedemer et al., 2024), disentangled (Xu et al., 2022), and (general) visual representation learning (Misra et al., 2017; Schott et al., 2022; Saranrittichai et al., 2022).

3. Problem Setup

Recent work highlighted that CLIP is trained on a substantial amount of non-natural images (Mayilvahanan et al., 2024b, Table 2), but the role of these non-natural images in enabling CLIP's OOD generalization remains unclear. In this work, we aim to address this question by systemat-

²Interconnected internal model mechanisms/components for performing a specific computation or task (Olah et al., 2020).

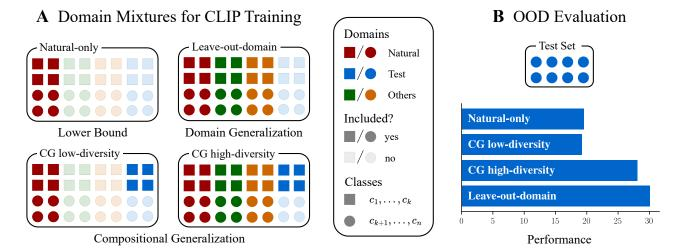


Figure 1: **Training data setups and CLIP's performance in these setups. A**: We systematically varied the domain mixture and object class exposure of CLIP's training data across four scenarios while controlling for other factors like dataset size and model choice. Specifically, we trained CLIP models on (1) mostly natural images ("Natural-only") to obtain a lower performance bound, (2) a diverse set of domains excluding the test domain ("Leave-out-domain") to assess its domain generalization, (3) natural images with a subset of test domain classes ("CG low-diversity") to evaluate its compositional generalization, and (4) a combination of diverse domains plus a subset of test domain classes ("CG high-diversity") for a more diverse compositional generalization setting. **B**: CLIP trained on diverse domains demonstrates stronger OOD generalization compared to training on only natural images or fewer domains. Remarkably, CLIP can perform as well or better even without exposure to some part (i.e., object classes) of the test domain during training.

ically analyzing the effect of different domain mixtures in CLIP's training data (see Figure 1), allowing us to study CLIP's ability to generalize to entirely unseen domains (*domain generalization*) and to novel combinations of known domains and classes (*compositional generalization*).

Notations Let D_0 denote the base domain mostly consisting of natural images with image-text pairs (I_i^0, T_i^0) (red in Figure 1). Further, we consider m non-natural domains D_r for $r \in \{1, \ldots, m\}$ with image-text pairs (I_i^r, T_i^r) (blue, green, orange). Lastly, we consider the object classes $C = \{c_1, \ldots, c_n\}$ for the images I which we divide into two disjoint subsets $C_1 = \{c_1, \ldots, c_k\}$ (squares) and $C_2 = \{c_{k+1}, \ldots, c_n\}$ (circles). We denote the subset of D_r that contains only classes from C' as $D_r^{C'}$.

Training data setups Below, we specify the four training data setups; see Figure 1 for a visual overview.

- Natural-only (lower bound): We train only on our base image domain D_0 (e.g., ImageNet-Captions (Fang et al., 2022), see Section 4 for further details), consisting (almost) exclusively of natural images of *all* classes *C*. This condition serves as our lower bound and mirrors the training distributions considered in Fang et al. (2022); Mayilvahanan et al. (2024b).
- Leave-out-domain (domain generalization): We train on a diversity of domains $\bigcup_{j \neq i} D_j \cup D_0$ but hold

out the test domain D_i , following the classical domain generalization learning setup (Blanchard et al., 2011; Muandet et al., 2013; Gulrajani & Lopez-Paz, 2021). Note we could also interpret this as *extrapolation* in certain cases, i.e., does CLIP generalize to data *outside* the domain coverage seen during training?

Definition 3.1. A model *compositionally generalizes* if it can accurately classify any new combinations of seen factors (here, classes and domains) not seen together during training.

Following this definition, we construct the training data setups for Compositional Generalization (CG) as follows:

- CG low-diversity: We train on the base domain D₀ and a subset of classes C₁ of the test domain D_i^{C₁}: D₀ ∪ D_i^{C₁}.
- CG high-diversity: We train on the base domain D₀, a subset of classes C₁ of the test domain D^{C₁}_i, and a diverse set of other domains D_{j≠i} := U_{j≠i} D_j containing all classes C: D₀ ∪ D^{C₁}_i ∪ D_{j≠i}.

Test data Our test data for *all* training data setups consists of the *same novel* combinations of the classes C_2 of the test domain D_i : $D_i^{C_2}$. By keeping the test set fixed throughout all conditions, we ensure comparability across these setups.

4. Experimental Setup

Datasets We used either ImageNet-Captions (Fang et al., 2022), CC3M (Sharma et al., 2018), or CC12M (Changpinyo et al., 2021) as our base image-text datasets D_0 (red in Figure 1). Captions in ImageNet-Captions are constructed using the title, tag, and description (if provided) to yield maximal descriptiveness. To mitigate the influence of class distribution shift, we augmented the base datasets with natural samples from DomainNet-Real (Peng et al., 2019).

For the domain-specific image-text pairs D_r (blue, green, orange in Figure 1), we used DomainNet's non-natural domains: Clipart, Infograph, Painting, Quickdraw, and Sketch (Peng et al., 2019). Since DomainNet provides no captions, we created captions by using *domain-invariant* templates (e.g., an image of a {class}) or *domain-specific* templates (e.g., a {domain} of a {class}); see Appendix A.2 for further details. We used comparable final training dataset sizes across our different training conditions; refer to Appendix A.3 for details. Finally, the class choices for C_1 and C_2 are provided in Appendix A.4.

Evaluation of CLIP models We evaluated CLIP models in the classical zero-shot classification setting across all DomainNet classes C using the standard OpenAI templates (Radford et al., 2021), extended with templates for the missing domains of DomainNet; see Appendix A.5 for further details. To mitigate the effect of class imbalance, we calculated the *balanced* top-1 accuracy, which we will hereon refer to as top-1 accuracy for brevity.

5. When Does CLIP Exhibit Domain and Compositional Generalization?

In this section, we trained CLIP models on our systematically constructed training data setups (refer to Appendix A.6 for training details), as described in the previous sections and illustrated in Figure 1, to investigate *when* CLIP can achieve domain and compositional generalization. Figure 2 summarizes the results for CLIP models with ResNet-50 vision encoder and trained on ImageNet-Captions as base dataset. We discuss the results and key findings below.

To ensure the validity of our results and findings, we validated them across several alternative choices: (1) base datasets (CC3M, CC12M), (2) vision encoders (ViT-S-32, Swin-T), and (3) contrastive loss choices (SigLIP (Zhai et al., 2023)). These additional results, which are consistent with those in Figure 2, are provided in Appendix B.1.

The role of domain diversity By constructing domain mixtures and controlling for all other factors, such as dataset size or model choice, we are able to isolate the impact of domain diversity in Figure 2. In particular, Figure 2

Table 1: There is a performance gap when CLIP has seen close class samples of the test domain. With sufficient domain diversity, CLIP generalizes well to unseen classes C_2 of the clipart and sketch test domains D_i . However, even in these cases, there remains a gap compared to models also trained on domain-specific samples of the classes, i.e., $D_i^{C_2}$. Appendix B.3 provides the results of the other domains.

Training data setup (Figure 1)	Clipart	Sketch
Leave-out-domain	27.4	30.1
CG high-diversity	27.6	28.1
w/ classes C_2 (upper bound)	36.6 (+9.0)	44.3 (+16.2)

reaffirms the hypothesis that domain diversity is a key factor in enhancing CLIP's generalization: CLIP achieves both significantly better domain and compositional generalization in settings with high domain diversity (Leave-out-domain, CG high-diversity) compared to settings with low domain diversity (Natural-only, CG low-diversity).

While these results demonstrate that domain diversity is critical for the (compositional) generalization of CLIP, they do not provide insights into the importance of each domain individually, since all domains are added at once. Thus, we successively added domains to CG low-diversity until arriving at CG high-diversity to assess their importance.

Figure 3 shows that certain domains contribute more strongly than others, while other domains can even slightly decrease performance on the test domain. These observations suggest that while domain diversity is generally beneficial, the relationship between the added domain(s) and the test domain is a critical factor in facilitating generalization.

Finding 1: Domain diversity enhances domain generalization and compositional generalization. However, the overlap between domains matters, too.

How close is CLIP to the maximally achievable performance? In our previous experiments, we observed that CLIP generalizes well given sufficient domain diversity. However, how close is CLIP to the maximally achievable performance if it had been trained on class-specific samples from the test domain?

Table 1 shows that, even in high diversity settings with better generalization, a gap to the upper bound performance remains. We analyzed the number of test class samples required to close this gap in Appendix B.3. We found that the number of required samples tends to scale linearly.

Achieving good compositional generalization is challeng-

ing While high diversity improves generalization, one may

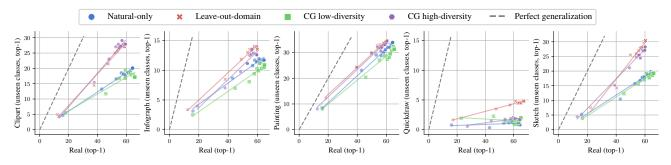


Figure 2: **High diversity domain mixtures exhibit improved effective robustness.** Each point represents the average performance over three consecutive training epochs and three seeds, with higher opacity indicating later training epochs. High diversity domain mixtures, such as Leave-out-domain (red) and CG high diversity (purple), have consistently higher generalization performance than their low diversity counterparts. These gains are especially pronounced in the clipart and sketch domains. However, for the quickdraw domain, generalization fails even in the high diversity settings–a limitation we will further investigate in Section 6.2.

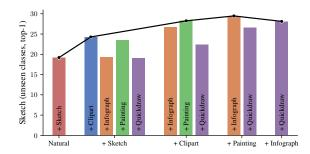


Figure 3: Certain domains contribute more strongly to generalization performance than others. When domains are added successively from CG low-diversity (left) to CG high-diversity (right), some domains significantly improve generalization, while others provide only small gains or even slightly degrade performance.

expect CLIP to generalize better to unseen classes within a test domain if it has seen some other classes of that domain during training. However, Figure 2 surprisingly reveals the opposite: CLIP models trained on a subset of classes from the test domain (CG low-/high-diversity) are often slightly outperformed by models that have not seen the test domain at all (Natural-only, Leave-out-domain).

Finding 2: Compositional generalization can be weaker than domain generalization.

This finding is surprising, since the test domain is entirely unseen and domain generalization can require extrapolation. In contrast, compositional generalization is expected to perform better as it has partial exposure to that domain. However, our results suggest that this intuition may not always hold.

To better understand this, we investigated the role of the test domain's chosen classes for training and the ones that Table 2: Seeing a subset of classes of the test domain can worsen compositional generalization. Including a subset of sketches from DomainNet (CG low/high-diversity) slightly decreases performance on the unseen sketch classes C_2 compared to not seeing that domain at all (Leave-outdomain). However, adding sketches of classes that do not overlap with DomainNet's classes, instead improves compositional generalization performance, suggesting that compositional generalization can be limited by (only) partial, suboptimal inclusion of the test domain.

Training data setup (Figure 1)	Sketch
Natural-only	19.5
Leave-out-domain	30.1
CG low-diversity	19.2
w/ sketches of non-queried classes only	27.1 (+7.9)
CG high-diversity	28.1
w/ sketches of non-queried classes only	36.9 (+8.8)

are queried during evaluation. For example, CLIP may learn the shortcut that all sketches belong to the subset of seen classes, which becomes wrong for the unseen classes queried in evaluation. To test this hypothesis, we replaced DomainNet's sketches of the classes C_1 in our previous CG settings with sketches of the classes C'_1 that are *not* queried in evaluation. For this, we used ImageNet-Sketch (Wang et al., 2019) and excluded all ImageNet classes that overlap with the classes from DomainNet; refer to Appendix A.7 for details on the class overlap.

Table 2 confirms that including sketches of non-queried classes improves compositional generalization. However, it also highlights a failure mode: while compositional generalization can work for CLIP (to some extent, c.f., Table 1), partial exposure to classes of the test domain that overlap

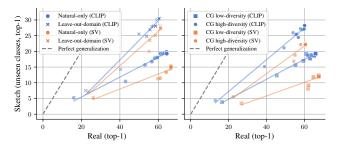


Figure 4: Effective robustness of CLIP vs. supervised classifiers. Similar to CLIP, the robustness of supervised classifiers also increases with the domain diversity of the training data. However, CLIP consistently shows superior performance. Refer to Appendix B.4 for the results on the remaining domains.

with the classes queried in evaluation significantly worsens compositional generalization. We further analyzed the severity of this overlap on compositional generalization performance in Appendix B.2.

The role of language supervision To investigate the influence of language supervision, we replicated our previous experiments with a supervised classifier. Specifically, we trained the classifier on the combined class distribution of ImageNet and DomainNet. Refer to Appendix A.7 for further (training) details.

Figure 4 shows that generalization performance of supervised classifiers increases with domain diversity, similar to CLIP. However, CLIP consistently exhibits higher performance compared to the classifiers, which can be attributable to caption richness (Xue et al., 2024; Wen et al., 2024).

6. Why Does CLIP (Not) Generalize?

In this section, we investigate which changes in the CLIP model led to domain and compositional generalization, or lack thereof, observed in the previous section.

6.1. The Role of Visual Embeddings

Intuitively, we would expect CLIP to share more features in its visual embeddings across domains as generalization improves. To test this hypothesis, we applied an unsupervised dictionary learning technique, i.e., Sparse Autoencoders (SAEs) (Bricken et al., 2023; Huben et al., 2024), to extract interpretable features from CLIP's visual embeddings $\mathbf{a} \in \mathbb{R}^p$:

$$SAE(\mathbf{a}) := (g \circ \phi \circ f)(\mathbf{a}), \tag{1}$$

where ϕ is a ReLU non-linearity, and f and g are the linear encoder with weights $\mathbf{W}_f \in \mathbb{R}^{p \times h}$ and decoder with weights $\mathbf{W}_g \in \mathbb{R}^{h \times p}$, respectively. We trained the SAE Table 3: **Domain diversity increases feature sharing** in the embeddings. We report the percentage point increase in top-k shared SAE features, averaged over $c \in C_2$ and $k \in \{5, 10, 15, 20\}$, when comparing low diversity (Natural-only) to high diversity (Leave-out-domain, CG high-diversity). Note that we used the CLIP models using CC12M as base dataset, since we found that SAEs extracted poor features for the ImageNet-Captions models.

	Clipart	Sketch
Natural-only \rightarrow Leave-out-domain	+7.1	+4.1
Natural-only \rightarrow CG high-diversity	+6.9	+3.4

Table 4: Domain-specific captions do not explain CLIP's poor generalization performance to unseen quickdraw classes in the CG high-diversity setting. As we replace all domain-specific captions (second row), we find that visual embeddings are more aligned (Figure 5b) but this does not lead to improved generalization performance.

Captions		Cl	asses
domain-specific domain-invariant		seen	unseen
50%	50%	50.7	1.7
0%	100%	46.2	0.7

with an L_2 reconstruction loss and L_1 sparsity regularization. Refer to Appendix C.1 for further technical details.

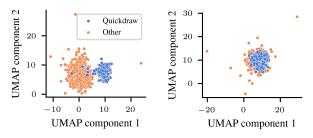
After extracting interpretable features, we computed the percentage overlap of the k most important features between pairs of domains per class. Table 3 confirms that a CLIP model that generalizes better shares indeed more features in its visual embeddings.

Finding 3: CLIP shares more features in its embeddings as generalization improves.

6.2. Why Does CLIP Sometimes Fail To Generalize?

Figure 2 shows that CLIP typically generalizes well compositionally with high domain diversity, except for quickdraw. It is tempting to attribute this solely to the unique characteristics of quickdraw images (Appendix A.1). However, the first row of Table 4 highlights that CLIP can correctly classify the quickdraw images of seen classes, indicating that is has learned something useful for the quickdraw domain, yet CLIP performs poorly on images of unseen classes.

Are domain-specific captions the cause? We initially hypothesized that using domain-specific captions–our training included both domain-invariant and domain-specific captions (Section 4)–might have inadvertently led CLIP to prior-



(a) Domain-invariant and spe-(b) Only domain-invariant capcific captions.

Figure 5: The separation of the visual embeddings between quickdraw and the images of other domains is due to domain information in captions. However, the better alignment of the visual embeddings does not improve compositional generalization (Table 4).

itize uniformity over alignment in its loss function. We suspect this occurs due to the stark visual differences between quickdraw images and those from other domains, making alignment challenging. In order to minimize the total loss in spite of this, CLIP may adopt a shortcut: prioritizing uniformity, aligning quickdraw image embeddings with the text embeddings of the domain-specific captions, while sacrificing alignment with domain-invariant captions. Consequently, we would expect a clear separation between quickdraw image embeddings and those from other domains-and indeed, we observe this (Figure 5a). However, this separation may come at a cost, limiting CLIP's ability to generalize across the quickdraw domain, particularly to unseen classes.

As a remedy, we trained CLIP using only domain-invariant captions. Although the visual embeddings are now better aligned (Figure 5b), generalization performance remains poor (second row of Table 4). Thus, the domain invariance or specificity of captions cannot solely explain CLIP's poor performance on quickdraw images of unseen classes.

The role of shared intermediate features and circuitry

While visual embeddings appear aligned in Figure 5b, it does not necessarily imply that the computations leading up to these embeddings are also aligned. Thus, we hypothesize that *insufficient sharing of intermediate representations and circuits* (Hohman et al., 2019; Olah et al., 2020) within CLIP's vision encoder may explain its poor generalization to the unseen classes. For example, if CLIP learns a separate circuit for quickdraw images instead of sharing sufficient functionality across the domains, such a circuit may work for seen classes but will fail on unseen classes, since the unseen classes of the test domain can only be inferred with the help of the other domains.

Analysis tools To test our hypothesis, we used tools from representational similarity analysis to evaluate intermediate

representations. Additionally, we introduce a novel, related concept for circuits: *mechanistic similarity*, which measures the similarity between circuits.

For the representational analysis, we measured the representational similarity of classes across domains. Specifically, we used center kernel alignment (CKA) (Kornblith et al., 2019) with the unbiased Hilbert-Schmidt Independence Criterion (HSIC) estimator (Song et al., 2012); refer to Appendix C.2 for technical details.

For the mechanistic analysis, we identified the circuit for each class of each domain in the first step. Specifically, we identified the k most important model components–i.e., axisaligned neurons–by computing their indirect effect (Pearl, 2001) on the model's predictions, following recent work (Vig et al., 2020; Schrodi et al., 2022; Meng et al., 2022; Marks et al., 2024). Intuitively, the indirect effect quantifies how much a neuron contributes to the model's prediction. These identified neurons serve as the nodes of the graph representing the circuit. Next, we determined the k' most influential predecessors of each neuron, forming the edges of the circuits, that intuitively represent the information flow. To do this, we computed the indirect effects of the predecessors on each neuron. Refer to Appendix C.3 for further details on this procedure.

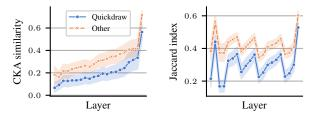
In the second step, we measured circuit similarity using graph similarity measures. Specifically, we measured the similarity of the circuits of each class across different domains, e.g., the circuit for quickdraw dog images vs. those for clipart, infograph, etc. We computed the layer-wise Jaccard index of the k most important neurons, i.e., the nodes of the circuit. Beyond this simple node overlap measure, we used the normalized Weisfeiler-Lehman subtree graph kernel (Shervashidze et al., 2011) to capture more complex structural and hierarchical similarities. Refer to Appendix C.3 for details on these similarity measures.

Result Figure 6 confirms that the quickdraw domain noticeably differs from the other domains, both in terms of representational and mechanistic similarity, supporting our hypothesis that (compositional) generalization requires sufficient sharing of intermediate features and circuitry.

Finding 4: Sufficient sharing of intermediate features and circuitry is crucial for generalization to succeed.

7. Discussion

Compositional generalization Our results indicate that CLIP has a (weak) ability for compositional generalization, which is influenced by the composition of its training data. Specifically, CLIP's compositional generalization performance worsens when a subset of classes of the test domain,



(a) Representational similarity. (b) Amount of shared neurons.

	Quickdraw	Other
Weisfeiler-Lehman similarity (†)	0.218	0.268

(c) Circuit similarity.

Figure 6: **CLIP separates quickdraw images from other domains in its intermediate representations and circuitry, even though final visual embeddings can be aligned.** We used the CLIP model trained on only domain-invariant captions from Figure 5b and Table 4 (second row). Scores are averaged over classes and higher scores mean higher representational similarity (a), more shared neurons (b), or more similar circuitry (c).

that is queried during evaluation, is seen during training (Table 2). However, by including only classes that do not overlap with the queried classes in the training data, CLIP's compositional generalization significantly narrows the gap to the maximally achievable performance. In particular, performance on unseen sketch classes significantly improved from 19.5% (Natural-only) to 36.9% (CG high-diversity w/ non-queried classes only, Table 2), approaching the maximally achievable performance of 44.3% (Table 1). This result supports the hypothesis that compositional generalization.

Our results also allow us to reinterpret the main experiment from Mayilvahanan et al. (2024a, Table 1). In their experiment, the maximally achievable performance corresponds to the unaltered LAION-200M dataset, while the pruned versions of LAION-200M–where, e.g., (near) duplicates of all ImageNet-Sketch classes were removed–can be interpreted analogous to the curated compositional generalization setting with high diversity from above. They observed only a slight deterioration in performance despite these exclusions. Our result suggests that compositional generalization could be the key contributor of the sustained performance observed here, though further analysis is required to exclude other (unknown) factors.

Rethinking CLIP's OOD generalization Recent works have concluded that CLIP's OOD generalization is largely driven by its vast and diverse training distribution (Fang et al., 2022; Mayilvahanan et al., 2024b). Our experiments

reaffirm that while CLIP can *weakly* generalize (Figure 2), a gap persists when compared to a model that has been exposed to class-specific samples of the test domain(s) (Table 1). We believe it is worth studying how narrow this gap can become and if this gap can ever be closed without access to (near) duplicate samples during training.

Mechanistic similarity analysis Mechanistic similarity analysis (Section 6.2) is a general framework that first discovers circuits and then measures their similarity. In future work, we plan to apply this framework to other problems, e.g., to investigate whether multi-lingual LLMs process different languages in similar or very different ways.

Larger dataset sizes At the time of writing, to the best of our knowledge, no large-scale domain datasets comparable to DomainNet currently exists. To address this, future work could filter a diverse dataset, such as LAION (Schuhmann et al., 2021), by domains. For example, the data filtering approach of Mayilvahanan et al. (2024b), which filters images into natural and non-natural, could be extended to various visual domains. The existing filtered natural-only subset of LAION-200M from Mayilvahanan et al. could be directly adopted as our base dataset D_0 .

Although, this would help overcome the scarcity of domainspecific data, we lack the computational resources to conduct such large-scale experiments. However, we are confident that our findings remain robust across dataset sizes, as demonstrated by consistent results in all three base datasets, with sizes ranging from approximately 0.5 M to 10 M samples, in Appendix B.1.

Carbon emission estimate We conducted our experiments mainly on NVIDIA RTX 2080 GPUs and estimated the total GPU hours to be approximately 25 000. With a carbon efficiency of 0.482 kgCO₂eq/kWh³, total emissions are estimated to be about 2 600 kgCO₂eq, using the Machine Learning Impact calculator (Lacoste et al., 2019).

8. Conclusion

In this work, we analyzed when CLIP generalizes to unseen domains and domain-class pairs using systematically created training data setups (see Figure 1), identifying domain diversity as a prerequisite for both domain and compositional generalization. We showed that compositional generalization can fail in certain scenarios, i.e., even perform worse than domain generalization. We supported these findings with in-depth experiments and mechanistic analyses, offering insights into the internal workings that make generalization succeed or fail.

³Estimated carbon efficiency of the global power grid in 2023. Numbers for 2024 were not released at time of writing.

Impact Statement

This paper presents work whose goal is to advance the field of Machine Learning. There are many potential societal consequences of our work, none which we feel must be specifically highlighted here.

Acknowledgements

This research was funded by the the German Research Foundation (DFG) under grant numbers 417962828, 539134284, and 499552394 (SFB 1597).

Simon would like to thank Evgenia Rusak for an insightful discussion that sparked this project.

References

- Abbasi, R., Rohban, M. H., and Baghshah, M. S. Deciphering the role of representation disentanglement: Investigating compositional generalization in clip models. In *ECCV*, 2024.
- Arjovsky, M. Out of Distribution Generalization in Machine Learning. Phd thesis, New York University, 2019. Available at https://arxiv.org/abs/2103.02667.
- Arjovsky, M., Bottou, L., Gulrajani, I., and Lopez-Paz, D. Invariant risk minimization. *arXiv*, 2019.
- Atzmon, Y., Kreuk, F., Shalit, U., and Chechik, G. A causal view of compositional zero-shot recognition. *NeurIPS*, 2020.
- Barthel, K. U., Hezel, N., Schall, K., and Jung, K. navigu. net: Navigation in visual image graphs gets user-friendly. In *Proceedings of the 2023 ACM International Conference on Multimedia Retrieval*, 2023.
- Blanchard, G., Lee, G., and Scott, C. Generalizing from several related classification tasks to a new unlabeled sample. *NeurIPS*, 2011.
- Bommasani, R., Hudson, D. A., Adeli, E., Altman, R., Arora, S., von Arx, S., Bernstein, M. S., Bohg, J., Bosselut, A., Brunskill, E., et al. On the opportunities and risks of foundation models. *arXiv*, 2021.
- Bricken, T., Templeton, A., Batson, J., Chen, B., Jermyn, A., Conerly, T., Turner, N., Anil, C., Denison, C., Askell, A., Lasenby, R., Wu, Y., Kravec, S., Schiefer, N., Maxwell, T., Joseph, N., Hatfield-Dodds, Z., Tamkin, A., Nguyen, K., McLean, B., Burke, J. E., Hume, T., Carter, S., Henighan, T., and Olah, C. Towards monosemanticity: Decomposing language models with dictionary learning. *Transformer Circuits Thread*, 2023. https: //transformer-circuits.pub/2023/ monosemantic-features/index.html.

- Changpinyo, S., Sharma, P., Ding, N., and Soricut, R. Conceptual 12m: Pushing web-scale image-text pre-training to recognize long-tail visual concepts. In *CVPR*, 2021.
- Cherti, M., Beaumont, R., Wightman, R., Wortsman, M., Ilharco, G., Gordon, C., Schuhmann, C., Schmidt, L., and Jitsev, J. Reproducible scaling laws for contrastive language-image learning. In *CVPR*, 2023.
- Fang, A., Ilharco, G., Wortsman, M., Wan, Y., Shankar, V., Dave, A., and Schmidt, L. Data determines distributional robustness in contrastive language image pre-training (clip). In *ICML*, 2022.
- Gulrajani, I. and Lopez-Paz, D. In search of lost domain generalization. In *ICLR*, 2021.
- He, K., Zhang, X., Ren, S., and Sun, J. Deep residual learning for image recognition. In *CVPR*, 2016.
- Hohman, F., Park, H., Robinson, C., and Chau, D. H. P. Summit: Scaling deep learning interpretability by visualizing activation and attribution summarizations. *IEEE transactions on visualization and computer graphics*, 2019.
- Huben, R., Cunningham, H., Smith, L. R., Ewart, A., and Sharkey, L. Sparse autoencoders find highly interpretable features in language models. In *ICLR*, 2024.
- Hupkes, D., Dankers, V., Mul, M., and Bruni, E. Compositionality decomposed: How do neural networks generalise? *JAIR*, 2020.
- Jia, C., Yang, Y., Xia, Y., Chen, Y.-T., Parekh, Z., Pham, H., Le, Q., Sung, Y.-H., Li, Z., and Duerig, T. Scaling up visual and vision-language representation learning with noisy text supervision. In *ICML*, 2021.
- Kornblith, S., Norouzi, M., Lee, H., and Hinton, G. Similarity of neural network representations revisited. In *ICML*, 2019.
- Lacoste, A., Luccioni, A., Schmidt, V., and Dandres, T. Quantifying the carbon emissions of machine learning. *arXiv*, 2019.
- Liu, Z., Lin, Y., Cao, Y., Hu, H., Wei, Y., Zhang, Z., Lin, S., and Guo, B. Swin transformer: Hierarchical vision transformer using shifted windows. In *ICCV*, 2021.
- Marks, S., Rager, C., Michaud, E. J., Belinkov, Y., Bau, D., and Mueller, A. Sparse feature circuits: Discovering and editing interpretable causal graphs in language models. *arXiv*, 2024.
- Mayilvahanan, P., Wiedemer, T., Rusak, E., Bethge, M., and Brendel, W. Does CLIP's generalization performance mainly stem from high train-test similarity? In *ICLR*, 2024a.

- Mayilvahanan, P., Zimmermann, R. S., Wiedemer, T., Rusak, E., Juhos, A., Bethge, M., and Brendel, W. In search of forgotten domain generalization. *arXiv*, 2024b.
- Meng, K., Bau, D., Andonian, A., and Belinkov, Y. Locating and editing factual associations in gpt. *NeurIPS*, 2022.
- Miller, G. A. Wordnet: a lexical database for english. *Communications of the ACM*, 38(11):39–41, 1995.
- Misra, I., Gupta, A., and Hebert, M. From red wine to red tomato: Composition with context. In *CVPR*, 2017.
- Muandet, K., Balduzzi, D., and Schölkopf, B. Domain generalization via invariant feature representation. In *ICML*, 2013.
- Mueller, A., Brinkmann, J., Li, M., Marks, S., Pal, K., Prakash, N., Rager, C., Sankaranarayanan, A., Sharma, A. S., Sun, J., et al. The quest for the right mediator: A history, survey, and theoretical grounding of causal interpretability. *arXiv*, 2024.
- Nguyen, T., Raghu, M., and Kornblith, S. Do wide and deep networks learn the same things? uncovering how neural network representations vary with width and depth. In *ICLR*, 2021.
- Nguyen, T., Ilharco, G., Wortsman, M., Oh, S., and Schmidt, L. Quality not quantity: On the interaction between dataset design and robustness of CLIP. In *NeurIPS*, 2022.
- Okawa, M., Lubana, E. S., Dick, R., and Tanaka, H. Compositional abilities emerge multiplicatively: Exploring diffusion models on a synthetic task. *NeurIPS*, 2023.
- Olah, C., Cammarata, N., Schubert, L., Goh, G., Petrov, M., and Carter, S. Zoom in: An introduction to circuits. *Distill*, 2020.
- Pearl, J. Direct and indirect effects. In UAI, 2001.
- Pearl, J. Causality. Cambridge university press, 2009.
- Peng, X., Bai, Q., Xia, X., Huang, Z., Saenko, K., and Wang, B. Moment matching for multi-source domain adaptation. In *ICCV*, 2019.
- Peters, J., Bühlmann, P., and Meinshausen, N. Causal inference by using invariant prediction: identification and confidence intervals. *Journal of the Royal Statistical Society Series B: Statistical Methodology*, 2016.
- Radford, A., Kim, J. W., Hallacy, C., Ramesh, A., Goh, G., Agarwal, S., Sastry, G., Askell, A., Mishkin, P., Clark, J., et al. Learning transferable visual models from natural language supervision. In *ICML*, 2021.

- Rao, S., Mahajan, S., Böhle, M., and Schiele, B. Discoverthen-name: Task-agnostic concept bottlenecks via automated concept discovery. In *ECCV*, 2024.
- Richens, J. and Everitt, T. Robust agents learn causal world models. In *ICLR*, 2024.
- Saranrittichai, P., Mummadi, C. K., Blaiotta, C., Munoz, M., and Fischer, V. Overcoming shortcut learning in a target domain by generalizing basic visual factors from a source domain. In *ECCV*, 2022.
- Schott, L., Kügelgen, J. V., Träuble, F., Gehler, P. V., Russell, C., Bethge, M., Schölkopf, B., Locatello, F., and Brendel, W. Visual representation learning does not generalize strongly within the same domain. In *ICLR*, 2022.
- Schrodi, S., Saikia, T., and Brox, T. Towards understanding adversarial robustness of optical flow networks. In *CVPR*, 2022.
- Schuhmann, C., Vencu, R., Beaumont, R., Kaczmarczyk, R., Mullis, C., Katta, A., Coombes, T., Jitsev, J., and Komatsuzaki, A. Laion-400m: Open dataset of clip-filtered 400 million image-text pairs. *Workshop@NeurIPS*, 2021.
- Sharma, P., Ding, N., Goodman, S., and Soricut, R. Conceptual captions: A cleaned, hypernymed, image alt-text dataset for automatic image captioning. In ACL, 2018.
- Shervashidze, N., Schweitzer, P., Van Leeuwen, E. J., Mehlhorn, K., and Borgwardt, K. M. Weisfeiler-lehman graph kernels. *JMLR*, 2011.
- Song, L., Smola, A., Gretton, A., Bedo, J., and Borgwardt, K. Feature selection via dependence maximization. *JMLR*, 2012.
- Sundararajan, M., Taly, A., and Yan, Q. Axiomatic attribution for deep networks. In *ICML*, 2017.
- Szabó, Z. G. The case for compositionality. The Oxford handbook of compositionality, 2012.
- Touvron, H., Cord, M., Douze, M., Massa, F., Sablayrolles, A., and Jégou, H. Training data-efficient image transformers & distillation through attention. In *ICML*, 2021.
- Udandarao, V., Prabhu, A., Ghosh, A., Sharma, Y., Torr, P., Bibi, A., Albanie, S., and Bethge, M. No "zero-shot" without exponential data: Pretraining concept frequency determines multimodal model performance. In *NeurIPS*, 2024.
- Vaswani, A., Shazeer, N., Parmar, N., Uszkoreit, J., Jones, L., Gomez, A. N., Kaiser, L. u., and Polosukhin, I. Attention is all you need. In *NeurIPS*, 2017.

- Vig, J., Gehrmann, S., Belinkov, Y., Qian, S., Nevo, D., Singer, Y., and Shieber, S. Investigating gender bias in language models using causal mediation analysis. *NeurIPS*, 2020.
- Wang, H., Ge, S., Lipton, Z., and Xing, E. P. Learning robust global representations by penalizing local predictive power. *NeurIPS*, 2019.
- Wang, Q., Lin, Y., Chen, Y., Schmidt, L., Han, B., and Zhang, T. A sober look at the robustness of clips to spurious features. In *NeurIPS*, 2024.
- Wen, X., Zhao, B., Chen, Y., Pang, J., and Qi, X. What makes clip more robust to long-tailed pre-training data? a controlled study for transferable insights. In *NeurIPS*, 2024.
- Wiedemer, T., Mayilvahanan, P., Bethge, M., and Brendel,W. Compositional generalization from first principles. *NeurIPS*, 2023.
- Wiedemer, T., Brady, J., Panfilov, A., Juhos, A., Bethge, M., and Brendel, W. Provable compositional generalization for object-centric learning. In *ICLR*, 2024.
- Xu, Z., Niethammer, M., and Raffel, C. A. Compositional generalization in unsupervised compositional representation learning: A study on disentanglement and emergent language. *NeurIPS*, 2022.
- Xue, Y., Joshi, S., Nguyen, D., and Mirzasoleiman, B. Understanding the robustness of multi-modal contrastive learning to distribution shift. In *ICLR*, 2024.
- Zhai, X., Mustafa, B., Kolesnikov, A., and Beyer, L. Sigmoid loss for language image pre-training. In *ICCV*, 2023.

A. Further Details for Section 4

A.1. DomainNet Examples

Figure 7 visualizes four examples from all six image domains (clipart, infograph, painting, quickdraw, real, sketch) from DomainNet (Peng et al., 2019). Some domains are more visually similar than others. For example, sketches and quickdraw are typically gray images, while paintings often contain a similar level of image detail as real (natural) images.



Figure 7: Random examples across the six domains of DomainNet.

A.2. DomainNet Training Captions

The DomainNet dataset (Peng et al., 2019) does not include captions. Therefore, we created captions using the class names to train CLIP models on DomainNet data. For this, we used prompt templates similar to Radford et al. (2021). Specifically, we used the following templates:

- "a {domain} of a {class}.",
- "a {class} {domain}.",
- "a {domain} depicting a {class}.",
- "a {class} depicted in a {domain}.",
- "a {domain} showing a {class}.",
- "a {class} is visible in a {domain}.".

For each DomainNet image sample, we randomly sampled one of the templates and inserted the corresponding class name for the placeholder {class}. For the {domain} placeholder, we randomly chose with equal probability a generic, domain-invariant term, such as *image* or *picture*, or a domain-specific term, such as *clipart* or *painting*. The terms are provided in Table 5.

A.3. Further Details on the Training Data Construction

Dataset Construction We created our training datasets based on a base dataset D_0 (i.e., ImageNet-Captions, CC3M, or CC12M) which provides a large collection of (mostly) natural images along with corresponding language descriptions.

Domain	Terms
Generic	image, picture
Clipart	clipart, illustration
Infograph	infograph, informational chart
Painting	painting, art
Quickdraw	quickdraw, doodle
Real	photo, snapshot
Sketch	sketch, drawing

Table 5: Generic, domain-invariant and domain-specific terms. Generic, domain-invariant terms are shared across domains, while domain-specific terms can be either its domain name or a synonym.

To address issues related to class shifts, we then augmented the base dataset with samples from DomainNet-Real, which consists of natural images. Finally, we created different domain mixtures (Figure 1) by incorporating subsets of samples from various non-natural domains of DomainNet D_r with $r \in \{$ Clipart, Infograph, Painting, Quickdraw, Sketch $\}$ into the training data, as outlined in Section 3.

Subsampling To ensure fair performance comparisons between the different domain mixtures (Figure 1), we applied subsampling to maintain comparable final dataset sizes when adding additional domains to the training data. We designed our subsampling method to preserve the original data distribution as much as possible. Specifically, if domain D_i contained twice as many samples as domain D_j before subsampling, this ratio remained approximately constant afterward. Likewise, the class distribution within each domain was preserved as much as possible.

Note that the non-natural domains in DomainNet vary significantly in size, e.g., quickdraw has more than three times as many samples as clipart. Thus, we chose to only keep dataset sizes fixed within the same test domain. That is, for a given test domain, CG low-diversity and CG high-diversity datasets have the same size. However, dataset sizes may differ across test domains (i.e., CG low-diversity settings for different test domains are not necessarily of equal size). Since the Natural-only lower bound is independent of the choice of the test domain, it contains slightly fewer samples than the other mixtures.

A.4. Choice of Classes C₂

We carefully chose the subset C_2 in a way that the classes are diverse and not biased towards any spurious features (e.g., color). We considered the 147 classes, with a one-to-one match in ImageNet (see Appendix A.7), as the possible candidates for C_2 . We selected about 10% of these candidates, i.e., 15 classes. For the selection process, we randomly sampled from the set of candidates. To ensure that we adequately covered the different super-categories of DomainNet (e.g., furniture, mammal, tool, etc.), we kept only the first random sample for each category, rejecting further samples from the same category. We also manually rejected some samples if we considered them to be too similar to our existing selection. Our final selection of classes is

$$C_2 = \{ \text{aircraft carrier, axe, banana, barn, bed, candle, lion, mountain,} \\ \text{necklace, penguin, pizza, saxophone, television, tractor, traffic light} \}.$$
(2)

and C_1 are all other 330 classes of DomainNet.

A.5. DomainNet Evaluation Prompts

We evaluated the zero-shot performance of our CLIP models using the OpenAI templates from Radford et al. (2021). Since painting and sketch templates are already contained, we added the templates for the missing domain names:

- "a clipart of the {class}.",
- "a clipart of a {class}.",
- "an infograph of the {class}.",

- "an infograph of a {class}.",
- "a quickdraw of the {class}.",
- "a quickdraw of a {class}.".

Following Radford et al. (2021), we created zero-shot weights for all 345 DomainNet Classes from these templates by taking the class-wise average over the text embeddings of all templates (marginalization to obtain the "true" object embedding) and normalizing afterwards. Formally, let $c \in \{c_1, \ldots, c_n\}$ be a class, T be the set of templates, t_c a template with the name of class c inserted, and g be the text encoder of our CLIP model. Assuming that g produces L_2 -normalized embeddings, we computed the zero-shot weights of c as:

$$\mathbf{w}_{c} = \frac{\frac{1}{|T|} \sum_{t \in T} g(t_{c})}{\left\| \frac{1}{|T|} \sum_{t \in T} g(t_{c}) \right\|_{2}}.$$
(3)

A.6. CLIP Training Details

Following Fang et al. (2022), we trained CLIP models with an embedding size of 1024 with ResNet-50 (He et al., 2016) and a transformer text encoder (Vaswani et al., 2017) (12 layers with a width of 512, 8 attention heads, and context length of 77). We trained the models for 32 epochs with a batch size of 1024 with AdamW (learning rate of 0.001, $\beta_1 = 0.9$, $\beta_2 = 0.999$, $\epsilon = 1e$ -8, weight decay of 0.2) and cosine annealing learning rate scheduling with 500 warmup steps. We used the default data augmentations of OpenCLIP. We used the code from OpenCLIP (Cherti et al., 2023) (https://github.com/mlfoundations/open_clip, License: custom) for our training implementation.

A.7. Supervised Classifier Details

Training Details Similar to Fang et al. (2022), we trained the supervised ResNet-50 classifiers (He et al., 2016) for 90 epochs with a batch size of 256 using SGD with Nesterov momentum, weight decay of 1e-4, momentum of 0.9, initial learning rate of 0.01 (they used 0.1) with step-wise decay by 0.1 at epochs 30, 50, and 70. We used the same image augmentations as for our CLIP models.

Joining the Class Distributions of ImageNet and DomainNet Both ImageNet-Captions and DomainNet provide class labels for training supervised classifiers. However, their class distributions differ significantly in diversity and granularity. ImageNet has nearly three times as many classes as DomainNet and is more fine-grained. For example, ImageNet distinguishes over 100 different dog breeds, whereas DomainNet has only a single dog class.

To address this, we created a mapping from ImageNet classes to DomainNet classes. Each ImageNet class was either mapped to a single DomainNet class or left unmatched, and multiple ImageNet classes could be mapped to the same DomainNet class. We constructed this mapping manually based on class names, the WordNet hierarchy (Miller, 1995), and the NAVIGU image explorer (https://navigu.net/#imagenet, Barthel et al. (2023)), ensuring that only semantically valid mappings were retained.

Our final mapping assigned 450 ImageNet classes to DomainNet, including 147 one-to-one mappings. Using this mapping, we merged the class distributions of ImageNet and DomainNet. Specifically, we relabeled the 450 mapped ImageNet classes with their corresponding DomainNet labels. The remaining 550 unmatched ImageNet classes were combined with the 345 DomainNet classes, resulting in a total of 895 classes. We then trained our supervised classifiers on these 895 classes.

B. Additional Results For Section 5

In Figure 2, we compared the effective robustness trends of our different training setup across different domains. Table 6 shows the final test performances (averaged over three runs) of our CLIP models with ImageNet-Captions as the base dataset and ResNet-50 as the vision encoder.

Figure 3 shows which domains are the most helpful to include for generalizing to sketch images, and reveals that clipart and painting contribute strongly, while infograph and quickdraw have little benefit or even slightly decrease performance. We also conducted the same experiment with clipart as the test domain. Figure 8 shows that sketches are also the most helpful domain to include for generalizing to clipart, suggesting that both domains might leverage similar visual features.

Table 6: **CLIP robustness results for the considered experimental conditions (Figure 1)**. We repeated CLIP trainings three times and evaluated the models on the unseen classes of the test domain. CLIP generalizes better with higher domain diversity. Intriguingly, CLIP achieves superior performance when not seeing the domain at all vs. seeing a subset of it. However, while diversity substantially improves CLIP's generalization performance, there remains a performance gap to a model that has seen similar samples to the classes C_2 . Figure 2 shows the respective effective robustness plots.

Data composition (Figure 1)	Clipart	Infograph	Painting	Quickdraw	Sketch
Natural-only	20.3 ± 0.7	11.8 ± 0.2	34.1 ± 1.4	0.8 ± 0.1	19.5 ± 0.7
Leave-out-domain	27.4 ± 1.2	13.6 ± 0.6	33.8 ± 0.5	4.8 ± 1.1	30.1 ± 1.4
CG low-diversity	17.1 ± 1.2	10.8 ± 1.0	31.4 ± 0.1	2.0 ± 0.9	19.2 ± 2.0
w/ classes C_2 (upper bound)	37.2 ± 0.8	21.5 ± 1.8	45.5 ± 0.8	56.0 ± 0.6	50.3 ± 1.2
CG high-diversity	27.6 ± 1.5	12.7 ± 2.0	34.6 ± 1.2	1.7 ± 0.7	28.1 ± 0.8
w/ classes C_2 (upper bound)	36.6 ± 1.0	18.8 ± 0.3	41.8 ± 1.4	51.5 ± 1.9	44.3 ± 0.8

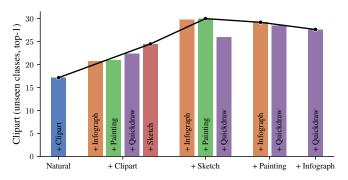


Figure 8: **Domain-wise robustness gains for clipart.** Figure 3 shows that clipart is the most helpful domain to include for generalizing to sketches. Similarly, sketches are also the most helpful for generalizing to clipart.

The inclusion order of the remaining domains remained the same as in the sketch experiment with the added difference that after including painting, both infograph and quickdraw slightly decreased generalization performance.

B.1. Validity of the Results across Architecture, Dataset, and Loss Choices

We conducted the experiments from the main text (Figure 2 and Table 6) using ImageNet-Captions as the base dataset and a ResNet-50 vision encoder. To ensure the consistency of our findings across different base datasets, vision encoder architectures, and contrastive loss functions, we performed additional experiments by systematically varying each of these components. Due to computational resource constraints, we repeated these experiments only for the clipart and sketch domains, where increasing domain diversity yielded the most significant robustness gains.

Architecture For the architecture experiments, we trained two CLIP configurations with different image encoder architectures. The first configuration used a Swin-T (Liu et al., 2021), the same text encoder as in our ResNet-50 experiments, and an embedding dimension of 512. The second configuration used a ViT-S-32 (Touvron et al., 2021), a slightly smaller text encoder with a width of 384, only six attention heads, and also a smaller embedding dimension of 384. In addition, for ViT-S-32, we used slightly adjusted AdamW hyperparameters, i.e., $\beta_2 = 0.98$ and $\epsilon = 10^{-6}$. All other hyperparameters were consistent with the ResNet-50-based experiments (see Appendix A.6).

Table 7 and Figure 9 confirm that for transformer-based vision encoders, robustness also improves with increasing domain diversity, as expected. Similarly, compositional generalization performs worse than domain generalization.

Base Dataset For the base dataset experiments, we trained our ResNet-50 CLIP configuration using CC3M and CC12M as the base datasets. Following Radford et al. (2021), we used a maximum learning rate of 5e-4. We further adjusted the number of warmup steps to 2000 and the batch size to 2048. All other hyperparameters were consistent with the ResNet-50-based experiments (Appendix A.6).

Vision encoder	Training data setup	Clipart	Sketch
	Natural-only	19.4	19.6
ResNet-50	Leave-out-domain	27.1	31.8
Resinet-50	CG low-diversity	18.7	16.4
	CG high-diversity	28.6	28.6
	Natural-only	12.0	5.9
	Leave-out-domain	15.1	8.2
ViT-S-32	CG low-diversity	12.7	5.8
	CG high-diversity	13.8	8.3
	Natural-only	17.1	11.3
Swin-T	Leave-out-domain	20.3	15.2
	CG low-diversity	17.4	10.4
	CG high-diversity	22.3	14.0

Table 7: Results when varying CLIP's vision encoder. We find similar trends across these vision encoder choices.

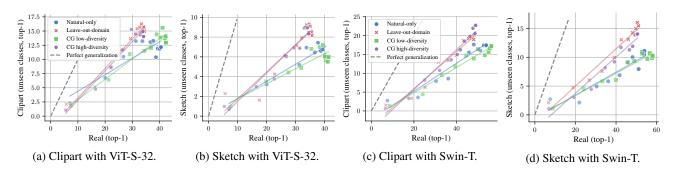


Figure 9: Effective robustness plots for different vision encoders. Refer to Figure 2 for the effective robustness plots for the ResNet-50 vision encoder.

Table 8 and Figure 10 show that both CC3M and CC12M exhibit the same robustness trends as our ImageNet-Captions models. However, the robustness gains are smaller compared to ImageNet-Captions. This is most likely due to the reduced relative weighting of the DomainNet images with larger base dataset sizes, as well as the higher inherent diversity of CC3M and CC12M. For example, both CC3M and CC12M include some non-natural images, which may diminish the effect of further increasing domain diversity. Note that compositional generalization seems to be slightly better than domain generalization for the larger datasets, which we attribute to domain contamination (see Appendix B.2 why this may benefit compositional generalization). We leave further investigation into the effect of scale and diversity of the base dataset for future work.

Contrastive Loss For the loss experiments, we trained our ResNet-50 CLIP configuration but replaced the standard CLIP loss with the SigLIP loss (Zhai et al., 2023).

Table 9 and Figure 11 show that our SigLIP models are consistent with our observations from the experiments in the main text.

B.2. Challenges of Compositional Generalization

In Section 5, we found that compositional generalization settings can suffer from an exposure to a subset of classes during training that are later queried in evaluation. This can make compositional generalization fail but can be alleviated by using domain samples from classes that do not overlap with the class distribution which is queried during evaluation. Table 2 shows that replacing *all* DomainNet sketches with sketches that do not overlap with DomainNet's classes (see Appendix A.7), using ImageNet-Sketch, improves compositional generalization performance from 28.1% to 36.9%.

Table 8: Results when varying the base dataset D_0 . We observe similar trends as for CC3M and CC12M as for ImageNet-Captions. The only exception is that compositional generalization now tends to always work better than domain generalization for CC12M. We attribute this to a domain contamination of CC12M, i.e., CC12M contains a lot of sketch and clipart images.

	Base dataset D_0	Training data setup	Clipart	Sketch
		Natural-only	19.4	19.6
	ImageNet-Captions	Leave-out-domain	27.1	31.8
	imagemet-Captions	CG low-diversity	18.7	16.4
		CG high-diversity	28.6	28.6
		Natural-only	32.2	31.5
	CC3M	Leave-out-domain	31.6	35.1
	CCSIM	CG low-diversity	28.4	30.5
		CG high-diversity	35.5	33.6
		Natural-only	39.6	48.3
	CC12M	Leave-out-domain	46.1	51.2
	CC12IVI	CG low-diversity	38.5	41.7
		CG high-diversity	48.7	51.7
		50 - Natura	l-only	
	- io io iii iii iii iii iii iii iii iii	G lov	v-diversity h-diversity	
×,			generalization	
	-)15 - /		//	
	- 5 10	¥ 20		

(a) Clipart with CC3M. (b) Sketch with CC3M. (c) Clipart with CC12M. (d) Sketch with CC12M.

Sketc

Real (top-1)

40

Real (top-1)

60

Figure 10: Effective robustness plots for the different base datasets. Refer to Figure 2 for the effective robustness plots for the ImageNet-Captions dataset.

In practice, however, enforcing little to no class overlap may not always be feasible; particularly in zero-shot settings where CLIP is applied to data and/or tasks that are unknown at training time. Therefore, we investigated the severity of this in greater detail. To do this, we partitioned the set of classes $C = C_1 \cup C_2 \cup C_3$ in our test domain D_i into three disjoint subsets (Figure 12a):

• C_1 : Classes that are seen during training and are queried during evaluation.

Real (top-1)

top-1) 35 30 CG low-diver

classes,

CG high-diver

20

. 40

Real (top-1)

- C_2 : Classes that are *not* seen during training and are queried during evaluation. Note that only classes from C_2 are contained in the test set $D_i^{C_2}$.
- C_3 : Classes that are seen during training and are *not* queried during evaluation.

This partitioning allowed us to systematically assess the impact of class overlap on compositional generalization by constructing training sets with varying mixtures of classes from C_1 and C_3 .

For this experiment, we selected the sketch domain as our test domain.⁴ The subsets C_1 and C_2 were defined as described in Section 3, meaning that $C_1 \cup C_2$ represents the class distribution queried during evaluation (i.e., all DomainNet classes). For C_3 , we used classes from ImageNet-Sketch (Wang et al., 2019) that do not overlap with the classes from DomainNet (see Appendix A.7 for more details). Note that throughout all these experiments, the class distribution in the other domains $D_{j\neq i}$ remained unchanged-that is, classes from C_1 and C_2 were included in training, while no classes from C_3 were introduced.

⁴We chose the sketch domain due to the availability of a large class distribution from ImageNet-Sketch.

Loss function	Training data setup	Clipart	Sketch
	Natural-only	19.4	19.6
CLIP	Leave-out-domain	27.1	31.8
CLIP	CG low-diversity	18.7	16.4
	CG high-diversity	28.6	28.6
	Natural-only	20.4	19.7
SigLIP	Leave-out-domain	28.1	26.1
	CG low-diversity	19.2	16.4
	CG high-diversity	25.7	27.5

Table 9: Results when using a different loss function (SigLIP (Zhai et al., 2023)). The choice of loss function does not change the trends observed for CLIP's original contrastive loss.

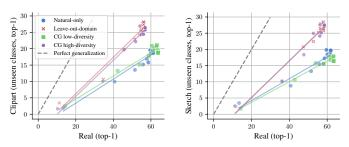


Figure 11: Effective robustness plots for SigLIP. Refer to Figure 2 for effective robustness plots when using CLIP's original contrastive loss.

As shown in Table 2 and Figure 12b (rightmost bar), training exclusively on samples from C_3 significantly improves compositional generalization performance compared to not seeing any test domain samples from D_i (zero line) or only seeing samples from classes C_1 of D_i (leftmost bar). To further investigate this, we trained CLIP models using samples from $C_1 \cup C_3$ of the test domain D_i and gradually reduced the number of classes from C_1 , while keeping all other factors fixed. Figure 12b shows that reducing class overlap (moving from left to right)–i.e., decreasing the number of C_1 classes seen during training–consistently improves compositional generalization performance. This reaffirms the detrimental effect of class overlap, as demonstrated in Table 2, but also highlights that increasing class diversity can help mitigate its impact on compositional generalization performance.

Supervised classifiers We also investigated to what extent supervised classifiers are vulnerable to this bias. Table 10 confirms that supervised classifiers are also susceptible to it.

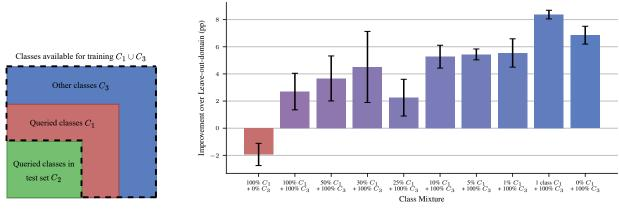
B.3. Closing The Generalization Gap

Table 6 clearly shows that there is a significant performance gap between the CG high-diversity with and without including domain-specific samples of our test classes C_2 , even for domains like clipart and sketch where generalization seems to work reasonably well. We conducted an interpolation experiment between the two settings with and without such samples to better understand how many of these samples are actually required to close this "generalization gap". To further investigate how the generalization capability of a model impacts the required number of samples, we also performed the same experiment for the CG low-diversity setting.

For a given test domain D_i , we considered the number of samples of our test set $D_i^{C_2}$ to be 100% and then trained additional CLIP models in which we successively added 5%, 10%, 15%, 20%, 40%, 60%, and 80% of these samples to the training data. Note that we ensured that the overall dataset size remained unchanged.

Figure 13 shows that performance on the classes seems to follow a roughly linear relationship with the number of samples allowed for all domains, except for the quickdraw domain. For quickdraw, the relationship seems to be log-linear instead, which may be due to the fact that CLIP does not generalize at all for quickdraw. This observation also relates to the findings

When and How Does CLIP Enable Domain and Compositional Generalization?



(a) Classes from the test domain.



Figure 12: Severity of class overlap on compositional generalization. a: We partitioned the classes C in the test domain D_i into three disjoint subsets: $C = C_1 \cup C_2 \cup C_3$. During evaluation, both C_1 and C_2 are included in the query set, allowing the model to predict any class from these subsets. However, the actual test set, $D_i^{C_2}$, only contains samples from C_2 . In contrast, the classes in C_3 are excluded from both the query and test sets. This partitioning allows us to investigate the severity of class overlap for compositional generalization performance. In particular, we found that including classes of C_1 led to a significant drop in compositional generalization–even performing worse than domain generalization (Figure 2). On the other hand, replacing the class samples from C_1 with the ones of C_3 (which are not part of the query set) resulted in a significant improvement in compositional generalization (Table 2). b: To investigate the severity, we varied the mixture of classes from C_1 and C_3 . We find that reducing classes from C_1 (moving from left to right), while keeping all other factors fixed, steadily improves compositional generalization performance (with the exceptions for the class mixtures 25% C_1 + 100% C_3 and 1 class C_1 + 100% C_3).

Table 10: **Supervised classifiers are also susceptible to the seen class bias.** Supervised classifiers' compositional generalization also deteriorates due to a partial test domain overlap and replacing them with samples from non-overlapping classes significantly improves compositional generalization.

Training data setup (Figure 1)	Sketch
Leave-out-domain	27.4
CG high-diversity	22.2
w/ sketches of non-queried classes only	30.1 (+7.9)

of Udandarao et al. (2024), who predict that a linear increase in samples leads only to a log-linear increase in zero-shot performance. Across all domains and settings, we observed that to achieve the maximally possible performance, 100% of the samples from $D_i^{C_2}$ are required.

B.4. Role of Language Supervision

Previous studies comparing the robustness of CLIP models and supervised classifiers either examined models trained on different datasets or focused on low-diversity datasets consisting mostly of natural images, such as ImageNet-Captions (Fang et al., 2022). Since both ImageNet-Captions and DomainNet provide class labels, we investigated how our domain mixtures affect the robustness of supervised classifiers and compared the results to CLIP models.

Table 11 and Figure 14 show the results of our experiments on supervised classifiers. We found that CLIP models consistently exhibit slightly higher robustness than their supervised counterparts, which may be due to the richness of captions (Xue et al., 2024; Wen et al., 2024). Interestingly, CLIP's advantages are more pronounced in compositional generalization settings (CG low/high-diversity). However, in the domain generalization setting (Leave-out-domain), supervised classifiers can sometimes achieve generalization comparable to CLIP.

When and How Does CLIP Enable Domain and Compositional Generalization?

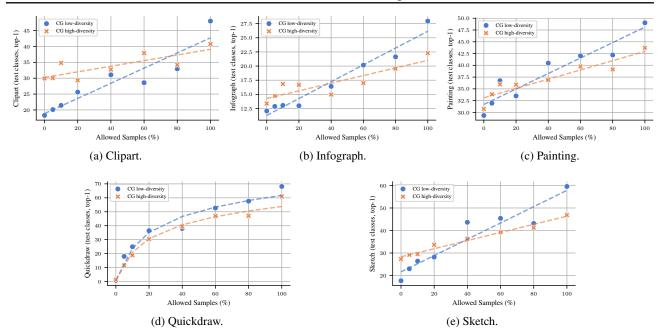


Figure 13: Interpolation between CG settings with and without domain-specific samples of the test classes C_2 . For each interpolation, we fitted both a linear and a log-linear regression model and visualized the fit with a lower mean squared error (MSE). Performance on the test classes appears to follow a roughly linear relationship with the number of test samples included, except for quickdraw, which shows a strong log-linear relationship.

Table 11: **Performance comparison across supervised experiments.** The robustness of supervised models also increases with domain diversity. However, supervised classifiers generalize slightly worse than CLIP models (Figures 4 and 14).

	Clipart	Infograph	Painting	Quickdraw	Sketch
Natural-only	17.6 ± 1.6	10.9 ± 0.8	32.6 ± 1.6	0.7 ± 0.1	15.0 ± 1.1
Leave-out-domain	30.8 ± 2.1	14.5 ± 1.2	35.7 ± 1.2	10.1 ± 0.5	27.4 ± 2.1
CG low-diversity CG high-diversity		$9.7 \pm 0.5 \\ 12.2 \pm 0.7$	25.1 ± 0.9 28.6 ± 0.4	$\begin{array}{c} 0.0\pm0.0\\ 0.7\pm0.4 \end{array}$	$\begin{array}{c} 12.0 \pm 1.1 \\ 22.2 \pm 0.7 \end{array}$

C. Additional Technical Details and Results for Section 6

C.1. Technical Details on Sparse Autoencoders and Additional Results

Following (Bricken et al., 2023; Huben et al., 2024), we used a Sparse Autoencoder (SAE) to extract interpretable features from CLIP's visual embeddings $\mathbf{a} \in \mathbb{R}^p$. The SAE is defined as follows:

$$SAE(\mathbf{a}) := (g \circ \phi \circ f)(\mathbf{a}), \tag{4}$$

where ϕ is a ReLU non-linearity, and f and g are linear encoder with weights $\mathbf{W}_f \in \mathbb{R}^{p \times h}$ or decoder with weights $\mathbf{W}_g \in \mathbb{R}^{h \times p}$, respectively. We trained the SAE with an L_2 reconstruction loss and L_1 sparsity regularization:

$$\mathcal{L}(\mathbf{a}) = \|\mathbf{a} - (g \circ \phi \circ f)(\mathbf{a})\|_2^2 + \lambda \|(\phi \circ f)(\mathbf{a})\|_1,$$
(5)

where λ governs the sparsity regularization strength.

We trained SAE's on the activations of our CC12M CLIP models⁵ (see Appendix B.1). We used CC12M and the complete DomainNet training set to train the SAE's to identify interpretable features. The hidden dimension h was set to 4096, i.e., 4x

⁵We also tried the CLIP models that were trained with ImageNet-Captions as base dataset but found that the SAE extracted poorly interpretable features.

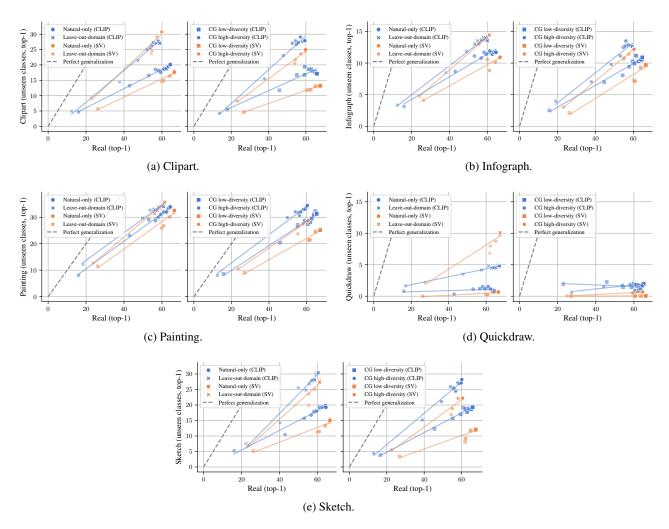


Figure 14: Effective robustness plots for CLIP vs. supervised classifiers. While the general trends are very similar between CLIP models and supervised classifiers, CLIP models typically generalizes better than the supervised classifiers.

When and How Does CLIP Enable Domain and Compositional Generalization?

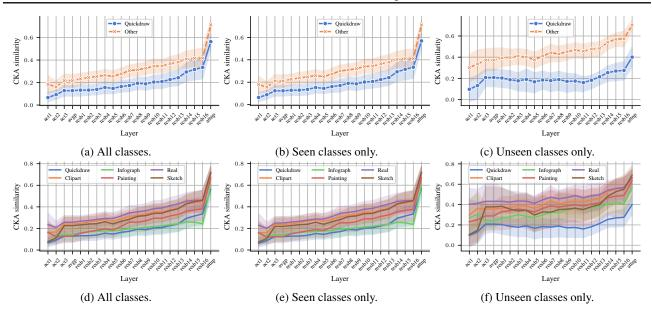


Figure 15: Linear center kernel alignment (CKA) similarity. Quickdraw has the lowest representational similarity across domains. This particularly emphasized for the unseen classes C_2 (c, f).

the embedding dimension of the CLIP model's output dimensionality. We trained the SAE for 200 epochs using a batch size of 4096. The regularization strength hyperparameter λ was set to 1e-4. To alleviate the dying neuron problem, dead neurons were resampled every 500,000 training steps. Our implementation is based on the code published by Rao et al. (2024) (https://github.com/neuroexplicit-saar/discover-then-name, License: MIT).

C.2. Technical Details on Center Kernel Alignment and Additional Results

Let $\mathbf{X}^{d_1} \in \mathbb{R}^{C \times p}$ and $\mathbf{Y}^{d_2} \in \mathbb{R}^{C \times p}$ contain the *C* mean visual embeddings of each class for the domains d_1 or d_2 , respectively. Then, we compute the Gram matrices/kernels $\mathbf{K} = \mathbf{X}^{d_1}(\mathbf{X}^{d_1})^T$ and $\mathbf{L} = \mathbf{Y}^{d_2}(\mathbf{Y}^{d_2})^T$ that contain the pairwise similarities of each pair of mean class embeddings. Note that we used a linear kernel here, as commonly done in the representational similarity literature. Alternatively, we also tried a non-linear kernel (i.e., RBF kernel) with similar results (see Figure 16). Center kernel alignment is defined by Kornblith et al. (2019) as follows:

$$CKA(K, L) = \frac{HSIC(K, L)}{\sqrt{HSIC(K, K)HSIC(L, L)}},$$
(6)

where we used the used the unbiased Hilbert-Schmidt Independence Criterion (HSIC) estimator (Song et al., 2012) following Nguyen et al. (2021), defined as follows:

$$\operatorname{HSIC}(\mathbf{K}, \mathbf{L}) = \frac{1}{C(C-3)} \left(tr(\tilde{\mathbf{K}}\tilde{\mathbf{L}}) + \frac{\mathbf{1}^T \tilde{\mathbf{K}} \mathbf{1} \mathbf{1}^T \tilde{\mathbf{L}} \mathbf{1}}{(C-1)(C-2)} - \frac{2}{C-2} \mathbf{1}^T \tilde{\mathbf{K}} \tilde{\mathbf{L}} \mathbf{1} \right), \tag{7}$$

where we set the diagonal elements of **K** and **L** to zero in $\tilde{\mathbf{K}}$ or $\tilde{\mathbf{L}}$, respectively.

We computed center kernel alignment between all pairs of domains for each class. Thereby, we can assess the representational similarity for each class across the domains. For visualization, we averaged over all classes to obtain a representational similarity estimate for each domain. In the main text, we further averaged together the non-quickdraw domains (all domains are shown in Figures 15 and 16).

Additional results Figures 15 and 16 show results for all classes C, the classes seen during training C_1 , and the unseen classes C_2 . Interestingly, we find that the representational gap widens for the unseen classes C_2 .

When and How Does CLIP Enable Domain and Compositional Generalization?

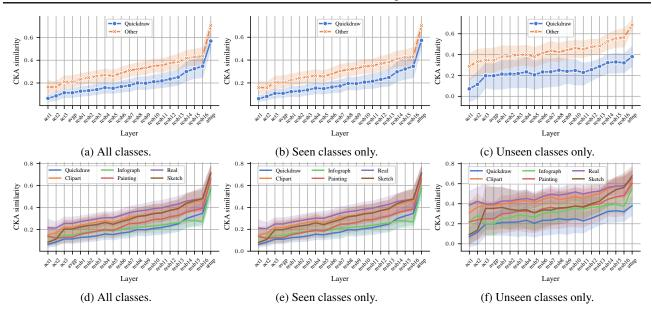


Figure 16: **Non-linear center kernel alignment (CKA) similarity.** The results follow the same pattern as the linear CKA (Figures 6a and 15): Quickdraw is the most representational dissimilar domain.

C.3. Technical Details on the Circuit Similarity Analysis and Additional Results

Attributing the causal effects of model components is a key goal of (mechanistic) interpretability research (Meng et al., 2022; Marks et al., 2024; Mueller et al., 2024). We drew inspiration from them to analyze the level of sharing of the most important CLIP's model components, i.e., the axis-aligned neurons in its vision encoder, across domains. To do this, we first must attribute their importance via the indirect effect (Pearl, 2001).

Let $m_{:l}(I_{\text{clean}}^d) = \mathbf{a}_{\text{clean}}^{l,n} \in \mathbf{p}$ be a *p*-dimensional neuron *n* in the *l*-th layer of model *m* for input image I_{clean} . Further, we define $\mathbf{a}_{\text{patch}}^{l,n} \in \mathbf{p}$ as a corrupted baseline. The computation of the indirect effect is defined as follows:

$$IE = m_{L,c} (I_{\text{clean}}^d | \text{do}(\mathbf{a}^l = \mathbf{a}_{\text{patch}}^{l,n})) - m_{L,c} (\mathbf{a}_{\text{clean}}^{l,n}),$$
(8)

where $m_{L,c}$ is the output logit for class c of the last layer L (note that we can obtain this logit through the dynamic zero-shot weights that can be generated by CLIP's text encoder, see Appendix A.5) and do($\mathbf{a}^l = \mathbf{a}_{patch}^{l,n}$) denotes the do-operator (Pearl, 2009) that intervenes on the computation of the CLIP model by setting the activations \mathbf{a}^l to $\mathbf{a}_{patch}^{l,n}$.

Since there are lot of neurons in CLIP's vision encoder, we sped up the computation through a linear approximation using integrated gradients (Sundararajan et al., 2017), following Marks et al. (2024):

$$\hat{\mathbf{E}}_{ig} = \left(\sum_{\alpha} \nabla_{\mathbf{a}^{l,n}} m_{l:} (\alpha \mathbf{a}_{clean}^{l,n} + (1-\alpha) \mathbf{a}_{patch}^{l,n})\right) (\mathbf{a}_{patch}^{l,n} - \mathbf{a}_{clean}^{l,n}),$$
(9)

where $\alpha \in \{0, \frac{1}{N}, \dots, \frac{N-1}{N}\}$) and we set $\mathbf{a}_{\text{patch}}^{l,n}$ to 0. We adapted the codebase from Marks et al. (2024) (https://github.com/saprmarks/feature-circuits, License: MIT) for our implementation.

Discovery of circuits We use above computation for the indirect effect to find the k most important neurons and k' most important preceding neurons of each of those neurons for *each* class of *each* domain. This approach is outlined below in more detail:

1. Identify the k most important neurons: We directly apply Equation 9. We used N = 10 steps for the linear approximation and only retained the 10% most important neurons per layer. Note that these neurons represent the nodes of the graph representing the circuit.

When and How Does CLIP Enable Domain and Compositional Generalization?

	Clipart	Infograph	Painting	Quickdraw	Real	Sketch
All classes	0.281	0.246	0.266	0.218	0.273	0.273
Seen classes only	0.281	0.246	0.265	0.218	0.273	0.273
Unseen classes only	0.278	0.258	0.274	0.211	0.272	0.275

Table 12: Weisfeiler-Lehman similarities. Higher similarities mean higher circuit (graph) similarity. The quickdraw domain exhibits the least degree of similarity, supporting our hypothesis that sharing of the circuitry is critical for generalization.

2. Identify the k' most important preceding neurons of each neuron: We adapted Equation 9 to measure the effect of preceding neurons n of layer l < l' on the activations of neuron n' in layer l'. Specifically, we replaced m_{L,c} by m_{l',n'} and measured the L₂ change caused by the clean activations a^{l,n}_{clean} and intervened activations αa^{l,n}_{clean} + (1 - α)a^{l,n}_{patch}. We also set N to 10. Note that this will yield us edges for the graph representing the circuit. After computing the indirect effects of all preceding neurons, we only retained the k' = 3 most important edges.

Measuring circuit similarity We compared the circuit similarity of pairs of graphs resorting to graph similarity measures. For example, we computed the Jaccard index for the nodes $N_{C_{\text{domain } d_1, \text{ class c}}}$, $N_{C_{\text{domain } d_2, \text{ class c}}}$, as follows:

$$\frac{|N_{C_{\text{domain } d_1, \text{class } c}} \cap N_{C_{\text{domain } d_2, \text{class } c}}|}{|N_{C_{\text{domain } d_1, \text{class } c}} \cup N_{C_{\text{domain } d_2, \text{class } c}}|} \quad . \tag{10}$$

However, the simple node overlap cannot capture more complex structural and hierarchical similarities between circuits. Thus, we used the normalized Weisfeiler-Lehman subtree graph kernel (Shervashidze et al., 2011). The Weisfeiler-Lehman graph kernel is popular graph kernel choice since (1) it can handle labeled, directed graphs of different sizes, (2) it is expressive, and (3) scales well to large graphs. The main idea of the Weisfeiler-Lehman kernel is the following procedure, given two labeled graphs, G_1 and G_2 :

- 1. Multiset labeling and sorting: For each node $n \in G_1$, create a multiset (unordered set with duplicates allowed) consisting of the node's n current label and the sorted labels of its neighbors. Repeat this step for each node $n' \in G_2$.
- 2. Label compression: Assign a unique new label to each of these multisets using a hash function.
- 3. Counting occurences: Count the occurrences of each compressed label to obtain the feature vectors $\phi_h(G_1)$, $\phi_h(G_2)$.
- 4. Relabeling: Replace the current node labels with the newly compressed labels.

We can repeat this procedure for h iterations and compute the similarity of graphs via:

$$K(G_1, G_2) = \langle \phi(G_1), \ \phi(G_2) \rangle = \sum_h \phi_h(G_1) \cdot \phi_h(G_2) \quad .$$
(11)

Finally, we normalize the kernel to obtain a similarity score between 0 and 1:

$$\tilde{K}(G_1, G_2) = \frac{K(G_1, G_2)}{\sqrt{K(G_1, G_1) \cdot K(G_2, G_2)}} \quad .$$
(12)

For our analysis, we used h = 3 iterations. Our implementation is based on the publicly available code from https: //github.com/emanuele/jstsp2015, License MIT.

Additional results Figure 17 and Table 12 shows results for all classes C, the classes seen during training C_1 , and the unseen classes C_2 . Interestingly, we find that, similar as for the representational similarities in Figures 15 and 16, nodes are less shared and circuits are slightly less similar for the unseen classes.

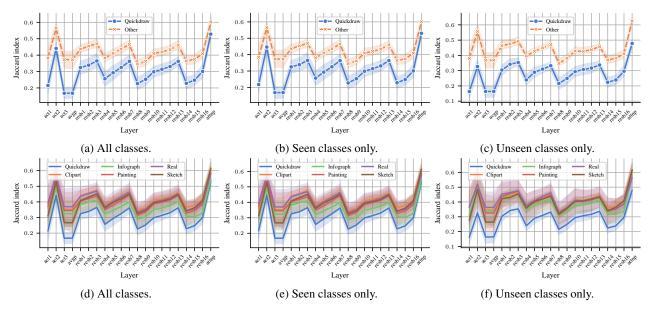


Figure 17: Amount of shared neurons. The quickdraw domains shares the least neurons. This is especially apparent for the unseen classes C_2 (c, f).