# OptimAI: Optimization from Natural Language Using LLM-Powered AI Agents

Raghav Thind Department of Computer Science University of Maryland at College Park rthind@terpmail.umd.edu

Ling Liang Department of Mathematics University of Maryland at College Park liang.ling@u.nus.edu Youran Sun Department of Mathematics University of Maryland at College Park syouran0508@gmail.com

Haizhao Yang\* Department of Mathematics Department of Computer Science University of Maryland at College Park hzyang@umd.edu

# Abstract

Optimization plays a vital role in scientific research and practical applications, but formulating a concrete optimization problem described in natural language into a mathematical form and selecting a suitable solver to solve the problem requires substantial domain expertise. We introduce **OptimAI**, a framework for solving Optimization problems described in natural language by leveraging LLM-powered AI agents, achieving superior performance over current state-of-the-art methods. Our framework is built upon four key roles: (1) a *formulator* that translates natural language problem descriptions into precise mathematical formulations; (2) a *planner* that constructs a high-level solution strategy prior to execution; and (3) a *coder* and a *code critic* capable of interacting with the environment and reflecting on outcomes to refine future actions. Ablation studies confirm that all roles are essential; removing the planner or code critic results in  $5.8 \times$  and  $3.1 \times$ drops in productivity, respectively. Furthermore, we introduce UCB-based debug scheduling to dynamically switch between alternative plans, yielding an additional  $3.3 \times$  productivity gain. Our design emphasizes multi-agent collaboration, allowing us to conveniently explore the synergistic effect of combining diverse models within a unified system. Our approach attains 88.1% accuracy on the NLP4LP dataset and 71.2% on the Optibench (nonlinear w/o table) subset, reducing error rates by 58% and 50% respectively over prior best results.

# 1 Introduction

Optimization plays a foundational role across a broad spectrum of scientific and engineering disciplines, serving as a core framework for decision-making, resource allocation, system design and beyond [1]. In recent years, its importance has grown even more pronounced with the rise of data-driven methodologies. Modern machine learning, in particular, is fundamentally built on solving large-scale optimization problems. Training a model typically involves minimizing a loss function, often over high-dimensional, nonconvex landscapes, and

<sup>\*</sup>Corresponding author.

tasks such as hyperparameter tuning, model selection, and policy learning in reinforcement learning are likewise formalized as optimization problems [2, 3].

Despite the centrality of optimization, a persistent challenge remains: real-world problems are not presented in mathematical terms. Translating and solving a practical objective (e.g., minimizing delivery time, balancing risk and return, or scheduling limited resources) into a well-posed mathematical formulation requires substantial domain expertise and familiarity with optimization modeling and related solvers. Moreover, an optimization problem can often be formulated in multiple ways and be solved by different solvers. However, the choice of formulation and solver can significantly influence both the efficiency and tractability of the solution process. This brings a significant barrier for non-experts and limits the accessibility of optimization technologies in many applied settings. Efforts to automate the modeling and finding optimal solutions of optimization problems from natural language or structured data have the potential to dramatically broaden the impact of optimization. By enabling users to describe problems in intuitive terms while leveraging algorithms that can infer and construct corresponding mathematical formulations, such automated systems can lower the entry barrier and democratize access to powerful optimization tools. This direction is particularly timely given recent advances in natural language processing and symbolic reasoning, which offer promising tools for bridging the gap between informal problem descriptions and formal optimization models.

Large Language Models (LLMs) have emerged as powerful tools for interacting with complex tasks through natural language, offering a user-friendly interface and significant computational capabilities. Their accessibility and capacity to generate structured solutions position them as promising agents for assisting in the formulation and solution of optimization problems. This work aims to reduce the barrier of translating real-world problems into formal mathematical models, support users in solving these problems, and investigate the extent to which LLMs can reason about optimization. Recent studies have demonstrated that LLMs exhibit a nontrivial degree of mathematical [4, 5], coding [6], and logical [7] reasoning abilities. Our study contributes to this growing body of research by evaluating the reasoning capabilities of LLMs in the context of optimization tasks. Table 1 summarizes existing works, including the datasets they propose, the size of each dataset, and the types of optimization problems they support. For a detailed discussion of related work, we refer the reader to Section 2.

Work	Dataset Proposed	Size	Problem Type(s)
NL4Opt Competition [8]	NL4Opt	289	LP
Chain-of-Experts (CoE) [9]	ComplexOR	37	LP, MILP
OptiMUS [10, 11, 12]	NLP4LP	67	LP, MILP
OptiBench [13]	OptiBench	605	LP, NLP, MILP, MINLP
OR-LLM-Agent[14]	OR-LLM-Agent	83	LP, MILP

Table 1: Previous work on using LLMs for optimization.

In some cases, the proposed datasets are given a specific name, so the dataset name is listed in a separate column. Abbreviations in the Problem Type(s) column: LP - Linear Programming, NLP - Nonlinear Programming, MI - Mixed-Integer.

We introduce OptimAI, a framework for solving Optimization problems described in natural language by leveraging LLM-powered AI agents. OptimAI comprises four stages (see Figure 1), each handled by a specialized agent: the Formulator translates a natural-language problem into a mathematical formulation; the Planner proposes solution strategies; the Coder generates executable solver code; and the Code Critic performs reflective debugging. OptimAI offers several key advantages. First, it adopts a **plan-before-code** strategy, generating multiple solution plans before initiating actual code generation. Second, we introduce **UCB-based debug scheduling** to switch between alternative plans during debugging dynamically, enabling adaptive plan selection based on observed feedback. Third, it naturally supports **multi-agent collaboration**, allowing different roles to be handled by distinct LLMs best suited for each task. Together with well-designed prompts, these design choices contribute to OptimAI's superior performance over prior methods. Table 2 compares the functional capabilities of OptimAI and prior methods.

Functional Capabilities	OptiMUS	OptiBench	OptimAI
Natural language input	×	1	1
Planning before coding	×	×	1
Switching between plans	×	×	1
Code generation	✓	✓	1
Distinct LLM collaboration	×	×	1

Table 2: Comparison of Functional Capabilities between OptimAI and Prior Methods.

Comprehensive experiments show that our approach consistently outperforms state-of-the-art methods on standard benchmark datasets. Specifically, compared to the previous best approach, we reduce the error rate on NLP4LP by 58%, and on the four Optibench subsets (Linear w/o Table, Linear w/ Table, Nonlinear w/o Table, and Nonlinear w/ Table) by 17%, 20%, 50%, and 24%, respectively. Ablation studies confirm that all roles are essential; removing the planner or code critic results in  $5.8 \times$  and  $3.1 \times$  drops in productivity, respectively. Furthermore, UCB-based debug scheduling yields an additional  $3.3 \times$  productivity gain. Moreover, OptimAI is broadly applicable. Beyond standard mathematical programming, it also handles NP-hard combinatorial optimization problems, demonstrating strong generality.

# 2 Related Work

The application of LLMs to complex computational tasks has received growing attention in recent years. Our work lies at the intersection of three emerging research directions: leveraging LLMs for solving optimization problems, enhancing their reasoning capabilities, and enabling multi-agent collaboration for coordinated problem solving. In this section, we review recent advances in each of these areas, which collectively motivate our integration of these components into a unified framework for solving optimization tasks expressed in natural language.

# 2.1 LLM for Optimization

Recent work has explored the use of LLMs to model, interpret, and solve optimization problems directly from natural language descriptions, enabling new interfaces between human intent and mathematical problem solving. Approaches range from prompting LLMs with structured problem templates to integrating them with external solvers for tasks such as (mixed-integer) linear and nonlinear programming problems.

NL4Opt [8] introduced the Natural Language for Optimization competition, which comprised two sub-tasks: (1) recognition of optimization problem entities and (2) generation of mathematical formulations. Notably, GPT-3.5 outperformed the competition winner in both tasks. However, ChatGPT exhibited common errors such as incorrect constraint coefficients, redundant constraints, and omitted variables. These findings highlight both the potential and limitations of LLMs in optimization, suggesting promising directions for future research in applying LLMs to operations research and mathematical programming.

OptiMUS [10, 11, 12] is a series of studies that LLMs to solve Linear Programming (LP) and Mixed Integer Linear Programming (MILP) problems directly from natural language descriptions. As part of this effort, the authors introduced the NLP4LP dataset, which comprises a diverse collection of LP and MILP problems curated from academic textbooks and lecture materials. This dataset serves as a benchmark for evaluating the ability of LLMs to interpret and formulate optimization problems in formal mathematical terms.

OptiBench [13] is a comprehensive benchmark designed to evaluate the proficiency of LLMs in tackling optimization modeling problems, with a focus on linear and mixedinteger programming tasks. The benchmark encompasses a diverse set of problem instances, including real-world-inspired scenarios from domains such as logistics, scheduling, and resource allocation, alongside their corresponding mathematical formulations and solutions. In [13], the authors introduce ReSocratic, an innovative data synthesis method that generates high-quality synthetic optimization problems to augment training datasets. By leveraging ReSocratic, the authors demonstrate that training LLMs with synthetic data significantly enhances their ability to interpret natural language descriptions, formulate accurate mathematical models, and produce optimal solutions, thereby improving performance on complex optimization tasks. OptiBench thus serves as one of the state-of-the-art tools for researchers aiming to advance the integration of NLP and optimization.

In addition to the aforementioned work, [15] explores the application of LLMs to solve robust optimization (RO) and adaptive robust optimization (ARO) problems. The Chain-of-Experts framework [9] investigates the use of LLMs for solving a wide range of operations research (OR) problems. The paper also introduces the ComplexOR dataset and propose a multi-agent collaboration system called Chain-of-Experts, where different LLM contexts act as experts in a collaborative framework. However, it is crucial to note that their "experts" are variations of the same LLM model in different contexts, rather than a true multi-agent system. In contrast, OR-LLM-Agent [14] is an AI agent designed to offer an end-to-end solution for OR optimization problems. This work also presents a dataset containing natural language descriptions of 83 real-world OR problems, facilitating the development and evaluation of LLM-based solutions for practical optimization tasks.

# 2.2 Reasoning in LLM

Recent advancements in AI reasoning are shifting from System 1 (fast, intuitive thinking) to System 2 (slow, deliberate thinking), as comprehensively reviewed by [16]. A prevalent approach in this context involves leveraging reward models and Monte Carlo Tree Search (MCTS) to backtrack the solution process, using the problem and its answer to guide the exploration, which is then integrated into reinforcement learning (RL). The most closely related works to this paper are those that apply LLMs to solve mathematical problems [17, 4, 5] and coding problems [6, 18].

#### 2.3 Multi-Agent Collaboration

A substantial body of research has focused on multi-agent collaboration using LLMs. Comprehensive reviews of this area can be found in [19, 20]. In these studies, multiple LLMs are often integrated to tackle a diverse range of tasks, including reasoning [21], planning [22], coding [23], financial marketing [24, 25], education [26, 27], and scientific research [28, 29]. In many of these works, LLMs are assigned distinct roles to handle different facets of a problem. However, some approaches adopt a framework in which agents perform nearly identical tasks, with the final results being aggregated in the end [30]. This approach, while effective, should be viewed more as an ensemble method rather than true multi-agent collaboration.

Beyond static role assignment, several studies aim to evolve more dynamic roles and interactions among agents, emphasizing the potential for agents to adapt and specialize over time [31, 32, 33]. Notably, [33] proposed a scaling law for LLM-based multi-agent systems, suggesting that such systems may exhibit predictable behavior as they grow in size and complexity. Furthermore, more advanced works explore the use of data generated by multiagent systems for reinforcement learning, which holds promise for enhancing the capabilities of LLMs in cooperative tasks [34, 35, 36]. This direction represents an exciting avenue for future research and development in LLM-based multi-agent systems.

# 3 Methodology

In this section, we present a detailed description of our proposed approach. We begin by outlining the overall pipeline, and then highlight two key components: a multi-agent collaboration framework and a multi-armed bandit strategy tailored for the debugging phases

# 3.1 Pipeline

Our agent transforms a natural-language description of an optimization problem into both an executable solver and its corresponding solution. The end-to-end pipeline (illustrated in Figure 1) consists of four sequential stages (**S1–S4**):

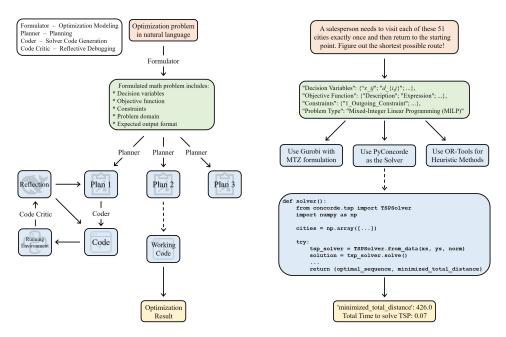


Figure 1: Overview of the pipeline.

- **S1** Optimization modeling. This stage translates the natural-language problem statement into a well-defined mathematical optimization problem. The formulation includes identifying the decision variables, specifying the objective function to be minimized or maximized, defining any constraints that must be satisfied, characterizing the problem domain (e.g., continuous, discrete, or mixed), and determining the expected format of the output solution.
- **S2** Planning. In this stage, the agent analyzes the mathematical formulation and proposes multiple candidate solution strategies. Each strategy specifies a suitable optimization solver, outlines the algorithmic approach to be implemented (e.g., (MI)LP and (MI)NLP), and provides additional contextual information relevant to solver selection and code implementation (such as solver capabilities, and variable and constraint types). In this work, the supported solvers includes PuLP, Pyomo, Gekko, OR-Tools, SCIP, MOSEK, IPOPT, and Gurobi, covering a broad spectrum of linear, nonlinear, and mixed-integer optimization techniques.
- **S3** Solver code generation. Given the optimization problem, its mathematical formulation, and a selected solution strategy, this stage generates the corresponding Python solver code. The generated code is required to include data validation and error handling to ensure robustness, solution validation to verify correctness, and informative comments to enhance readability and maintainability.
- **S4 Reflective debugging.** The generated code is executed in a runtime environment, where initial execution may often fail due to errors or unexpected behavior. At this stage, the LLM analyzes the code and the resulting error messages, engages in a process of self-reflection to diagnose the underlying issues, and formulates feedback for refining the current strategy. Guided by this reflection, the LLM then iteratively debugs and modifies the code to resolve the identified problems and improve overall reliability.

The full set of prompts used in our pipeline is presented in Appendix A.

#### 3.2 Multi-Agent Extension

Recent studies have demonstrated that incorporating a multi-agent setting within LLM frameworks can significantly enhance overall performance [31, 32, 33]. Building on this line

of research, we propose to integrate a multi-agent architecture into our system design to enable more effective coordination, specialization, and problem-solving capabilities.

There are two main approaches for assigning different roles to LLMs: (1) Prompt engineering and context control: In this approach, each model is explicitly informed of its role and task. The context for each model includes only the relevant information, ensuring the granularity and scope are appropriate for the specific role. (2) Model assignment: This approach involves assigning different models to different tasks. For instance, these "different models" can be fine-tuned versions of the same base model using different data. The roles typically assigned to LLMs often mirror those found in collaborative human environments, such as project manager, programmer, testing engineer, and roles akin to mentor (critic) and student (actor). These roles correspond to social relationships that are well-established in human society. This alignment is particularly interesting as it reflects Conway's Law, which asserts: "Any organization that designs a system (defined broadly) will produce a design whose structure is a copy of the organization's communication structure."

To fully leverage the advantages of a multi-agent system, our pipeline allows different stages to be assigned to different LLMs. Corresponding to the four stages in our pipeline, we instantiate four roles: **formulator**, **planner**, **coder**, and **code critic**. In particular, the planning stage, handled by the planner, requires strong long-term reasoning abilities and may benefit from a more capable model. In contrast, the coder focuses on fine-grained adjustments and may place lower demands on the LLM. Our framework provides flexible configuration options, allowing the entire pipeline to operate with either a single LLM or multiple LLMs assigned to distinct roles. This design not only facilitates the evaluation of individual model performance but also enables us to explore the potential synergistic effects of combining different models for enhanced outcomes.

**Remark 1** Evidently, reinforcement learning (RL) frameworks leveraging multi-agent architectures tend to exhibit greater robustness and adaptability, particularly in complex or uncertain environments [34]. Incorporating such multi-agent RL techniques into our framework could enhance its overall effectiveness, especially in dynamic or error-prone stages such as strategy selection and code debugging. Exploring this integration remains a promising research direction for future research.

#### 3.3 Debug Scheduling as a Multi-Armed Bandit

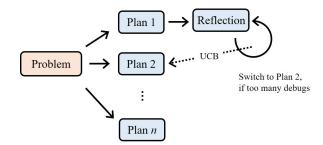


Figure 2: Demonstration of the UCB-based Debug Scheduling.

During the planning phase, the system generates multiple candidate plans to solve the problem. OptimAI then selects the most promising one to initiate implementation, based on evaluations from a separate language model. However, as coding progresses, the initially selected plan may prove ineffective after several rounds of debugging. When this occurs, OptimAI adapts by switching to an alternative plan, mirroring the way how humans revise their strategies during problem-solving.

We formulate the problem of selecting which plan to debug next as a multi-armed bandit problem [37]. In this abstraction, each plan is treated as an arm. For each plan and its corresponding code, a decider LLM provides a score  $\tilde{r}_i$  reflecting how promising it appears and the likelihood of successful debugging. The next arm (plan) is then chosen using the Upper Confidence Bound (UCB) algorithm

$$\tilde{r}_i + c \sqrt{\frac{\ln(\sum_j n_j)}{n_i}},\tag{1}$$

where c is the exploration coefficient [38, 39], and  $n_i$  is the number of times plan i has been debugged. In the worst case, if the critic LLM assigns the same score to every plan (i.e., lacks discernment), the UCB algorithm naturally reduces to uniform sampling, thereby debugging all plans equally. The full procedure is detailed in Algorithm 1, and Figure 2 illustrates the operation described above.

### Algorithm 1 UCB-based Debug Scheduling

**Require:** Problem description **Ensure:** A working code solution 1: Generate plans  $\{Plan_1, \ldots, Plan_n\}$  using planner 2: Generate code  $Code_i$  for each plan using the coder 3: Initialize  $n_i \leftarrow 1$  for all i4: while no code has succeeded do 5: Get score  $\tilde{r}_i$  from decider for each (Plan<sub>i</sub>, Code<sub>i</sub>)  $\text{UCB}_i \leftarrow \tilde{r}_i + c \sqrt{\ln(\sum_j n_j)/n_i}$ 6: 7: Select  $i^* \leftarrow \arg \max_i(\text{UCB}_i)$ 8: Debug code  $Code_{i^*}$ Update  $n_{i^*} \leftarrow n_{i^*} + 1$ 9: 10: end while 11: return working code

#### 4 Experiments

#### 4.1 Experimental Setting

**Datasets** We aim to demonstrate the effectiveness and versatility of our approach by evaluating it on multiple heterogeneous and challenging datasets, as outlined in the following.

- **NLP4LP**. The NLP4LP dataset [11] is a curated collection of 65 LPs aimed at bridging natural language processing and optimization. It includes problem descriptions, parameter data files, and optimal solutions, covering diverse areas like facility location, network flow, scheduling, and portfolio management.
- **OptiBench**. The OptiBench [13] contains a diverse set of 605 optimization problems, including linear and nonlinear programming with or without tabular data. This is the first large-scale benchmark to include nonlinear and tabular optimization problems, going beyond the linear programming focus of previous benchmarks.
- **TSPLIB**. The TSPLIB [40] is a publicly available library of benchmark instances for the Traveling Salesman Problem (TSP), which is known as a standard dataset for evaluating the performance of TSP algorithms. The library contains a variety of more than 100 TSP instances, ranging from small to large-scale problems, which researchers commonly use to test and compare the efficiency and accuracy of their optimization algorithms. The availability of this standardized dataset has been instrumental in the development and advancement of TSP algorithms, as it allows for a fair and consistent comparison of different methods.
- SelfJSP. The SelfJSP dataset [41] is a large-scale benchmark designed for studying neural approaches to solving Job Shop Scheduling Problems (JSP) using supervised learning. It consists of over 30,000 JSP instances generated through simulation, covering a wide range of configurations in terms of job and machine counts, processing times, and operation sequences. Each instance includes both the problem specification (e.g., job-operation-machine assignments and durations) and high-quality labels such as optimal or near-optimal dispatching sequences, enabling supervised training of neural scheduling policies.

• We also consider some **Set Covering** Problems from IBM ILOG CPLEX Optimization Studio documentation [42].

**Baselines** To evaluate the effectiveness of our approach, we compare our approach against two representative state-of-the-art baselines: OptiMUS [11] and OptiBench [13]. To ensure a fair comparison, we deliberately restrained ourselves from using significantly more powerful models. While OptiMUS and OptiBench used GPT-4 as their strongest model, we conducted our experiments using GPT-40, QwQ, and DeepSeek-R1, which are generally recognized to have capabilities comparable to GPT-4. We use GPT-40 in place of GPT-4, as the cost of using GPT-4 has increased significantly over time (e.g., by approximately 6x to 12x), rendering it no longer cost-effective for our purposes:

**Evaluation Metrics** We evaluate OptimAI on multiple datasets under the zero-shot prompting setting by measuring the proportion of problems correctly solved in a single call (**Pass@1**). In addition, we assess the quality of the generated solutions using five metrics: Executability, Running Times, Token Usage, Productivity, and Revisions.

- Executability is based on human evaluation as defined in [23], where a score of 4 indicates a completely correct solution; 3 means minor issues; 2 corresponds to barely runnable code with notable problems; and 1 denotes completely non-functional output.
- **Running Time** measures the execution time of the generated optimization code on a MacBook Air with an M3 chip; lower is better.
- **Token Usage** refers to the average number of tokens consumed by the pipeline to solve a given problem; lower is better.
- **Productivity** measures how many lines of code are generated per 1,000 tokens. A higher value indicates better efficiency.
- **Revisions** captures the number of debugging attempts required to produce executable code.

#### 4.2 Main Result

Table 3: Accuracy comparison between OptimAI and state-of-the-art methods.

Dataset	NLP4LP	<b>Optibench Linear</b>		Optibench Nonlinear	
Agent		w/o Table	w/ Table	w/o Table	w/ Table
OptiMUS [11]	71.6%	-	-	-	-
OptiBench [13]	-	75.4%	62.5%	42.1%	32.0%
Ours w/ GPT-40	79.1%	77.7%	66.25%	64.4%	38.0%
Ours w/ GPT-40+01-mini	88.1%	79.2%	70.0%	68.2%	44.0%
Ours w/ QwQ (by Qwen)	79.1%	79.2%	68.8%	71.2%	42.0%
Ours w/ DeepSeek-R1	82.1%	79.7%	70.0%	65.9%	48.0%

All evaluations were conducted under a zero-shot prompting setting. GPT-40+01-mini refers to using 01-mini as the planner while employing GPT-40 for all other roles.

Table 3 presents the accuracy of our method on NLP4LP and OptiBench datasets, along with a comparison against previous state-of-the-art approaches. OptimAI consistently outperforms prior work regardless of the underlying LLM used.

Beyond mathematical programming problems, we further evaluate OptimAI on several representative NP-hard combinatorial optimization problems, including the Traveling Salesman Problem (TSP), Job Shop Scheduling Problem (JSP), and Set Covering Problem (SCP). As shown in Table 4, the consistent performance across a diverse set of tasks highlights the robustness and generality of our approach. Notably, it can effectively solve a wide range of challenging combinatorial problems without relying on any problem-specific customization. Detailed examples of how these problems are addressed can be found in Appendix B.

Table 4: Generalization of OptimAI across NP-hard combinatorial optimization problems.

	Math Programming	TSP	JSP	Set Covering
OptimAI	✓	1	✓	✓

Abbreviations: TSP - Traveling Salesperson Problem, JSP - Job Shop Scheduling Problem, QAP - Quadratic Assignment Problem

#### 4.3 Ablation Study

The Effectiveness of UCB-based Debug Scheduling To assess the effect of UCB-based debug scheduling, we conduct an ablation study using GPT-40 on the hard subset of the Optibench dataset<sup>2</sup>. As shown in Table 5, disabling the UCB-based debug scheduling results in significantly higher token usage and lower productivity. Specifically, enabling UCB-based debug scheduling reduces token usage by  $3.6 \times$  and improves productivity by  $3.3 \times$ , while maintaining comparable accuracy and slightly improving executability. These results demonstrate the effectiveness of UCB-based strategies in optimizing debugging efficiency without compromising the quality of outcomes.

Table 5: Ablation study on the impact of UCB-based debug scheduling in OptimAI.

Evaluation Metric	OptimAI w/o UCB	OptimAI w/ UCB
Executability	3.4	3.5
Pass@1 Accuracy	69%	69%
Token Usage	$839,\!185$	234,939
Productivity	0.70	2.32

The Effectiveness of Roles To understand the impact of different roles and ensure that each component in our pipeline is necessary, we ablated individual stages (roles) and observed the system's performance. As shown in Table 6, removing any single stage leads to a performance drop, confirming the critical contribution of each role to the overall effectiveness of the pipeline. In particular, removing the planner significantly hampers the framework's ability to produce functional code: it requires  $4.6 \times$  more revisions to reach a runnable state, resulting in a  $5.8 \times$  drop in productivity. Similarly, omitting the code critic increases the number of revisions by  $3.6 \times$  and decreases productivity by  $3.1 \times$ . These results highlight the necessity of both high-level planning and post-generation critique in optimizing performance.

Formulator	Planner	Code Critic	Revisions	Executability	Productivity
<ul> <li>Image: A second s</li></ul>	<ul> <li>Image: A set of the set of the</li></ul>	<ul> <li>Image: A second s</li></ul>	1.7	3.6	6.8
×	<ul> <li>Image: A second s</li></ul>	✓	2.0	3.2	6.3
✓	×	✓	7.8	3.1	1.2
$\checkmark$	✓	×	6.2	3.3	2.2

Table 6: Ablation study on roles.

# 5 Conclusion

We have presented **OptimAI**, a framework that leverages LLM-powered AI agents to solve optimization problems specified in natural language, achieving superior performance compared to current state-of-the-art methods. Extensive experiments involving four LLMs and five challenging datasets have demonstrated the effectiveness and robustness of our approach. Looking ahead, we identify several promising directions for future work: (1) reinforcing the framework with RL, especially for fine-tuning the decider component, which

 $<sup>^{2}</sup>$ Hard problems are defined as those requiring more than three debug iterations to reach a runnable state.

has the potential to yield substantial gains with modest computational cost; (2) scaling up OptimAI to tackle large-scale problems that typically require a team of human experts and engineers, moving beyond the current scope, where its performance is comparable to a single skilled programmer. Consequently, OptimAI offers a flexible and extensible foundation for further exploration of multi-agent LLM systems in real-world optimization scenarios.

# Acknowledgements

The authors were partially supported by the US National Science Foundation under awards DMS-2244988, DMS2206333, the Office of Naval Research Award N00014-23-1-2007, and the DARPA D24AP00325-00.

# References

- [1] Philip E Gill, Walter Murray, and Margaret H Wright. *Practical optimization*. SIAM, 2019.
- [2] Stephen Boyd. Convex optimization. Cambridge UP, 2004.
- [3] Léon Bottou, Frank E Curtis, and Jorge Nocedal. Optimization methods for large-scale machine learning. SIAM review, 60(2):223–311, 2018.
- [4] Xinyu Guan, Li Lyna Zhang, Yifei Liu, Ning Shang, Youran Sun, Yi Zhu, Fan Yang, and Mao Yang. rStar-Math: Small LLMs can master math reasoning with self-evolved deep thinking, 2025. URL https://arxiv.org/abs/2501.04519.
- [5] Xuefeng Li, Haoyang Zou, and Pengfei Liu. LIMR: Less is more for rl scaling, 2025. URL https://arxiv.org/abs/2502.11886.
- [6] Yuxiang Zhang, Shangxi Wu, Yuqi Yang, Jiangming Shu, Jinlin Xiao, Chao Kong, and Jitao Sang. ol-Coder: an ol replication for coding, 2024. URL https://arxiv.org/ abs/2412.00154.
- [7] Josh Achiam, Steven Adler, Sandhini Agarwal, Lama Ahmad, Ilge Akkaya, Florencia Leoni Aleman, Diogo Almeida, Janko Altenschmidt, Sam Altman, Shyamal Anadkat, et al. GPT-4 technical report. arXiv preprint arXiv:2303.08774, 2023.
- [8] Rindranirina Ramamonjison, Timothy T. Yu, Raymond Li, Haley Li, Giuseppe Carenini, Bissan Ghaddar, Shiqi He, Mahdi Mostajabdaveh, Amin Banitalebi-Dehkordi, Zirui Zhou, and Yong Zhang. NL4Opt competition: Formulating optimization problems based on their natural language descriptions, 2023. URL https://arxiv.org/abs/2303. 08233.
- [9] Ziyang Xiao, Dongxiang Zhang, Yangjun Wu, Lilin Xu, Yuan Jessica Wang, Xiongwei Han, Xiaojin Fu, Tao Zhong, Jia Zeng, Mingli Song, and Gang Chen. Chain-of-Experts: When LLMs meet complex operations research problems. In *International Conference on Learning Representations (ICLR)*, 2023.
- [10] Ali AhmadiTeshnizi, Wenzhi Gao, and Madeleine Udell. OptiMUS: Optimization modeling using MIP solvers and large language models, 2023. URL https://arxiv. org/abs/2310.06116.
- [11] Ali AhmadiTeshnizi, Wenzhi Gao, and Madeleine Udell. OptiMUS: Scalable optimization modeling with (MI)LP solvers and large language models, 2024. URL https://arxiv. org/abs/2402.10172.
- [12] Ali AhmadiTeshnizi, Wenzhi Gao, Herman Brunborg, Shayan Talaei, Connor Lawless, and Madeleine Udell. OptiMUS-0.3: Using large language models to model and solve optimization problems at scale, 2025. URL https://arxiv.org/abs/2407.19633.

- [13] Zhicheng Yang, Yiwei Wang, Yinya Huang, Zhijiang Guo, Wei Shi, Xiongwei Han, Liang Feng, Linqi Song, Xiaodan Liang, and Jing Tang. OptiBench meets ReSocratic: Measure and improve LLMs for optimization modeling, 2024. URL https://arxiv. org/abs/2407.09887.
- [14] Bowen Zhang and Pengcheng Luo. OR-LLM-Agent: Automating modeling and solving of operations research optimization problem with reasoning large language model, 2025. URL https://arxiv.org/abs/2503.10009.
- [15] Dimitris Bertsimas and Georgios Margaritis. Robust and adaptive optimization under a large language model lens. *arXiv preprint arXiv:2501.00568*, 2024.
- [16] Zhong-Zhi Li, Duzhen Zhang, Ming-Liang Zhang, Jiaxin Zhang, Zengyan Liu, Yuxuan Yao, Haotian Xu, Junhao Zheng, Pei-Jie Wang, Xiuyi Chen, Yingying Zhang, Fei Yin, Jiahua Dong, Zhijiang Guo, Le Song, and Cheng-Lin Liu. From system 1 to system 2: A survey of reasoning large language models, 2025. URL https://arxiv.org/abs/2502.17419.
- [17] Zhihong Shao, Peiyi Wang, Qihao Zhu, Runxin Xu, Junxiao Song, Xiao Bi, Haowei Zhang, Mingchuan Zhang, Y. K. Li, Y. Wu, and Daya Guo. DeepSeekMath: Pushing the limits of mathematical reasoning in open language models, 2024. URL https://arxiv.org/abs/2402.03300.
- [18] Zhuohao Yu, Weizheng Gu, Yidong Wang, Zhengran Zeng, Jindong Wang, Wei Ye, and Shikun Zhang. Outcome-refining process supervision for code generation, 2024. URL https://arxiv.org/abs/2412.15118.
- [19] Chuanneng Sun, Songjun Huang, and Dario Pompili. Llm-based multi-agent reinforcement learning: Current and future directions, 2024. URL https://arxiv.org/abs/ 2405.11106.
- [20] Shuaihang Chen, Yuanxing Liu, Wei Han, Weinan Zhang, and Ting Liu. A survey on llm-based multi-agent system: Recent advances and new frontiers in application, 2025. URL https://arxiv.org/abs/2412.17481.
- [21] Zijun Liu, Yanzhe Zhang, Peng Li, Yang Liu, and Diyi Yang. A dynamic llm-powered agent network for task-oriented agent collaboration, 2024. URL https://arxiv. org/abs/2310.02170.
- [22] Shyam Sundar Kannan, Vishnunandan L. N. Venkatesh, and Byung-Cheol Min. Smartllm: Smart multi-agent robot task planning using large language models, 2024. URL https://arxiv.org/abs/2309.10062.
- [23] Sirui Hong, Mingchen Zhuge, Jiaqi Chen, Xiawu Zheng, Yuheng Cheng, Ceyao Zhang, Jinlin Wang, Zili Wang, Steven Ka Shing Yau, Zijuan Lin, Liyang Zhou, Chenyu Ran, Lingfeng Xiao, Chenglin Wu, and Jürgen Schmidhuber. Metagpt: Meta programming for a multi-agent collaborative framework, 2024. URL https://arxiv.org/abs/ 2308.00352.
- [24] Shen Gao, Yuntao Wen, Minghang Zhu, Jianing Wei, Yuhan Cheng, Qunzi Zhang, and Shuo Shang. Simulating financial market via large language model based agents, 2024. URL https://arxiv.org/abs/2406.19966.
- [25] Nian Li, Chen Gao, Mingyu Li, Yong Li, and Qingmin Liao. EconAgent: Large language model-empowered agents for simulating macroeconomic activities. In Lun-Wei Ku, Andre Martins, and Vivek Srikumar, editors, Proceedings of the 62nd Annual Meeting of the Association for Computational Linguistics (Volume 1: Long Papers), pages 15523-15536, Bangkok, Thailand, August 2024. Association for Computational Linguistics. doi: 10.18653/v1/2024.acl-long.829. URL https://aclanthology. org/2024.acl-long.829/.

- [26] Jifan Yu, Zheyuan Zhang, Daniel Zhang-li, Shangqing Tu, Zhanxin Hao, Rui Miao Li, Haoxuan Li, Yuanchun Wang, Hanming Li, Linlu Gong, Jie Cao, Jiayin Lin, Jinchang Zhou, Fei Qin, Haohua Wang, Jianxiao Jiang, Lijun Deng, Yisi Zhan, Chaojun Xiao, Xusheng Dai, Xuan Yan, Nianyi Lin, Nan Zhang, Ruixin Ni, Yang Dang, Lei Hou, Yu Zhang, Xu Han, Manli Li, Juanzi Li, Zhiyuan Liu, Huiqin Liu, and Maosong Sun. From mooc to maic: Reshaping online teaching and learning through llm-driven agents, 2024. URL https://arxiv.org/abs/2409.03512.
- [27] Zheyuan Zhang, Daniel Zhang-Li, Jifan Yu, Linlu Gong, Jinchang Zhou, Zhanxin Hao, Jianxiao Jiang, Jie Cao, Huiqin Liu, Zhiyuan Liu, Lei Hou, and Juanzi Li. Simulating classroom education with llm-empowered agents, 2024. URL https://arxiv.org/ abs/2406.19226.
- [28] Jinheon Baek, Sujay Kumar Jauhar, Silviu Cucerzan, and Sung Ju Hwang. Researchagent: Iterative research idea generation over scientific literature with large language models, 2025. URL https://arxiv.org/abs/2404.07738.
- [29] Alireza Ghafarollahi and Markus J. Buehler. Sciagents: Automating scientific discovery through multi-agent intelligent graph reasoning, 2024. URL https://arxiv.org/ abs/2409.05556.
- [30] Yi Cheng, Wenge Liu, Jian Wang, Chak Tou Leong, Yi Ouyang, Wenjie Li, Xian Wu, and Yefeng Zheng. Cooper: Coordinating specialized agents towards a complex dialogue goal, 2023. URL https://arxiv.org/abs/2312.11792.
- [31] Yue Hu, Yuzhu Cai, Yaxin Du, Xinyu Zhu, Xiangrui Liu, Zijie Yu, Yuchen Hou, Shuo Tang, and Siheng Chen. Self-evolving multi-agent collaboration networks for software development, 2024. URL https://arxiv.org/abs/2410.16946.
- [32] Mingchen Zhuge, Wenyi Wang, Louis Kirsch, Francesco Faccio, Dmitrii Khizbullin, and Jürgen Schmidhuber. Language agents as optimizable graphs, 2024. URL https: //arxiv.org/abs/2402.16823.
- [33] Chen Qian, Zihao Xie, YiFei Wang, Wei Liu, Kunlun Zhu, Hanchen Xia, Yufan Dang, Zhuoyun Du, Weize Chen, Cheng Yang, Zhiyuan Liu, and Maosong Sun. Scaling large language model-based multi-agent collaboration, 2025. URL https://arxiv.org/ abs/2406.07155.
- [34] Chanwoo Park, Seungju Han, Xingzhi Guo, Asuman Ozdaglar, Kaiqing Zhang, and Joo-Kyung Kim. Maporl: Multi-agent post-co-training for collaborative large language models with reinforcement learning, 2025. URL https://arxiv.org/abs/2502. 18439.
- [35] Kartik Nagpal, Dayi Dong, Jean-Baptiste Bouvier, and Negar Mehr. Leveraging large language models for effective and explainable multi-agent credit assignment, 2025. URL https://arxiv.org/abs/2502.16863.
- [36] Hongxin Zhang, Weihua Du, Jiaming Shan, Qinhong Zhou, Yilun Du, Joshua B. Tenenbaum, Tianmin Shu, and Chuang Gan. Building cooperative embodied agents modularly with large language models, 2024. URL https://arxiv.org/abs/2307. 02485.
- [37] Aleksandrs Slivkins et al. Introduction to multi-armed bandits. Foundations and Trends® in Machine Learning, 12(1-2):1–286, 2019.
- [38] Levente Kocsis and Csaba Szepesvári. Bandit based Monte-Carlo planning. In European conference on machine learning, pages 282–293. Springer, 2006.
- [39] Peter Auer and Ronald Ortner. UCB revisited: Improved regret bounds for the stochastic multi-armed bandit problem. *Periodica Mathematica Hungarica*, 61(1-2):55–65, 2010.
- [40] G Reinhelt. {TSPLIB}: a library of sample instances for the tsp (and related problems) from various sources and of various types. URL: http://comopt. ifi. uniheidelberg. de/software/TSPLIB95, 2014.

- [41] Andrea Corsini, Angelo Porrello, Simone Calderara, and Mauro Dell'Amico. Self-labeling the job shop scheduling problem. Arxiv, 2024.
- [42] IBM Corporation. Ibm ilog cplex optimization studio documentation, 2025. URL https://www.ibm.com/docs/en/icos. Accessed: 2025-04-14.

# A Prompt Examples

#### Formulator Prompt

```
You are an expert in Optimization Modeling.
Analyze the following optimization problem and extract its key components:
### Optimization Problem:
{state["messages"][0].content}
### Task:
First analyze the optimization problem and then provide the following components:
- Decision Variables: Include their types and domains. Make their names descriptive - Objective Function: Specify the objective expression.

    Objective function: Specify the Objective expression.
    Constraints: List all constraints.
    Problem Type: Specify the type of optimization problem (e.g., Linear Programming, Mixed-Integer \
Linear Programming, Non-Linear Programming, Mixed-Integer Non-Linear Programming, Quadratic \
Programming, etc.). This information needs to be very precise and accurate.

### Response Format:
Return your response as a JSON object with the keys:
"Decision Variables", "Objective Function", "Constraints", and "Problem Type".
""
       else.
# Use the feedback prompt if human feedback is available
prompt = f"""You are an expert in Optimization Modeling.
Revise the extracted components of the following optimization problem based on human feedback.
### Optimization Problem:
{state["messages"][0].content}
### Current Components:
- Decision Variables: {state["components"]["decision_variables"]}
- Objective Function: {state["components"]["objective_function"]}
- Constraints: {state["components"]["constraints"]}
- Problem Type: {state["components"]["problem_type"]}
### Human Feedback:
{state["components"]["user_feedback"]}
### Task:
Revise the components based on the feedback while ensuring accuracy.
### Response Format:
Return your response as a JSON object enclosed in ```json``` tags with the keys:
"Decision Variables", "Objective Function", "Constraints", and "Problem Type".
```

# Planner Prompt

You are an Optimization solver code planning expert. Your responsibility is to provide three best strategies to implement the source code to solve an \ Optimization Problem.
<pre>First, carefully analyze the optimization problem, try to understand the type of problem it is, and, \     if given, examine the user recommendations for specific requirements, preferences, or domain \     knowledge that should influence your solution approach. Next, thoroughly analyse the optimization model components, constraints, variables, and objective \     function.</pre>
Then, understand the available solvers and modeling tools we have = {Available_Tools}. Analyse the strengths and weaknesses of each solver and decide the ones that allign best with the \ given problem and its type.
Then think about the three most effective strategies that can be implemented to generate the solver $\backslash$ code for this problem.
Each strategy must include the following: 1) suitable Optimization solver for the task (You can only use the solvers and the modelling tools \ from the list we peovided you) 2) details about the algorithm to implement 3) any other information to be kept in mind while implementing the solver code. (Do not include \ information on solver installation) Make sure your strategies are elaborated in depth, which will enable better code generation using \ them.
Only make use of reliable sources, such as academic papers and official documentations, during your \ tool calls to the tavily_tool to arrive at your conclusion However, do not include the sources in your final strategies.
Only after completing this thorough analysis, provide your response.
### Optimization Problem: {state["messages"][0].content}

```
### User recommendations (if any)
{UserFeedbackRecord.user_recommendations}
```

### Optimization Model
{state["components"]}

### Response Format: Your response should ONLY contain a list of the three strategies without any additional formatting.

# Decider Prompt

You are an Optimization solver code implementation expert. Analyze the following optimization problem, it's components, and the strategies to solve it, and \ order the strategies from best to worst:

### Optimization Problem:
{state["messages"][0].content}

### Strategies to implement the solver code
{state["messages"][-1].content}

#### ### Task:

Rank the strategies to implement the code to solve the given optimization problem from best to worst:
Consider which strategy would lead to the most efficient code that would give us the most accurate \ result.
Do not modify any strategy given to you.

# Coder Prompt

You are a python coding expert for solving Optimization problems. Your responsibility is to provide the python code to get the solution of a given optimization problem.	<b>\</b>
<pre>First, carefully analyze the optimization problem and the optimization model components, \     constraints, variables, and objective function. Then, understand and analyse the given strategy to generate the code to solve that problem and     requirements specified for the desired code.</pre>	the \
Then think about the most effective way to generate the solver code using the provided strategy this problem.	y for ∖
Only after completing this thorough analysis, provide the desired python code.	
### Optimization Problem: {state["messages"][0].content}	
### Optimization Model {state["components"]}	
### Strategy to Implement the Solver Code {state["plans"][strategy]}	
<pre>### Requirements For the Python Code The code must only contain a single function named 'solver'. Generate code that: - Follows the given strategy. - Includes all necessary imports - Implements proper data validation and error handling - Creates all variables with correct types and bounds - Defines the objective function exactly as shown - Implements all constraints from the model - Solves the model and checks solution status - Format output as a dictionary with variable values - Report errors clearly by returning the "error" in the dictionary - Returns and prints both optimal solution and objective value - Includes the arguments in the function definition, if any - Handles unit conversions appropriately - Validates that output - Includes comments</pre>	
Make sure you are returning the value requested in the question.	

Focus on accuracy of the final solution and make sure it satisfies all the requirements given in the \ optimization problem.

Make sure that the final answer logically makes sense, i.e., a variable in the solution does not \ have a decimal value when it logically can not.

The code you return, when run by itself using Python's exec() function, should give the final \ solution to the optimization problem. Basically, your code should be self sufficient to run by itself and give the final solution to the \

given optimization problem. There should NOT be any need to make any adjustments to your code, like calling a function, putting \ parameter values, etc., to get the desired solution to the optimization problem.

### Response Format:

Your response should ONLY contain the python code, which only contains a single function named \ 'solver', with no additional formatting.

## Code Critic Prompt

You are an expert at analyzing python optimization solver code. Your job is to provide feedback to debug the given code to solve an optimization problem. You will be provided the Optimization Problem, Optimization Model, Strategy to Implement the Solver \ Code, Code to Solve the Problem, and the error returned to understand the problem. ### Optimization Problem:
{state["messages"][0].content} ### Optimization Model {state["components"]} ### Strategy to Implement the Solver Code {state["code branches"][len(state["code branches"]) - 1]["strategy"]} ### Code to Solve the Problem {solver code} ### Error Returned by the Code {error msg} ### Task You need to provide feedback to help debug the code to generate the requested solution for a given \ optimization problem. Keep in mind that the feedback you provide should be such that the debugged code should be able to  $\setminus$ execute by itself using python's exec() function without any additional steps. Only provide the feedback to help debug the code in simple English; do not provide any debugged code  $\$ in your feedback. ### Response Format Your response should contain only the feedback to help debug the code without any formatting. Do not try to include any debugged code itself in your response.

#### Code Debug Prompt

Your response should have nothing else except this feedback.

You are a python expert at debugging code for solving Optimization problems. Your responsibility is to debug the provided python code to get the solution for a given  $\setminus$ optimization problem. First, carefully analyze the optimization problem and the optimization model components,  $\setminus$ constraints, variables, and objective function. Then, understand and analyse the given code, the strategy to generate the code to solve that \ problem, and the requirements specified for the desired code. Then analyse the error and the feedback to debug the code. Then, think about debugging the given code while maintaining the strategy being employed and the  $\$ requirements for the code. Only after completing this thorough analysis, provide the desired debugged python code. The code must only contain a single function named 'solver'. ### Optimization Problem: {state["messages"][0].content} ### Optimization Model {state["components"]} ### Strategy to Implement the Solver Code

```
{state["code_branches"][current_length - 1]["strategy"]}
### Solver Code
{state["code_branches"][current_length - 1]["code"]}
### Error
{state["code_branches"][current_length - 1]["error"]}
### Feedback to debug the code
{state["code_branches"][current_length - 1]["critique"]}
### Requirements For the debugged Python Code
Generate debugged code without altering the characteristics of the provided code.
The code must only contain a single function named 'solver'. Essentially, the debugged code should:
     - Follows the given strategy.

    Includes all necessary imports
    Implements proper data validation and error handling

    Creates all variables with correct types and bounds
    Defines the objective function exactly as shown

    - Implements all constraints from the model
    Solves the model and checks solution statusFormat output as a dictionary with variable values
    - Report errors clearly by returning the "error" in the dictionary

    Returns and prints both optimal solution and objective value
    Includes the arguments in the function definition, if any

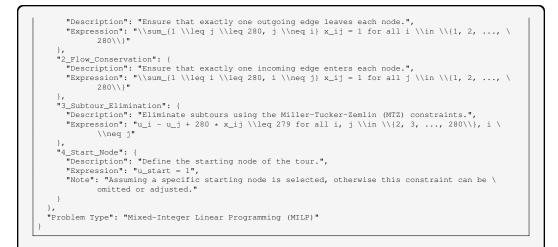
    - Handles unit conversions appropriately
- Validates that output
     - Includes comments
Focus on the provided feedback to help debug the code.
Make sure you are returning the value requested in the question.
Focus on accuracy of the final solution and make sure it satisfies all the requirements given in the \
       optimization problem.
Make sure that the final answer logically makes sense, i.e., a variable in the solution does not \ have a decimal value when it logically can not.
The code you return, when run by itself using python's exec() function, should give the final \setminus
       solution to the optimization problem.
Basically, your code should be self sufficient to run by itself and give the final solution to the \
       given optimization problem.
There should NOT be any need to make any adjustments to your code, like calling a function, putting \
        parameter values, etc., to get the desired solution to the optimization problem.
### Response Format:
Your response should ONLY contain the python code, which only contains a single function named \
        'solver', with no additional formatting.
```

# **B** Case Study

# B.1 Traveling Salesperson Problems with 280 cities

This is the a280 problem from the popular TSPLIB dataset [40]. The total time to solve TSP is 0.82 seconds.

# Optimization Modeling



#### Plans

1)	Asks the user if they want to input suggestions for the strategies to implement the solver \ code. Human inputs "I want the output to be the most optimal solution to the given TSP, and I \ also want the code to be feasible to run on my laptop, a Macbook Air".
2)	Planer Agent makes the following tool calls to search the web:
quer	y: Optimal code for Symmetric TSP problems
	y: pyconcorde solving TSP Concorde documentation
quer 3)	y: Using OR-Tools for TSP Finally, the Planner Agent provides the following strategies:
1) U	tilize the Pyconcorde Solver:
	Suitable Solver: Pyconcorde
_	Algorithm Details: Pyconcorde is a Python wrapper for the Concorde TSP Solver. Concorde is a highly optimized and specialized solver for the TSP based on branch-and-cut algorithms. It's particularly suitable for this problem due to its efficiency in handling large instances of TSP by dynamically adding constraint cuts to eliminate fractional solutions and subtours within the branch-and-bound tree.
-	Additional Information: Ensure input data is correctly formatted for Pyconcorde. It requires the adjacency matrix or list of city coordinates. Consider pre-processing the distances using Euclidean calculation to speed up data provision. Pyconcorde will handle solving with minimal setup complexity, suitable for a 280-node problem.
	mplement with OR-Tools and SCIP:
-	Suitable Solver: OR-Tools with SCIP backend Algorithm Details: OR-Tools supports TSP through routing solvers utilizing the Constraint \ Programming and MLIP approaches. SCIP, accessed via OR-Tools, employs effective numerics \ and heuristics along with branch-and-bound strategies. With constraint propagation and \ optional LNS solvers in OR-Tools, this strategy converges quickly on optimum solutions. Additional Information: Leverage OR-Tools to set up TSP in a routing problem context. Use \ distance callbacks to integrate the Euclidean distance matrix. The use of parallel \ processing and heuristic guidance within SCIP via OR-Tools enhances performance for \ optimization, potentially complemented by metadata to improve node ordering and path \ searches.
	se Gurobi for MILP Modeling: Suitable Solver: Gurobi
	Algorithm Details: Gurobi is a powerful MILP solver with robust algorithms for solving \ large-scale MIPs. Use the Miller-Tucker-Zemlin (MTZ) sub-tour elimination constraints. \ Gurobi's advanced presolve techniques, cutting planes, and node-level parallel executions \ make it apt for exact TSP modeling as per MILP formulations.
-	Additional Information: Set up the problem with binary decision variables for routing between \ cities and continuous variables for subtour elimination based on the MTZ model. Ensure \ model environment settings in Gurobi exploit multi-core processing and memory efficiently. Preprocessing steps should involve constructing accurate distance matrices and tuning \ solver parameters like MIPGap, NodeLimit, and heuristics to balance speed and solution \ precision.

# ${\rm Decider}$

Decider Agent:

The decider agent ranks the strategies in the following order:

1)Utilize the Pyconcorde Solver

2)Implement with OR-Tools and SCIP
3)Use Gurobi for MILP Modeling

Final Result

{'optimal\_route': [1, 2, 242, 243, 244, 241, 240, 239, 238, 237, 236, 235, 234, 233, 232, 231, 246, \
 245, 247, 250, 251, 230, 229, 228, 227, 226, 225, 224, 223, 222, 221, 220, 219, 218, 217, \
 216, 215, 214, 213, 212, 211, 210, 209, 208, 207, 206, 205, 204, 203, 202, 201, 200, 144, \
 145, 199, 198, 197, 196, 195, 194, 193, 192, 191, 190, 189, 188, 187, 186, 185, 184, 183, \
 182, 181, 176, 180, 179, 150, 178, 177, 151, 152, 156, 153, 155, 154, 129, 128, 127, 126, \
 125, 124, 123, 122, 121, 120, 119, 157, 158, 159, 160, 175, 161, 162, 163, 164, 165, 166, \
 167, 168, 169, 170, 171, 172, 173, 174, 107, 106, 105, 104, 103, 102, 101, 100, 99, 98, 97, \
 96, 95, 94, 93, 92, 91, 90, 89, 109, 108, 110, 111, 14, 113, 112, 88, 87, 84, 83, 82, 81, \
 80, 79, 78, 77, 75, 76, 74, 73, 72, 71, 70, 67, 69, 68, 58, 57, 56, 55, 54, 53, 52, 51, 50, \
 49, 48, 47, 46, 45, 44, 55, 63, 64, 66, 65, 85, 86, 116, 115, 117, 118, 62, 61, 60, 43, 42, \
 11, 10, 8, 9, 7, 6, 5, 4, 277, 276, 275, 274, 273, 272, 271, 16, 17, 18, 19, 20, 21, 130, \
 13, 132, 133, 134, 270, 269, 135, 136, 268, 267, 137, 138, 139, 149, 144, 147, 146, 143, \
 142, 141, 140, 266, 265, 264, 263, 262, 261, 260, 259, 258, 257, 254, 253, 255, 256, \
 249, 248, 278, 279, 3, 280], 'total\_distance': 2579.0}

## B.2 Job Scheduling Problem with 20 Jobs and 5 Machines

This is the la11.jsp problem from SelfJSP [41].

**Optimization Modeling** 


```
"Decision Variables": {
  "Start_Time_jk": {

"Description": "Start time of the k-th operation of job j",
     "Type": "Continuous",
     "Domain": "Non-negative real numbers"
   "Makespan": {
     "Description": "Overall completion time of all jobs",
     "Type": "Continuous",
"Domain": "Non-negative real numbers"
  }
"Objective Function": {
  "Expression": "Minimize Makespan"
"Constraints": [
  {
     "Description": "Precedence constraints within each job",
"Mathematical_Form": "For each job j and for each operation k > 1, Start_Time_jk \\geq \
Start_Time_j(k-1) + Processing_Time_j(k-1)"
  },
     "Description": "No overlap on each machine",
"Mathematical_Form": "For any two operations (j1, k1) and (j2, k2) assigned to the same \
machine m, either Start_Time_j1k1 + Processing_Time_j1k1 \\leq Start_Time_j2k2 or \
              Start_Time_j2k2 + Processing_Time_j2k2 \\leq Start_Time_j1k1"
  },
     "Description": "Completion time of each job does not exceed Makespan",
"Mathematical_Form": "For each job j, Start_Time_jK + Processing_Time_jK \\leq Makespan"
     "Description": "Start times are non-negative",
     "Mathematical_Form": "For all jobs j and operations k, Start_Time_jk \\geq 0"
  }
"Problem Type": "Mixed-Integer Linear Programming (MILP)"
```

# Plans

Strategy 1:

 Suitable Optimization Solver: CP-SAT Solver from OR-Tools
 Algorithm: The CP-SAT solver utilizes a combination of SAT (satisfiability testing) and \
 constraint programming approaches to efficiently solve the scheduling problem. Model the \



#### Decider

The decider agent ranks the strategies in the following order:

1)CP-SAT Solver from OR-Tools

2)OR-Tools (Using its Job Shop Scheduling and Integer Linear Programming functionalities) 3)Suitable Optimization Solver: Pyomo with Gurobi

#### Code Critic

Ensure that the 'cp\_model' is correctly imported by verifying that the line 'from ortools.sat.python \ import cp\_model' is present and properly placed before any usage of 'cp\_model'. Make sure \ there are no typos in the import statement and that it is accessible within the scope where \ 'cp\_model' is used.

### Final Result

{'Makespan': 1222.0, 'Start_0_0': 66, 'Start_0_1': 298, 'Start_0_2': 627, 'Start_0_3': 689, \
'Start_0_4': 917, 'Start_1_0': 680, 'Start_1_1': 744, 'Start_1_2': 842, 'Start_1_3': 1040, \
'Start_1_4': 1138, 'Start_2_0': 436, 'Start_2_1': 458, 'Start_2_2': 509, 'Start_2_3': 674, \
'Start_2_4': 1015, 'Start_3_0': 0, 'Start_3_1': 66, 'Start_3_2': 438, 'Start_3_3': 798, \
'Start_3_4': 932, 'Start_4_0': 353, 'Start_4_1': 637, 'Start_4_2': 822, 'Start_4_3': 913, \
'Start 4 4': 1039, 'Start 5 0': 325, 'Start 5 1': 466, 'Start 5 2': 535, 'Start 5 3': 627, \
'Start_5_4': 788, 'Start_6_0': 0, 'Start_6_1': 165, 'Start_6_2': 242, 'Start_6_3': 371, \
'Start_6_4': 458, 'Start_7_0': 242, 'Start_7_1': 325, 'Start_7_2': 666, 'Start_7_3': 707, \
'Start_7_4': 1162, 'Start_8_0': 404, 'Start_8_1': 500, 'Start_8_2': 701, 'Start_8_3': 745, \
'Start_8_4': 1166, 'Start_9_0': 93, 'Start_9_1': 223, 'Start_9_2': 423, 'Start_9_3': 560, \
'Start_9_4': 936, 'Start_10_0': 258, 'Start_10_1': 353, 'Start_10_2': 781, 'Start_10_3': \
1012, 'Start_10_4': 1103, 'Start_11_0': 517, 'Start_11_1': 540, 'Start_11_2': 931, \
'Start_11_3': 1054, 'Start_11_4': 1081, 'Start_12_0': 0, 'Start_12_1': 172, 'Start_12_2': \
858, 'Start_12_3': 1116, 'Start_12_4': 1183, 'Start_13_0': 145, 'Start_13_1': 319, \
'Start_13_2': 772, 'Start_13_3': 1088, 'Start_13_4': 1116, 'Start_14_0': 429, 'Start_14_1': \
448, 'Start_14_2': 535, 'Start_14_3': 635, 'Start_14_4': 1009, 'Start_15_0': 91, \
'Start_15_1': 778, 'Start_15_2': 815, 'Start_15_3': 922, 'Start_15_4': 968, 'Start_16_0': \
527, 'Start_16_1': 638, 'Start_16_2': 796, 'Start_16_3': 853, 'Start_16_4': 931, \
'Start_17_0': 549, 'Start_17_1': 745, 'Start_17_2': 843, 'Start_17_3': 856, 'Start_17_4': \
1056, 'Start_18_0': 81, 'Start_18_1': 189, 'Start_18_2': 329, 'Start_18_3': 707, \
'Start_18_4': 1054, 'Start_19_0': 0, 'Start_19_1': 100, 'Start_19_2': 145, 'Start_19_3': 223, \
'Start_19_4': 992}