HYBRID CLASSICAL-QUANTUM RAINBOW TABLE ATTACK ON HUMAN PASSWORDS

MA. KHAJEIAN¹

ABSTRACT. Passwords that are long and human-generated pose a challenge for both classical and quantum attacks due to their irregular structure and large search space. In this work, we present an enhanced classical–quantum hybrid attack tailored to this scenario. We build rainbow tables using dictionary-based password generation with transformation rules to better model real user behavior. These tables are then organized into buckets, enabling faster lookup and reduced space complexity. To perform quantum search within each bucket, we use a distributed exact variant of Grover's algorithm, which offers lower circuit depth and deterministic success. As a result, the overall quantum circuit is shallower and more robust against noise, particularly from depolarizing channels commonly found in near-term quantum devices. Through this work, Overall, we propose a hybrid framework that combines structured rainbow tables with efficient quantum search to enhance password recovery.

Keywords. Rainbow Table Attack, Grover's Algorithm, Human Password Recovery, Quantum Security 2020 Mathematics Subject Classification. Primary 68P25; Secondary 81P68

1. INTRODUCTION

The increasing complexity and length of user-generated passwords has significantly reduced the effectiveness of traditional password cracking methods. Long passwords, often structured using meaningful words or memorable patterns, tend to fall outside the coverage of classic brute-force techniques and rainbow table attacks. Furthermore, the anticipated rise of quantum computing introduces new challenges and opportunities in the field of password recovery. While Grover's algorithm offers a quadratic speedup for unstructured search, its naive application remains impractical in many real-world scenarios due to high circuit depth and its probabilistic nature.

To address these challenges, we revisit and extend the idea of using structured rainbow tables for human-generated passwords. Inspired by prior work that introduces a "smart dictionary" constructed from dictionary generators and transformation rules[6], we leverage the notion of mangling passwords into components governed by composition patterns. This structured modeling allows for more realistic and compact coverage of the password space, enabling feasible precomputation even for long passwords.

Building upon this foundation, we propose a hybrid classical–quantum password cracking framework that introduces two key enhancements:

- We partition the smart dictionary-derived rainbow table into buckets based on structural similarity or indexing heuristics. This reduces space complexity and enables fast, targeted lookup, particularly amenable to quantum access.
- We replace standard Grover's algorithm with a distributed exact grover variant[7], which achieves deterministic success and significantly lowers quantum circuit depth, making it less sensitive to noise from depolarizing channels.

By combining smart dictionary-based rainbow table construction with bucketed organization and exact quantum search, our method creates an efficient classical-quantum hybrid attack optimized for long, human-readable passwords. This design improves theoretical performance over both traditional rainbow tables and naive Grover-based search [4, 5], highlighting practical implications for password security in the post-quantum era.

The rest of this paper is organized as follows. Section 2 reviews the background of rainbow table attacks, human password modeling, and relevant quantum search algorithms. Section 3 describes our proposed hybrid attack methodology, including structured rainbow table construction, bucket creation, and the use of distributed exact Grover search. Section 4 focus on the quantum component of our proposed attack, we analyze the behavior and performance of the quantum search phase. Finally, Section 5 concludes the paper.

2. Background

In this section, we review existing password cracking techniques and quantum search algorithms relevant to our work. We begin with rainbow table attacks and human password modeling, then discuss variant of Grover's algorithm and its recent improvements.

2.1. Review of Rainbow Table Attack. Rainbow tables are a time-memory trade-off technique used for inverting cryptographic hash functions, especially in password recovery. Introduced by Oechslin [4], rainbow tables allow attackers to precompute chains of hash outputs and store only the first and last elements of each chain, significantly reducing memory usage while enabling efficient lookup.

2.1.1. *Rainbow Table Structure*. A rainbow table consists of multiple chains, each representing a sequence of alternating hash and reduction operations. Each chain is defined as:

- A starting plaintext x_0
- A sequence of alternating hash and reduction functions:

$$x_0 \xrightarrow{H} y_0 \xrightarrow{R_1} x_1 \xrightarrow{H} y_1 \xrightarrow{R_2} \cdots \xrightarrow{R_t} x_t$$

• Only the pair (x_0, x_t) is stored

The use of **different** reduction functions R_i at each step ensures that chain collisions (i.e., different inputs leading to the same endpoint) are minimized compared to traditional hash chains.

2.1.2. *Table Generation and Parameters*. The efficiency of rainbow tables depends on several parameters:

- Chain Length (t): Determines how many reduction steps are applied per chain. Longer chains reduce the total number of chains required but increase lookup time.
- Number of Chains (m): Affects the table's coverage of the password space. More chains improve coverage but increase memory usage.
- Reduction Functions $(R_1, R_2, ..., R_t)$: These functions map hash outputs back into plausible plaintexts. Custom reduction functions are often used to encode constraints like character sets and password lengths.
- **Password Alphabet and Length**: The complexity of the character set (e.g., lowercase, digits, symbols) and the length of passwords directly affect the size of the keyspace and the practicality of precomputation.
- Storage Requirements: Rainbow tables can be several gigabytes or more, depending on the chain length, character set, and target keyspace size.

The table generation process can be described by the following pseudocode:

```
for each x_0 in dictionary:
```

```
x = x_0
for i = 1 to t:
    y = H(x)
    x = R_i(y)
store (x_0, x_t)
```

To crack a hash, the attacker attempts to regenerate chains from the target hash using all possible reduction steps and matches the resulting endpoints against the stored x_t values.

2.1.3. Rainbow Table Lookup Process. To look up a key in a rainbow table, the following procedure is used: First, apply the reduction function R_{n-1} to the ciphertext and check if the result matches any endpoint in the table. If a match is found, the corresponding chain can be reconstructed using the starting point. If no match is found, the process continues by applying R_{n-2} followed by f_{n-1} to check if the key appears in the second-to-last column of the table. This process is repeated iteratively, applying R_{n-3} , f_{n-2} , f_{n-1} , and so on. The total number of calculations required is $\frac{t(t-1)}{2}$ [4].

2.1.4. *Limitations and Challenges.* Despite their efficiency, rainbow tables face several limitations:

- Salting: The use of salts in modern systems renders rainbow tables ineffective, as each password hash is unique even for identical passwords.
- **Coverage**: Even large tables only cover a fraction of the possible password space, especially when users create long or uncommon passwords.
- Memory vs. Speed Trade-offs: Choosing longer chains reduces storage but increases time complexity during lookup, creating a fundamental trade-off.

• Collision Chains: Though rainbow tables reduce collisions, chain merging can still occur, reducing effectiveness.

Rainbow tables remain a powerful method in cases where no salting is used, and where the password distribution is predictable or dictionary-based. However, their effectiveness diminishes against long, human-readable passwords and salted hash systems, motivating the need for smarter, more adaptive techniques. In our work, we do not consider password salting. Instead, we focus exclusively on evaluating and improving the effectiveness of rainbow table-based attacks against long, human-generated passwords.

2.2. Modeling Human Passwords. Zhang et al.[6] proposed an improved rainbow table attack designed to target long, human-readable passwords more effectively. Classic rainbow tables rely on fixed dictionaries and uniform reduction functions, which fail to cover the irregular patterns commonly found in passwords created by real users. To address this, they proposed an improved attack strategy based on the construction of a *smart dictionary* and the application of human-like *transformation rules*.

The smart dictionary is not static but is generated by composing high-frequency words and substrings found in leaked password datasets. This composition method allows the dictionary to include meaningful combinations such as concatenated words or syllables that are likely to appear in longer passwords. Instead of attempting to cover the entire keyspace, the dictionary focuses on components that reflect common password behaviors, such as using names, common terms like "admin" or "love," and frequently reused sequences.

Building on this dictionary, they introduce transformation rules to simulate realistic modifications applied by users. These include capitalizing the first letter of a word, appending digits or years to the end, substituting characters with leetspeak alternatives (e.g., replacing "o" with "0" or "e" with "3"), and occasionally inserting symbols. By applying these transformations systematically, the method generates a diverse set of password candidates that mirror real-world usage without expanding the search space excessively.

To evaluate the effectiveness of their improved rainbow table, they conducted an experiment targeting SHA1 hash values. They generated a rainbow table with a scale of $m \times t = 100,000 \times 10,000 = 10^9$. In the attack phase, they attempted to crack 100 randomly selected SHA1 hashes, each corresponding to a plaintext password with the same composition pattern. The cracking results show that their method successfully recovered 83 out of the 100 passwords, yielding a success rate of 83%.

This demonstrates that their smart dictionary and transformation-rule-based approach is capable of achieving high recovery rates, even for long, humanstructured passwords, when the password generation pattern is known or predictable. The resulting rainbow tables are more space-efficient and more effective at recovering complex, human-readable passwords, validating the idea that aligning table construction with user behavior yields substantial practical benefits. 2.3. Quantum Search Algorithms. In our hybrid classical-quantum password cracking framework, quantum search algorithms play a critical role during the lookup phase. We employ quantum search techniques to accelerate the lookup process. Specifically, Grover's algorithm and its variants enable us to search through the bucket with quadratic speedup, reducing the search complexity from O(B) to $O(\sqrt{B})$, where B is the size of the bucket.

2.3.1. Grover's Algorithm. Grover's original algorithm [2] addresses the problem of finding a unique target item in an unstructured database. To explore how this algorithm works, consider a database of size $N = 2^n$, and define a Boolean function $f(x) : \{0,1\}^n \to \{0,1\}$, where each element $x \in \{0,1\}^n$. The function returns f(x) = 1 when $x = \tau$ corresponds to the correct solution, and f(x) = 0otherwise. The quantum state is expressed as a basis vector $|x\rangle$, where x = $1, 2, 3, \ldots, N$, and $|\tau\rangle$ denotes the solution state. Grover's algorithm aims to amplify the amplitude of $|\tau\rangle$ so it can be found with high probability.

The procedure of Grover's algorithm can be divided into the following steps: **Step 1:** Initialize a quantum register of n qubits in the state $|0\rangle^{\otimes n}$:

$$|\varphi_0\rangle = |0\rangle^{\otimes n} \,. \tag{2.1}$$

Step 2: Apply the Hadamard transform to all qubits to create a uniform superposition state with equal amplitude:

$$|\varphi\rangle = H^{\otimes n} |\varphi_0\rangle = H^{\otimes n} |0\rangle^{\otimes n} = \frac{1}{\sqrt{2^n}} \sum_{x \in \{0,1\}^n} |x\rangle.$$
(2.2)

Step 3: Perform the Oracle operator $O_G = I^{\otimes n} - 2|\tau\rangle\langle\tau|$ to mark the solution by flipping the phase of the target state: $|x\rangle \rightarrow (-1)^{f(x)} |x\rangle$. Next, apply the diffusion operator $D_G = 2|\varphi\rangle\langle\varphi| - I^{\otimes n}$ to increase the likelihood of measuring the target state. The combined Grover operator is defined as:

$$G = D_G O_G = -(I^{\otimes n} - 2|\varphi\rangle\langle\varphi|)(I^{\otimes n} - 2|\tau\rangle\langle\tau|).$$
(2.3)

The Grover operator G is repeatedly applied to amplify the amplitude of the solution state. After k iterations, the state becomes:

$$G^{k} |\varphi\rangle = \cos((2k+1)\theta) |\tau'\rangle + \sin((2k+1)\theta) |\tau\rangle, \qquad (2.4)$$

where $|\tau\rangle$ is the target state and $|\tau'\rangle$ represents a superposition of the non-target states, where

$$|\tau'\rangle = \frac{1}{\sqrt{2^n - 1}} \sum_{x \neq \tau} |x\rangle \tag{2.5}$$

Therefore, the probability of measuring the correct result is:

$$P = \sin^2((2k+1)\theta).$$
 (2.6)

When $(2k+1)\theta$ approaches $\frac{\pi}{2}$, i.e., $k \approx \frac{\pi}{4\theta} - \frac{1}{2}$, the success probability becomes close to 1. Although $(2k+1)\theta$ may not exactly reach $\frac{\pi}{2}$, the highest probability $P_{max} \approx 1$ can still be obtained. It has also been shown that Grover's algorithm

cannot find the target with certainty in fewer than about $O(\sqrt{N})$ steps, and thus offers a quadratic speedup over classical search algorithms, which require on average O(N) time.

2.3.2. Modified Grover's Algorithm. To overcome certain limitations of the original Grover algorithm, Long [3] introduced a modified version based on phasematching theory. This approach leads to a quantum search method that can achieve a theoretical success probability of 100%. Unlike Grover's original method, Long's algorithm utilizes a phase shift instead of two phase inversions and ensures equal phase rotation angles. This change aligns with the phasematching requirement for a uniform superposition state. As a result, after J + 1iterations, the algorithm guarantees successful detection of the target state.

The modified version of Grover's algorithm proceeds with the following steps: **Step 1:** Similar to Grover's algorithm, initialize an *n*-qubit quantum register in the $|0\rangle^{\otimes n}$ state:

$$|\varphi_0\rangle = |0\rangle^{\otimes n} \,. \tag{2.7}$$

Step 2: Apply Hadamard gates to each qubit to transform the initial state into a uniform superposition:

$$|\varphi\rangle = H^{\otimes n} |\varphi_0\rangle = H^{\otimes n} |0\rangle^{\otimes n} = \frac{1}{\sqrt{2^n}} \sum_{x \in \{0,1\}^n} |x\rangle.$$
(2.8)

Step 3: Define an iteration operator $L = -D_L O_L$, where the oracle and diffusion operators are adjusted using phase shifts. The oracle operator is defined as:

$$O_L = I^{\otimes n} + (e^{i\phi} - 1)|\tau\rangle\langle\tau|,$$

and the diffusion operator is:

$$D_L = I^{\otimes n} + (e^{i\phi} - 1)|\varphi\rangle\langle\varphi|,$$

To satisfy the phase-matching condition, the phase rotation angles are chosen to be equal, and ϕ is set as:

$$\phi = 2 \arcsin\left(\frac{\sin\left(\frac{\pi}{4J+6}\right)}{\sin\theta}\right),\tag{2.9}$$

where J and θ are determined as follows:

$$J \ge J_{\min} = \left\lfloor \frac{\frac{\pi}{2} - \theta}{2\theta} \right\rfloor, \qquad (2.10)$$

$$\theta = \arcsin\left(\sqrt{\frac{1}{N}}\right),\tag{2.11}$$

with $N = 2^n$. Here, $\lfloor \cdot \rfloor$ denotes the floor function, giving the largest integer less than or equal to its argument. J can be selected as any integer equal to or greater than J_{\min} . By applying the *L* operator for J + 1 iterations, the target state will be measured with a success probability of 100%.

2.3.3. Distributed Exact Grover's Algorithm. The Distributed Exact Grover's Algorithm (DEGA) [7] partitions the original *n*-qubit search problem into $\lfloor n/2 \rfloor$ smaller subfunctions $\{g_i\}_{i=0}^{\lfloor n/2 \rfloor - 1}$. Each subfunction g_i is derived from the target Boolean function f(x) by strategically fixing groups of input bits: For $i \in \{0, 1, ..., \lfloor n/2 \rfloor - 2\}$:

- Select 2*i* first bits and (n 2(i + 1)) last bits of x as fixed parameters.
- Generate 2^{n-2} subfunctions $f_{i,j}: \{0,1\}^2 \to \{0,1\}$ where:

$$f_{i,j}(m_i) = f(y_{j,0} \cdots y_{j,2i-1} \ m_i \ y_{j,2i} \cdots y_{j,n-3})$$

Here, $m_i \in \{0, 1\}^2$ is the variable input and y_j enumerates all (n-2)-bit configurations.

• Define g_i as:

$$g_i(m_i) = OR\left(f_{i,0}(m_i), f_{i,1}(m_i), \dots, f_{i,2^{n-2}-1}(m_i)\right)$$

Besides,

$$OR(x) = \begin{cases} 1, & |x| \ge 1\\ 0, & |x| = 0 \end{cases}$$

where |x| denotes the Hamming weight of x.

Final Subfunction $(i = \lfloor n/2 \rfloor - 1)$:

• Fix the first 2i bits of x and consider the remaining (n-2i) bits as variable input m_i .

$$f_{i,j}(m_i) = f(y_{j,0} \cdots y_{j,2i-1} m_i)$$

• The subfunction dimension depends on parity:

$$n - 2i = \begin{cases} 2 & \text{if } n \text{ even} \\ 3 & \text{if } n \text{ odd} \end{cases}$$

• Construct g_i as:

$$g_i(m_i) = OR\left(f_{i,0}(m_i), f_{i,1}(m_i), ..., f_{i,2^{2i}-1}(m_i)\right)$$

This partitioning ensures that the target state τ can be reconstructed exactly from the solutions of the subfunctions, with each g_i isolating a distinct segment of τ .

Up to this point, we have effectively produced a total of $\lfloor n/2 \rfloor$ subfunctions $g_i(m_i)$ based on the initial function f(x) and the parameter n, where $i \in \{0, 1, \dots, \lfloor n/2 \rfloor - 1\}$. We also make the assumption that constructing the Oracle for each subfunction is straightforward. This means we can access $\lfloor n/2 \rfloor - 1$ Oracles of the form

$$U_{g_i(x)} : |x\rangle \to (-1)^{g_i(x)} |x\rangle, \qquad (2.12)$$

where $x \in \{0, 1\}^2$, $i \in \{0, 1, \dots, \lfloor n/2 \rfloor - 2\}$, and τ_i represents the target string of $g_i(x)$ satisfying $g_i(\tau_i) = 1$.

For the remaining subfunctions $g_i : \{0, 1\}^{n-2i} \to \{0, 1\}$, we first check whether n is even or odd. If n is even, we can similarly define the Oracle as in 2.12, where $i = \lfloor n/2 \rfloor - 1$. However, if n is odd, we instead introduce a modified Oracle

$$R_{g_i(x)} : |x\rangle \to e^{i\phi \cdot g_i(x)} |x\rangle, \qquad (2.13)$$

where $x \in \{0, 1\}^3$, $i = \lfloor n/2 \rfloor - 1$, τ_i is the target string of $g_i(x)$ such that $g_i(\tau_i) = 1$, $\phi = 2 \arcsin\left(\sin\left(\frac{\pi}{4J+6}\right) / \sin\theta\right)$, $J = \lfloor (\pi/2-\theta)/(2\theta) \rfloor$, and $\theta = \arcsin\left(\sqrt{1/2^3}\right)$. The procedure for the distributed exact Grover's algorithm is as follows:

- (1) **Initialization:** Prepare an *n*-qubit system in the state $|0\rangle^{\otimes n}$.
- (2) **Superposition:** Apply Hadamard gates $H^{\otimes n}$ to all qubits, creating a uniform superposition over all possible states:

$$|\psi\rangle = \frac{1}{\sqrt{2^n}} \sum_{x \in \{0,1\}^n} |x\rangle.$$

- (3) **Iterative Grover Operations:** For each subfunction $g_i(x)$, perform the following steps:
 - (a) Let i = 0.
 - (b) Apply the Grover operator G_i once, defined as:

$$G_i = -H^{\otimes 2} U_0 H^{\otimes 2} U_{g_i(x)},$$

where

$$U_0 = I^{\otimes 2} - 2(|0\rangle\langle 0|)^{\otimes 2}, \quad U_{g_i(x)} = I^{\otimes 2} - 2|\tau_i\rangle\langle \tau_i|$$

The operators U_0 and $U_{g_i(x)}$ act on the (2*i*)-th and (2*i*+1)-th qubits.

- (c) Increment i by 1.
- (d) Repeat the Step (b) to Step (c) until $i = \lfloor n/2 \rfloor 1$.
- (4) **Parity Check:** Determine whether n is even or odd.
- (5) Final Step for Even n: If n is even, apply the Grover operator G_i once more, as described in Step 4, to the remaining pair of qubits.
- (6) Final Step for Odd n: If n is odd, apply the operator L_i twice, where:

$$L_i = -H^{\otimes 3} R_0 H^{\otimes 3} R_{g_i(x)},$$

where

$$R_0 = I^{\otimes 3} + (e^{i\phi} - 1)(|0\rangle\langle 0|)^{\otimes 3}, \quad R_{g_i(x)} = I^{\otimes 3} + (e^{i\phi} - 1)|\tau_i\rangle\langle \tau_i|$$

Here, R_0 and $R_{q_i(x)}$ act on the (2*i*)-th, (2*i*+1)-th, and (2*i*+2)-th qubits.

(7) **Measurement:** Measure each qubit in the computational basis to obtain the target string τ .

To verify the correctness of the Distributed Exact Grover's Algorithm (DEGA), it suffices to show that Algorithm 3 yields the target index string $\tau \in \{0, 1\}^n$ exactly [7].

3. Methodology

Our methodology follows the approach developed by [6], who demonstrated that human-chosen passwords exhibit predictable patterns despite length requirements. Their key insight identified common constructions using lexical words, numeric sequences, and keyboard patterns in password creation. They call these password components as dictionary generators.

3.1. **Dictionary Generators.** We implement their dictionary generator framework to build optimized rainbow tables for password recovery. This approach allows efficient processing of long passwords while accounting for human memorability patterns. To ensure high occurrence probability, we systematically collect generators through:

- (1) Statistical analysis of leaked password datasets
- (2) Markov model-generated strings capturing probabilistic character sequences
- (3) Fundamental linguistic elements specific to target user populations

The structural arrangement of these components follows identifiable *composition patterns*. For instance, pattern "WNS" denotes:

- W: Word component (e.g., "pass")
- N: Numeric segment (e.g., "1234")
- S: Special symbols (e.g., "\$\$")

3.2. **Transform Rules.** The framework supports configurable transformation rules that modify dictionary generators to match common password variations. For instance:

- Case Shifting (e.g., "pass" \rightarrow "Pass")
- Special Substitution (e.g., "E" \rightarrow "3")
- Entire Reversal (e.g., "well" \rightarrow "llew")

We can define many more transformation rules to enable advanced control of dictionary generation.

3.3. Improved Rainbow Table Generation. To achieve a high success rate, a very large password dictionary is typically required, which raises storage challenges. Borrowing the concept of rainbow tables can help optimize storage, but this requires redefining the core functions of rainbow table computation under the constraints of a given set of generators.

There is essential function called *reduction function* that maps a hash value back to a plaintext value, denoted as $R: H \to P$.

In practical implementations, the reduction function R(.) is often decomposed into two steps for efficiency:

- HashToIndex(.): Converts a hash value to an index or intermediate representation.
- IndexToPlain(.): Maps the index to a valid plaintext within the desired domain.

The HashToIndex() function follows the almost same design is outlined in Algorithm 1. The IndexToPlain() function is outlined in Algorithm 2.

9

Algorithm 1 HashToIndex

Require: Hash H, total plaintext candidates $N = |\mathcal{G}_1| \times |\mathcal{G}_2| \times \cdots \times |\mathcal{G}_k|$ **Ensure:** Index $i \in \{0, 1, \dots, N-1\}$ 1: $H_{\text{int}} \leftarrow \text{BinaryToInteger}(H)$ \triangleright Convert hash to integer 2: $i \leftarrow H_{\text{int}} \mod N$ \triangleright Map to plaintext space size 3: **return** i

Algorithm 2 IndexToPlain

Require: Index *i*, generator set $\mathcal{G} = \{G_1, G_2, \dots, G_k\}$, composition pattern *P*, transform rules \mathcal{R} **Ensure:** Target plaintext T1: Initialize empty plaintext T2: for each generator type $G_i \in P$ do \triangleright Iterate by pattern order (e.g., "WNS") $T_{\text{space}} \leftarrow |G_j|$ \triangleright Size of generator subset (e.g., $|G_{words}| = 399$) 3: $n \leftarrow \text{ComputeExtensionRatio}(\mathcal{R}, G_i)$ \triangleright e.g., n = 2 if \mathcal{R} includes case 4: shifting $T_{\text{ext}} \leftarrow T_{\text{space}} \times n$ 5: subindex $\leftarrow i \mod T_{\text{ext}}$ \triangleright Local index within extended generator space 6: $g_{\text{base}} \leftarrow G_j[\text{subindex mod } T_{\text{space}}]$ \triangleright Select base generator 7: $g_{\text{target}} \leftarrow \text{ApplyTransform}(g_{\text{base}}, \mathcal{R})$ \triangleright Apply rules (e.g., "pass" \rightarrow 8: "P@ss") $T \leftarrow T \parallel g_{\text{target}}$ 9: \triangleright Append to plaintext 10: **end for** 11: return T

Now we can start to generate our rainbow table is outlined in Algorithm 3.

Algorithm 3 Rainbow Table Generation

Require: Hash function h , generator types \mathcal{G} , comp	position pattern P , transform
$\text{rules} \; \mathcal{R}$	
Ensure: Rainbow table \mathcal{T}	
1: for each chain do	
2: $S \leftarrow \text{RandomStartIndex}()$	
3: for t iterations do	$\triangleright t = \text{chain length}$
4: $T \leftarrow \text{IndexToPlain}(S, \mathcal{G}, P, \mathcal{R})$	\triangleright Use Algorithm 2
5: $H \leftarrow h(T)$	
6: $S \leftarrow \text{HashToIndex}(H)$	\triangleright Use Algorithm 1
7: end for	
8: Store $(S_{\text{start}}, S_{\text{end}})$ in \mathcal{T}	
9: end for	
10: return \mathcal{T}	

3.4. Bucket Creation. Lee et al. [5] proposed a bucket-based approach to improve search efficiency by grouping hashes into predefined buckets. This reduces

the search space for Grover's Algorithm, optimizing performance by focusing on smaller subsets within the rainbow table.

The plaintext is hashed using a simplified method, converting it into a fixedlength integer. These integers are then distributed into buckets based on their value ranges. Each bucket holds a specific subset of values, and new buckets are created dynamically as needed.

We assume the hash function produces a k-bit output, where k is chosen to be large enough to provide sufficient distinction between endpoints, yet small enough to limit the search space and enable efficient distribution into a practical number of buckets. Bucket Creation is outlined in Algorithm 4.

Algorithm 4 Bucket Creation	
Require: Plaintext end, k-bit hash function k_bit_	hash
Ensure: Updated buckets structure	
1: $end_hashed \leftarrow k_bit_hash(end)$	
2: $bucket_key \leftarrow \lfloor end_hashed/k \rfloor$	$\triangleright \operatorname{Key} \in \{0, \dots, \lceil 2^k/k \rceil - 1\}$
3: if $bucket_key \notin buckets$ then	
4: $buckets[bucket_key] \leftarrow empty list$	
5: end if	
6: $buckets[bucket_key]$.append $(end_hashed \mod k)$	$\triangleright \text{ Offset} \in \{0, \dots, k-1\}$
· · · · · ·	<u>_</u>

3.5. Rainbow Table Search Using DEGA. In a classical rainbow table, the hash is reduced to a plaintext, and linear search is conducted on a list of plaintexts at the end of rainbow table chains. In our work, we reduce the hash to a plaintext, using 1 and 2 then proceed to search for it in the buckets. A classical linear search is performed to verify that the bucket key of target plaintext exists. A DEGA is then used to search for the specific target within the bucket.

If the bucket key does not exist in the bucket list, the procedure skips the quantum search and the subsequent linear search, moving directly to the previous chain, thus saving time. If the bucket key exist in the bucket then we use DEGA, if the result is found, a linear search is performed to locate the corresponding hash and reconstruct the chain to retrieve the original plaintext. If the result is not found, the process continues with the previous chain. This continues until all chains have been examined. If the hash is not found in any of the chains, the method concludes that the hash is not present in the rainbow table. Rainbow Table Search Using DEGA is outlined in Algorithm 5.

Algorithm 5 Rainbow Table Search with Distributed Exact Grover Search

Require:

- Target hash value: H_{target} (to recover plaintext for)
- Rainbow table: \mathcal{T} with:
 - Start points: $\mathcal{T}_{start} = [plaintext_1, \dots, plaintext_n]$
 - End hashes: $\mathcal{T}_{\text{end}\ \text{hashed}} = [h_1, \dots, h_n]$ (precomputed k-bit hashes)
- Buckets structure: \mathcal{B} (from Algorithm 4)
- k-bit hash function: k_bit_hash
- Full hash function: hash

Ensure:

```
- Recovered plaintext P matching H_{\text{target}}, or None if not found
 1: H \leftarrow H_{\text{target}}
 2: for i \leftarrow 1 to max_chain_length do
                                                                     \triangleright Iterate over possible chain positions
           h \leftarrow H
 3:
           for j \leftarrow 0 to i - 1 do
 4:
                 P \leftarrow \text{IndexToPlain}(\text{HashToIndex}(h), \mathcal{G}, P_{\text{pattern}}, \mathcal{R})
 5:
                 if j < i - 1 then
 6:
                       h \leftarrow \text{hash}(P)
 7:
                 end if
 8:
           end for
 9:
           h_k \leftarrow k\_bit\_hash(P)
10:
           bucket_key \leftarrow h_k \div k
11:
           if bucket_key \notin \mathcal{B} then
12:
                 continue
13:
           end if
14:
           lookup \leftarrow h_k \mod k
15:
           result \leftarrow DistributedExactGroverSearch(\mathcal{B}[bucket_key], lookup)
16:
           if result = True then
17:
                 \operatorname{idx} \leftarrow \operatorname{index} \operatorname{of} h_k \operatorname{in} \mathcal{T}_{\operatorname{end}-\operatorname{hashed}}
18:
                 if P \neq \mathcal{T}_{end}[idx] then
19:
                       continue
20:
                 end if
21:
                 P_{\text{candidate}} \leftarrow \mathcal{T}_{\text{start}}[\text{idx}]
22:
                 h_{\text{candidate}} \leftarrow \text{hash}(P_{\text{candidate}})
23:
                 for m \leftarrow 1 to max_chain_length -i do
                                                                                                          \triangleright Rebuild chain
24:
                       P_{\text{candidate}} \leftarrow \text{IndexToPlain}(\text{HashToIndex}(h_{\text{candidate}}), \mathcal{G}, P_{\text{pattern}}, \mathcal{R})
25:
                       h_{\text{candidate}} \leftarrow \text{hash}(P_{\text{candidate}})
26:
                       if h_{\text{candidate}} = H_{\text{target}} then
27:
                            return P_{\text{candidate}}
28:
29:
                       end if
30:
                 end for
           end if
31:
32: end for
33: return None
```

4. Results

In the remainder of this section, we focus on the quantum component of our proposed attack. Specifically, we analyze the behavior and performance of the quantum search phase, with an emphasis on noise resilience, circuit depth, and success probability across different Grover variants.

4.1. Impact of Depolarization Channel Noise on Grover Variants. To analyze the robustness of Grover-based search methods in noisy quantum environments, we evaluate their performance under a depolarizing channel noise model. The depolarization noise channel is a quantum error model where a qubit has probability p of becoming randomized and probability 1 - p of remaining unchanged. For a *d*-dimensional system, it mixes the input state ρ with the maximally mixed state $\frac{I}{d}$:

$$\Delta_p(\rho) = (1-p)\rho + p\frac{I}{d}.$$

Figure 1 presents a comparative study of three algorithms—Original Grover, Modified Grover, and the Distributed Exact Grover Algorithm (DEGA)—when searching within a bucket of size 16.

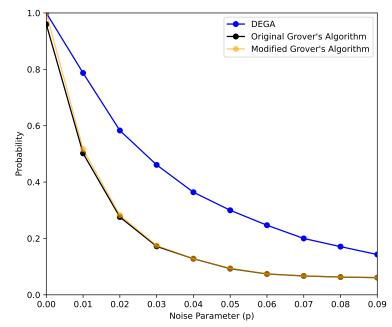


FIGURE 1. Probability of obtaining target $\tau = 0011$ by Original Grover, Modified Grover, and DEGA under depolarization noise.

4.2. Circuit Depth Analysis. We compare the circuit depths of three Grover search variants: Original Grover's algorithm, Modified Grover's Algorithm, and Distributed Exact Grover Algorithm (DEGA). The theoretical depths are derived as follows:

$$\operatorname{depth}_{\operatorname{orig}}(n) = 1 + 8 \left\lfloor \frac{\pi}{4} \sqrt{2^n} \right\rfloor$$
(4.1)

$$depth_{mod}(n) = 9 + 8 \left[\frac{\pi}{4} \sqrt{2^n} - \frac{1}{2} \right]$$
 (4.2)

$$depth_{DEGA}(n) = \begin{cases} 9, & n \text{ even} \\ 17, & n \text{ odd} \end{cases}$$
(4.3)

Figure 2 shows the circuit depths for $n \in \{2, 3, 4, 5\}$ qubits.

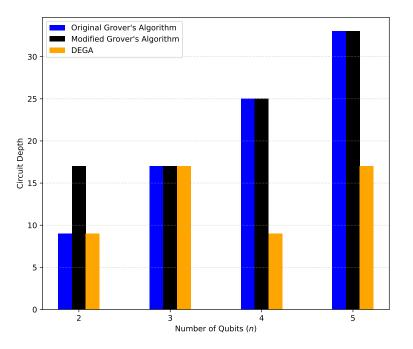


FIGURE 2. Circuit depth comparison of Grover, Modified Grover, and DEGA as bucket size increases.

4.3. Success Probability and Exactness. Figure 3 compares the success probabilities of DEGA, Original Grover's Algorithm, and Modified Grover's Algorithm for 2-5 qubits.

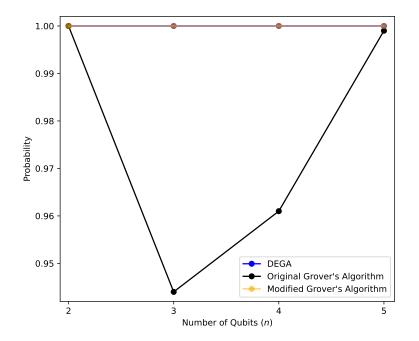


FIGURE 3. Probability of obtaining $\tau = 11,001,1100,01011$ for Grover variants. DEGA and Modified Grover show improved exactness compared to the original.

5. Code Availability

We provide the implementation of the Distributed Exact Grover Algorithm used in our quantum search phase, developed using the PennyLane framework [1]. The code includes simulations under both ideal and noisy conditions to evaluate the impact on success probability. The source code is available at: https:// github.com/w0h4w4d4li/distributed-exact-grover-algorithm

6. CONCLUSION

In this work, we introduced a classical–quantum hybrid approach for password recovery that effectively addresses the challenges posed by long, human-generated passwords. By constructing structured rainbow tables using dictionary-based generation and transformation rules, we more accurately reflect real-world password patterns. These tables are efficiently organized into buckets, enabling faster and more scalable search operations.

To enhance quantum search within each bucket, we employed a distributed exact variant of Grover's algorithm, which offers deterministic success and lower circuit depth. This design not only reduces overall quantum resource requirements but also improves resilience against noise in near-term quantum devices. Our results demonstrate that integrating structured rainbow tables with optimized quantum search significantly enhances the efficiency and practicality of password recovery in both classical and quantum contexts.

References

- [1] Ville Bergholm, Josh Izaac, Maria Schuld, Christian Gogolin, Shahnawaz Ahmed, Vishnu Ajith, M Sohaib Alam, Guillermo Alonso-Linaje, B AkashNarayanan, Ali Asadi, et al. Pennylane: Automatic differentiation of hybrid quantum-classical computations. arXiv preprint arXiv:1811.04968, 2018.
- [2] Lov K Grover. A fast quantum mechanical algorithm for database search. In Proceedings of the twenty-eighth annual ACM symposium on Theory of computing, pages 212–219, 1996.
- [3] Gui-Lu Long. Grover algorithm with zero theoretical failure rate. *Physical Review A*, 64(2):022307, 2001.
- [4] Philippe Oechslin. Making a faster cryptanalytic time-memory trade-off. In Annual International Cryptology Conference, pages 617–630. Springer, 2003.
- [5] Lee Jun Quan, Tan Jia Ye, Goh Geok Ling, and Vivek Balachandran. Qiris: Quantum implementation of rainbow table attacks. In *International Conference on Information Systems* Security, pages 213–222. Springer, 2024.
- [6] Lijun Zhang, Cheng Tan, and Fei Yu. An improved rainbow table attack for long passwords. Proceedia Computer Science, 107:47–52, 2017.
- [7] Xu Zhou, Daowen Qiu, and Le Luo. Distributed exact grover's algorithm. Frontiers of Physics, 18(5):51305, 2023.

¹ SCHOOL OF ENGINEERING SCIENCES, COLLEGE OF ENGINEERING, UNIVERSITY OF TEHRAN *Email address*: khajeian@ut.ac.ir