Finite Temperature Time-Dependent Effective Theory for the Phase Field in 2D *d*-wave and *s*-wave Superconductor

S.G. Sharapov^{*} and H. $Beck^{\dagger}$

Institut de Physique, Université de Neuchâtel, 2000 Neuchâtel, Switzerland

V.M. Loktev[‡]

Bogolyubov Institute for Theoretical Physics, Metrologicheskaya Str. 14-b, Kiev, 03143, Ukraine

(Dated: December 29, 2000)

We derive finite temperature time-dependent effective actions for the phase of the pairing field, which are appropriate for a 2D electron system with both non-retarded d- and s-wave attraction. As for s-wave pairing the d-wave effective action contains terms with Landau damping, but their structure appears to be different from the s-wave case due to the fact that the Landau damping is determined by the quasiparticle group velocity \mathbf{v}_g , which for d-wave pairing does not have the same direction as the non-interacting Fermi velocity \mathbf{v}_F . We show that for d-wave pairing the Landau terms have a linear low temperature dependence and in contrast to the s-wave case are important for all finite temperatures. A possible experimental observation of the phase excitations is discussed.

PACS numbers: 74.20.Fg, 74.20.De, 74.72.-h, 11.10.Wx

I. INTRODUCTION

The microscopic derivation of the effective time-dependent Ginzburg-Landau (GL) theory continues to attract attention since an early paper by Abrahams and Tsuneto [1]. Whereas the static GL potential was derived [2] from the microscopic BCS theory soon after its introduction, the time-dependent GL theory is still a subject of interest (see [3, 4] for a review on the problem's history). One of the reasons for this is the presence of Landau damping terms in the effective action. For s-wave superconductivity these terms are singular at the origin of energy-momentum space, and consequently they cannot be expanded as a Taylor series about the origin. In other words, these terms do not have a well-defined expansion in terms of space and time derivatives of the ordering field and therefore they cannot be represented as a part of a local Lagrangian. We recall that at T = 0 and for the static (time-independent) case the Landau damping vanishes, so that either at T = 0 one still has a local well-defined time-dependent GL theory or for $T \neq 0$ the familiar static GL theory exists. It is known, however, that for s-wave superconductivity even though the Landau terms do exist, they appear to be small compared to the main terms of the effective action in the large temperature region $0 < T \lesssim 0.6T_c$ [4], where T_c is the superconducting transition temperature. This is evidently related to the fact that only thermally excited quasiparticles contribute to the Landau damping. The number of such quasiparticles at low temperatures appears to be a small fraction of the total charge carriers number in the s-wave superconductor due to the nonzero superconducting gap Δ_s which opens over all directions on the Fermi surface.

For a d-wave superconductor there are four points (nodes) where the superconducting gap $\Delta_d(\mathbf{k})$ becomes zero on the Fermi surface. The presence of the nodes increases significantly the number of the thermally excited quasiparticles at given temperature T comparing to the s-wave case. Therefore one can expect that the Landau damping should be stronger for superconductors with a d-wave gap which is commonly accepted to be the case of high-temperature superconductors (HTSC) [5]. Moreover, it is believed that at temperatures $T \ll T_c$, these quasiparticles are reasonably well described by the Landau quasiparticles, even though such an approach fails in these materials at higher energies [6]. This is the reason why one can hope that a generalization of the BCS-like approach [4] for the 2D d-wave superconductivity may be relevant to the description of the low-temperature time-dependent GL theory in HTSC.

In this work we derive such a theory from a microscopical model with *d*-wave pairing extending the approach of [4] developed for *s*-wave superconductivity. As known from [1] the physical origin of the Landau damping is a conversion of the thermally excited quasiparticles ("normal" fluid) with group velocity \mathbf{v}_g into the excitations of phase (or θ -) quantums. Such conversion occurs only if the Čerenkov condition, $\Omega = \mathbf{v}_g \mathbf{K}$ for the energy Ω and momentum \mathbf{K} of

^{*}On leave of absence from Bogolyubov Institute for Theoretical Physics, Kiev, Ukraine; Electronic address: Sergei.Sharapov@unine.ch

[†]Electronic address: Hans.Beck@unine.ch

[‡]Electronic address: vloktev@bitp.kiev.ua

the θ -excitation is satisfied. This phenomenon in superconductivity is also called Landau damping since its equivalent in the plasma theory was originally obtained by Landau (see e.g. [7]).

As we will see below, the main physical difference between the s- and d-wave cases is related to the fact that for dwave superconductivity the direction of the quasiparticle group velocity $\mathbf{v}_g(\mathbf{k}) \equiv \partial E(\mathbf{k})/\partial \mathbf{k}$ ($E(\mathbf{k})$ is the quasiparticle dispersion law) does not coincide with the Fermi velocity \mathbf{v}_F [6, 8] and a gap velocity $\mathbf{v}_{\Delta} \equiv \partial \Delta_d(\mathbf{k})/\partial \mathbf{k}$ also enters into the Čerenkov condition along with \mathbf{v}_F . As we will show the intensity of the Landau damping has a linear temperature dependence at low T with a coefficient expressed in terms of the anisotropy $\alpha_D \equiv v_F/v_{\Delta}$ of the Dirac spectrum $E(\mathbf{k}) = \sqrt{v_F^2 k_1^2 + v_{\Delta}^2 k_2^2}$. Here k_1 (k_2) are the projections of the quasiparticle momentum on the directions perpendicular (parallel) to the Fermi surface. The parameters v_F , v_{Δ} and α_D proved to be very convenient both in the theory, for example, of the transport phenomena [6], ultrasonic attenuation [8] in d-wave superconductors and for the analysis of various experiments [9].

To emphasize the difference between the Landau damping for s- and d-wave pairing, we also derive for the comparison the corresponding terms for a 2D s-wave superconductor. In addition we compare 2D expressions obtained here the 3D s-wave case studied in [4]. We also mention a recent paper [10] where the effective action for the phase mode in the d-wave superconductor was obtained using the cumulant expansion. The Landau terms were neglected in [10], but the effect of Coulomb interaction was taken into account.

A brief overview of the paper is as as follows: In Section II we present our model and write down the partition function using a bilocal Hubbard-Stratonovich field. In Section III, we introduce the modulus-phase variables and represent the effective "phase only" action as an infinite series. It appears that the low-energy phase dynamics is contained in the first two terms which are evaluated, respectively, in Sections IV and V. The effective Lagrangians for the *d*- and *s*-wave cases without the Landau damping are discussed in Section VI. In Section VII we derive the damping terms and in detail compare *d*- and *s*-wave cases. The approximate forms of the effective action and θ - propagator are considered in Section VIII. Section IX presents our conclusions and comments on a possible experimental observation of the phase excitations.

II. MODEL

Let us consider the following action

$$S = -\int_{0}^{\beta} d\tau \left[d^{2}r\psi_{\sigma}^{\dagger}(\tau, \mathbf{r})\partial_{\tau}\psi_{\sigma}(\tau, \mathbf{r}) + H(\tau) \right], \qquad \beta \equiv \frac{1}{T}, \qquad (1)$$

where the Hamiltonian $H(\tau)$ is

$$H(\tau) = \sum_{\sigma} \int d^2 r \psi_{\sigma}^{\dagger}(\tau, \mathbf{r}) [\varepsilon(-i\nabla) - \mu] \psi_{\sigma}(\tau, \mathbf{r}) - \frac{1}{2} \sum_{\sigma} \int d^2 r_1 \int d^2 r_2 \psi_{\sigma}^{\dagger}(\tau, \mathbf{r}_2) \psi_{\bar{\sigma}}^{\dagger}(\tau, \mathbf{r}_1) V(\mathbf{r}_1; \mathbf{r}_2) \psi_{\bar{\sigma}}(\tau, \mathbf{r}_1) \psi_{\sigma}(\tau, \mathbf{r}_2) .$$

$$(2)$$

Here $\psi_{\sigma}(\tau, \mathbf{r})$ is a fermion field with the spin $\sigma = \uparrow, \downarrow, \bar{\sigma} \equiv -\sigma, \tau$ is the imaginary time and $V(\mathbf{r}_1; \mathbf{r}_2)$ is an attractive potential. For the sake of the simplicity we consider the dispersion law, $\varepsilon(\mathbf{k}) = -2t(\cos k_x a + \cos k_y a)$ for a model on a square lattice with the constant a including the nearest-neighbor hopping t only. This, however, is not an essential restriction because the final results for the d-wave case will be formulated in terms of the non-interacting Fermi velocity $\mathbf{v}_F \equiv \partial \varepsilon(\mathbf{k})/\partial \mathbf{k}|_{\mathbf{k}=\mathbf{k}_F}$ and the gap velocity \mathbf{v}_{Δ} defined in the Introduction.

The bilocal Hubbard-Stratonovich fields $\Phi(\tau, \mathbf{r}_1; \mathbf{r}_2)$ and $\Phi^{\dagger}(\tau, \mathbf{r}_1; \mathbf{r}_2)$ (see e.g. [12]) can be utilized to study the model (1), (2)

$$\exp\left[\int_{0}^{\beta} d\tau \int d^{2}r_{1} \int d^{2}r_{2}\psi_{\uparrow}^{\dagger}(\tau,\mathbf{r}_{2})\psi_{\downarrow}^{\dagger}(\tau,\mathbf{r}_{1})V(\mathbf{r}_{1};\mathbf{r}_{2})\psi_{\downarrow}(\tau,\mathbf{r}_{1})\psi_{\uparrow}(\tau,\mathbf{r}_{2})\right]$$

$$=\int \mathcal{D}\Phi^{\dagger}(\tau,\mathbf{r}_{1};\mathbf{r}_{2})\mathcal{D}\Phi(\tau,\mathbf{r}_{1};\mathbf{r}_{2})\exp\left[-\int_{0}^{\beta} d\tau \int d^{2}r_{1} \int d^{2}r_{2}\frac{1}{V(\mathbf{r}_{1};\mathbf{r}_{2})}|\Phi(\tau,\mathbf{r}_{1};\mathbf{r}_{2})|^{2} + \int_{0}^{\beta} d\tau \int d^{2}r_{1} \int d^{2}r_{2}(\Phi^{\dagger}(\tau,\mathbf{r}_{1};\mathbf{r}_{2})\psi_{\downarrow}(\tau,\mathbf{r}_{1})\psi_{\uparrow}(\tau,\mathbf{r}_{2}) + \psi_{\uparrow}^{\dagger}(\tau,\mathbf{r}_{1})\psi_{\downarrow}^{\dagger}(\tau,\mathbf{r}_{2})\Phi(\tau,\mathbf{r}_{1};\mathbf{r}_{2}))\right].$$
(3)

On the right hand side, $1/V(\mathbf{r}_1; \mathbf{r}_2)$ is understood as numeric division, no matrix inversion being implied. The hermitian conjugate of $\Phi(\tau, \mathbf{r}_1; \mathbf{r}_2)$ includes the transpose in the functional sense, i.e. $\Phi^{\dagger}(\tau, \mathbf{r}_1; \mathbf{r}_2) \equiv [\Phi(\tau, \mathbf{r}_2; \mathbf{r}_1)]^*$.

Thus in the Nambu variables

$$\Psi(x) = \begin{pmatrix} \psi_{\uparrow}(x) \\ \psi_{\downarrow}^{\dagger}(x) \end{pmatrix}, \qquad \Psi^{\dagger}(x) = \begin{pmatrix} \psi_{\uparrow}^{\dagger}(x) & \psi_{\downarrow}(x) \end{pmatrix}, \qquad x \equiv \tau, \mathbf{r}$$
(4)

the partition function can be written as

$$Z = \int \mathcal{D}\Psi^{\dagger} \mathcal{D}\Psi \mathcal{D}\Phi^{\dagger} \mathcal{D}\Phi \exp\left\{\int_{0}^{\beta} d\tau \int d^{2}r_{1} \int d^{2}r_{2} \left[-\frac{1}{V(\mathbf{r}_{1};\mathbf{r}_{2})} |\Phi(\tau,\mathbf{r}_{1};\mathbf{r}_{2})|^{2} + \Psi^{\dagger}(\tau,\mathbf{r}_{1})(-\partial_{\tau}-\tau_{3}\xi(-i\tau_{3}\nabla))\Psi(\tau,\mathbf{r}_{2})\delta(\mathbf{r}_{1}-\mathbf{r}_{2}) + \Phi^{\dagger}(\tau,\mathbf{r}_{1};\mathbf{r}_{2})\Psi^{\dagger}(\tau,\mathbf{r}_{1})\tau_{-}\Psi(\tau,\mathbf{r}_{2}) + \Psi^{\dagger}(\tau,\mathbf{r}_{1})\tau_{+}\Psi(\tau,\mathbf{r}_{2})\Phi(\tau,\mathbf{r}_{1};\mathbf{r}_{2})\right]\right\}$$

$$(5)$$

where $\xi(-i\tau_3\nabla) \equiv \varepsilon(-i\tau_3\nabla) - \mu$ and τ_3 , $\tau_{\pm} = (\tau_1 \pm i\tau_2)/2$ are Pauli matrices.

In general an electron-electron attraction on the nearest-neighbor lattice sites can be considered (see, for example, [13, 14]). The momentum representation for this interaction contain in the pairing channel extended s-, d- and even p-wave pairing terms:

$$V(\mathbf{k} - \mathbf{k}') = V[\cos(k_x - k'_x) + [\cos(k_y - k'_y)] = \frac{V}{2}(\cos k_x a + \cos k_y a)(\cos k'_x a + \cos k'_y a) + \frac{V}{2}(\cos k_x a - \cos k_y a)(\cos k'_x a - \cos k'_y a) + V(\sin k_x \sin k'_x + \sin k_y \sin k'_y).$$
(6)

Motivating by HTSC we consider here *d*-wave pairing only, so that for the Fourier transform of the pairing potential $V(\mathbf{r}_1 - \mathbf{r}_2)$ we use

$$V(\mathbf{k} - \mathbf{k}') = V_d(\cos k_x a - \cos k_y a)(\cos k'_x a - \cos k'_y a).$$
⁽⁷⁾

As was mentioned in Introduction, we will compare the main results for the *d*-wave case with the simplest 2D continuum *s*-wave pairing model (see e.g. [11] and the review [15]) which has a quadratic dispersion law $\varepsilon(\mathbf{k}) = \mathbf{k}^2/2m$ and a local attraction $V(\mathbf{r}_1 - \mathbf{r}_2) = V\delta(\mathbf{r}_1 - \mathbf{r}_2)$.

III. THE EFFECTIVE ACTION

While for the model with the local four-fermion attraction [11] the modulus-phase variables could be introduced exactly, one should apply an additional approximation for treating the present model.

Let us split the charged fermi-fields $\psi(\tau, \mathbf{r})$ and $\psi^{\dagger}(\tau, \mathbf{r})$ in (5) into the neutral fermi-field $\chi(\tau, \mathbf{r})$ [16] and charged Bose-field $\exp[i\theta(\tau, \mathbf{r})/2]$

$$\psi_{\sigma}(\tau, \mathbf{r}) = \chi_{\sigma}(\tau, \mathbf{r}) \exp[i\theta(\tau, \mathbf{r})/2], \qquad \psi_{\sigma}^{\dagger}(\tau, \mathbf{r}) = \chi_{\sigma}^{\dagger}(\tau, \mathbf{r}) \exp[-i\theta(\tau, \mathbf{r})/2].$$
(8)

It is clear that the terms containing $\delta(\mathbf{r}_1 - \mathbf{r}_2)$ in (5) can be treated similarly to the old model and the problem arises when one deals with the Hubbard-Stratonovich field. To consider this field we introduce the relative $\mathbf{r} = \mathbf{r}_1 - \mathbf{r}_2$ and center of mass coordinates $\mathbf{R} = (\mathbf{r}_1 - \mathbf{r}_2)/2$. Now we can introduce the modulus-phase representation for the Hubbard-Stratonovich field

$$\Phi(\mathbf{r}_1, \mathbf{r}_2) \equiv \Phi(\mathbf{R}, \mathbf{r}) = \rho(\mathbf{R}, \mathbf{r}) \exp[i\theta(\mathbf{R}, \mathbf{r})], \qquad (9)$$

where $\rho(\mathbf{R}, \mathbf{r})$ is the modulus of the Hubbard-Stratonovich field and $\theta(\mathbf{R}, \mathbf{r})$ is its phase.

Assuming that the global phase $\theta(\mathbf{R}, \mathbf{r})$ varies slowly over distances on the order of a Cooper pair size and thus is not sensitive to the inner pair structure described by the relative variable \mathbf{r} , we can rewrite (9) as

$$\Phi(\mathbf{R}, \mathbf{r}) \approx \rho(\mathbf{R}, \mathbf{r}) \exp[i\theta(\mathbf{R})].$$
(10)

The approximation we made writing Eq. (10) is in fact equivalent to the Born-Oppenheimer approximation [17] which allows one to separate the dynamics of the Cooper pair formation described by the relative coordinate \mathbf{r} in $\rho(\mathbf{R}, \mathbf{r})$ from the motion of the superconducting condensate described by the center mass coordinate \mathbf{R} in $\theta(\mathbf{R})$. If the condensate motion is slow enough this separation becomes possible because the dynamics of the Cooper pair formation can always follow the motion of the condensate. Applying the transformations (10) and (8) to the terms with the Hubbard-Stratonovich field in (3) we obtain (the imaginary time τ is omitted)

$$\Phi^{\dagger}(\mathbf{R};\mathbf{r})\psi_{\downarrow}(\mathbf{r}_{1})\psi_{\uparrow}(\mathbf{r}_{2}) = \Phi^{\dagger}(\mathbf{R};\mathbf{r})\chi_{\downarrow}(\mathbf{r}_{1})\exp[i\theta(\mathbf{R}+\mathbf{r}/2)]\chi_{\uparrow}(\mathbf{r}_{2})\exp[i\theta(\mathbf{R}-\mathbf{r}/2)]$$

$$\approx \rho(\mathbf{R};\mathbf{r})\exp[-i\theta(\mathbf{R})]\chi_{\downarrow}(\mathbf{r}_{1})\chi_{\uparrow}(\mathbf{r}_{2})\exp\left[i\theta(\mathbf{R})+\frac{r_{\alpha}}{2}\frac{r_{\beta}}{2}\nabla_{\alpha}\nabla_{\beta}\theta(\mathbf{R})\right] \approx \rho(\mathbf{R};\mathbf{r})\chi_{\downarrow}(\mathbf{r}_{1})\chi_{\uparrow}(\mathbf{r}_{2}),$$
(11)

where we used the assumption (or hydrodynamical, long wavelength approximation, see [18]) that $\theta(\mathbf{R})$ varies slowly, $\theta(\mathbf{R}) \gg \xi^2 (\nabla \theta(\mathbf{R}))^2$. Here ξ is the coherence length which for the BCS theory coincides with an average pair size.

Then the partition function in the modulus-phase variables is

$$Z = \int \rho \mathcal{D}\rho \mathcal{D}\theta \exp[-\beta \Omega(\rho, \partial \theta)], \qquad (12)$$

where the effective potential

$$\beta\Omega(\rho,\partial\theta) = \int_0^\beta d\tau \int d^2 r_1 \int d^2 r_2 \frac{\rho^2(\tau, \mathbf{R}, \mathbf{r})}{V(\mathbf{r}_1 - \mathbf{r}_2)} - \text{Tr}\text{Ln}G^{-1}$$
(13)

with

$$G^{-1} = \mathcal{G}^{-1} - \Sigma, \qquad (14)$$

$$\mathcal{G}^{-1}(\tau_1, \tau_2; \mathbf{r}_1, \mathbf{r}_2) \equiv \langle \tau_1, \mathbf{r}_1 | \mathcal{G}^{-1} | \tau_2, \mathbf{r}_2 \rangle$$

= $\left[-\hat{I}\partial_{\tau_1} - \tau_3 \xi(-i\tau_3 \nabla_1) \right] \delta(\tau_1 - \tau_2) \delta(\mathbf{r}_1 - \mathbf{r}_2) + \tau_1 \rho(\tau_1 - \tau_2, \mathbf{R}, \mathbf{r});$ (15)

$$\langle \tau_1, \mathbf{r}_1 | \Sigma | \tau_2, \mathbf{r}_2 \rangle = \left[\tau_3 \left(i \frac{\partial_{\tau_1} \theta}{2} + t a^2 \frac{(\nabla_1 \theta)^2}{4} \cos(-ia\nabla_1) + (x \to y) \right) + \hat{I} \left(-\frac{it a^2 \nabla_1^2 \theta}{2} \cos(-ia\nabla_1) + t a \nabla_1 \theta \sin(-ia\nabla_1) + (x \to y) \right) \right] \delta(\tau_1 - \tau_2) \delta(\mathbf{r}_1 - \mathbf{r}_2) .$$

$$(16)$$

Thus the gauge transformation (8) resulted in the separation of the dependences on ρ and θ , viz. θ is present only in Σ . Note that in Σ we have omitted higher order terms in $\nabla \theta$, but in order to keep all relevant terms in the expansion of $\sin(-ia\nabla)$ the necessary resummation was done [19]. Since the low-energy dynamics in the phase in which $\rho \neq 0$ is determined by the long-wavelength fluctuations of $\theta(x)$, only the lowest order derivatives of the phase need be retained in what follows. This gives the one-loop effective action as

$$\Omega \simeq \Omega_{kin}(v,\mu,T,\rho,\partial\theta) + \Omega_{pot}^{\rm MF}(v,\mu,T,\rho)$$
(17)

where

$$\Omega_{kin}(\mu, T, \rho, \partial\theta) = T \operatorname{Tr} \sum_{n=1}^{\infty} \left. \frac{1}{n} (\mathcal{G}\Sigma)^n \right|_{\partial\rho/\partial\mathbf{R}=0}$$
(18)

and

$$\Omega_{pot}^{\rm MF}(\mu, T, \rho) = \left. \left(\int d^2 R \int d^2 r \frac{\rho^2(\mathbf{r})}{V(\mathbf{r})} - T \operatorname{Tr} \operatorname{Ln} \mathcal{G}^{-1} \right) \right|_{\partial \rho/\partial \mathbf{R} = 0}.$$
(19)

Deriving the "phase only" action for the s-wave model it was possible to use $\rho(\mathbf{R}, \mathbf{r}) = \text{const}$ [15]. The d-wave case is more complicated because one should keep the dependence on the relative coordinate, $\rho(\mathbf{R}, \mathbf{r}) \approx \rho(\mathbf{r})$ which is related to the nontrivial pairing. The dependences of the gap ρ on T, μ and V_d follow from the extremum condition for the mean-field $(\partial \rho / \partial \mathbf{R} = 0)$ potential $\partial \Omega_{pot}^{\text{MF}} / \partial \rho = 0$ which results in the usual BCS gap equation. For the d-wave pairing potential (7) one obtains

$$\rho(\mathbf{k}) \equiv \Delta_d(\mathbf{k}) = \frac{\rho_d}{2} (\cos k_x a - \cos k_y a), \qquad (20)$$

where ρ_d is the gap amplitude. In our case there is no need to solve the gap equation and express ρ_d in terms of T, μ and V_d since in what follows we will use ρ_d , or more precisely the velocity \mathbf{v}_{Δ} , as the input parameters and will be interested in the low temperature $(T \ll \rho_d)$ regime.

Thus assuming that $\rho(\mathbf{R}, \mathbf{r})$ does not depend on **R** one obtains for the frequency-momentum representation of (15)

$$\mathcal{G}(i\omega_n, \mathbf{k}) = -\frac{i\omega_n \hat{I} + \tau_3 \xi(\mathbf{k}) - \tau_1 \rho(\mathbf{k})}{\omega_n^2 + \xi^2(\mathbf{k}) + \rho^2(\mathbf{k})},$$
(21)

where $\rho(\mathbf{k})$ is given by (20) and $\omega_n = \pi(2n+1)T$ is fermionic (odd) Matsubara frequency.

The phase dynamics is contained in the kinetic part Ω_{kin} of the effective action which only involves the single degree of freedom θ . As discussed in [4], it is enough to restrict ourselves to terms with n = 1, 2 in the infinite series in (18) since at T = 0 this would give the right answer for a local time-dependent GL functional which involves the derivatives not higher than $(\nabla \theta)^4$ and $(\partial_t \theta)^2$.

IV. THE FIRST TRACE AND THE NODAL APPROXIMATION

In this section we calculate the first (n = 1) term of the sum appearing in (18):

$$\Omega_{\rm kin}^{(1)} = T \operatorname{Tr}[\mathcal{G}\Sigma] = T \int_0^\beta d\tau \int d^2r \left\{ T \sum_{n=-\infty}^\infty \int \frac{d^2k}{(2\pi)^2} \operatorname{tr}[\mathcal{G}(i\omega_n, \mathbf{k})\tau_3] \left(i\frac{\partial_\tau\theta}{2} + \frac{ta^2}{4}(\nabla_x\theta)^2 \cos k_x a + \frac{ta^2}{4}(\nabla_y\theta)^2 \cos k_y a \right) \right\}.$$
(22)

Summing over Matsubara frequencies, one obtains

(1)

$$\Omega_{\rm kin}^{(1)} = T \int_0^\beta d\tau \int d^2r \left[\int \frac{d^2k}{(2\pi)^2} n(\mathbf{k}) \left(i \frac{\partial_\tau \theta}{2} + m_{xx}^{-1}(\mathbf{k}) \frac{(\nabla_x \theta)^2}{8} + m_{yy}^{-1}(\mathbf{k}) \frac{(\nabla_y \theta)^2}{8} \right) \right] \tag{23}$$

with $m_{xx}^{-1}(\mathbf{k}) \equiv \partial^2 \xi(\mathbf{k}) / \partial k_x^2$, $m_{yy}^{-1}(\mathbf{k}) \equiv \partial^2 \xi(\mathbf{k}) / \partial k_y^2$ and

$$n(\mathbf{k}) = 1 - \frac{\xi(\mathbf{k})}{E(\mathbf{k})} \tanh \frac{E(\mathbf{k})}{2T}, \qquad E(\mathbf{k}) = \sqrt{\xi^2(\mathbf{k}) + \rho^2(\mathbf{k})}.$$
(24)

For $T \ll \rho_d$ linearizing the quasiparticle spectrum about the nodes and defining a coordinate system (k_1, k_2) at each node with $\hat{\mathbf{k}}_1$ ($\hat{\mathbf{k}}_2$) perpendicular (parallel) to the Fermi surface, we can replace the momentum integration in (23) by an integral over the k-space area surrounding each node [6]. If we further define a scaled momentum $\mathbf{p} = (p_1, p_2) = (p, \varphi)$ we can let

$$\int \frac{d^2k}{(2\pi)^2} \to \sum_{j=1}^4 \int \frac{dk_1 dk_2}{(2\pi)^2} \to \sum_{j=1}^4 \int \frac{d^2p}{(2\pi)^2 v_F v_\Delta} = \sum_{j=1}^4 \int_0^{p_{max}} \frac{p dp}{2\pi v_F v_\Delta} \int_0^{2\pi} \frac{d\varphi}{2\pi}, \quad p_{max} = \sqrt{\pi v_F v_\Delta}, \tag{25}$$

where $p_1 \equiv v_F k_1 = \varepsilon(\mathbf{k}) = p \cos \varphi, \ p_2 \equiv v_{\Delta} k_2 = \Delta_d(\mathbf{k}) = p \sin \varphi \text{ and } p = \sqrt{p_1^2 + p_2^2} = \sqrt{v_F^2 k_1^2 + v_{\Delta}^2 k_2^2} = E(\mathbf{k}).$ Note that for the particular square lattice model used above those velocities are $v_F = 2\sqrt{2}ta$ and $v_{\Delta} = \rho_d a/\sqrt{2}$ respectively.

Using (25) one can express Eq. (23) in terms of v_F and v_{Δ}

$$\Omega_{\rm kin}^{(1)} = T \int_0^\beta d\tau \int d^2r \left[in_f \frac{\partial_\tau \theta}{2} + \int_0^{p_{max}} \frac{pdp}{2\pi v_F v_\Delta} \int_0^{2\pi} \frac{d\varphi}{2\pi} \tanh \frac{p}{2T} \frac{a^2 p \cos^2 \varphi}{4} (\nabla \theta)^2 \right] \\ \approx T \int_0^\beta d\tau \int d^2r \left[in_f \frac{\partial_\tau \theta}{2} + \left(\frac{\sqrt{\pi v_F v_\Delta}}{48a} - \frac{3\zeta(3)a^2 T^3}{16\pi v_F v_\Delta} \right) (\nabla \theta)^2 \right],$$
(26)

where

$$n_f = \int \frac{d^2k}{(2\pi)^2} n(\mathbf{k}) \tag{27}$$

is the density of carriers. We note that due to the slow convergence of the integrand in (26) the final expression depends explicitly on the value of the momentum cutoff p_{max} which was defined in [6] in such a way that the area of the new integration region over 4 Brillouin sub-zones (see Fig. 1) is the same as that of the original Brillouin zone.

V. THE SECOND TRACE

Let us evaluate the trace of the second term in expansion (18):

$$\Omega_{\rm kin}^{(2)} = \frac{T}{2} {\rm Tr}[\mathcal{G}\Sigma\mathcal{G}\Sigma] \,.$$
⁽²⁸⁾

Substituting (16) into (28) we obtain that

$$\Omega_{\rm kin}^{(2)} = \Omega_{\rm kin}^{(2)} \{\theta \Omega_n^2 \theta\} + \Omega_{\rm kin}^{(2)} \{\theta \mathbf{K}^2 \theta\} + \Omega_{\rm kin}^{(2)} \{\theta \mathbf{K} \Omega_n \theta\}, \qquad (29)$$

where using $\{\theta \cdots \theta\}$ we denoted symbolically that the corresponding term of (28) is either diagonal (i.e. its frequencymomentum representation contains $\theta(i\Omega_n, \mathbf{K})\Omega_n^2\theta(-i\Omega_n, -\mathbf{K})$ or $\theta(i\Omega_n, \mathbf{K})\mathbf{K}^2\theta(-i\Omega_n, -\mathbf{K}))$ as

$$\beta\Omega_{\rm kin}^{(2)}\{\theta\Omega_n^2\theta\} = \frac{T}{2}\sum_{n=-\infty}^{\infty} \int \frac{d^2K}{(2\pi)^2} \,\theta(i\Omega_n,\mathbf{K}) \left(-\frac{\Omega_n^2}{4}\right) \theta(-i\Omega_n,-\mathbf{K}) \\ \times T\sum_{l=-\infty}^{\infty} \int \frac{d^2k}{(2\pi)^2} \,\mathrm{tr}[\mathcal{G}(i\omega_l+i\Omega_n,\mathbf{k}+\mathbf{K}/2)\tau_3\mathcal{G}(i\omega_l,\mathbf{k}-\mathbf{K}/2)\tau_3]\,;$$
(30)

$$\beta\Omega_{\rm kin}^{(2)}\{\theta\mathbf{K}^{2}\theta\} = \frac{T}{2}\sum_{n=-\infty}^{\infty}\int \frac{d^{2}K}{(2\pi)^{2}}\theta(i\Omega_{n},\mathbf{K})K_{x}^{2}\theta(-i\Omega_{n},-\mathbf{K})\times$$

$$T\sum_{l=-\infty}^{\infty}\int \frac{d^{2}k}{(2\pi)^{2}}\operatorname{tr}[\mathcal{G}(i\omega_{l}+i\Omega_{n},\mathbf{k}+\mathbf{K}/2)\hat{I}\mathcal{G}(i\omega_{l},\mathbf{k}-\mathbf{K}/2)\hat{I}](ta)^{2}\sin(k_{x}-K_{x}/2)a\sin(k_{x}+K_{x}/2)a$$

$$+(x\to y)$$
(31)

or mixed

$$\beta \Omega_{\rm kin}^{(2)} \{ \theta \mathbf{K} \Omega_n \theta \} = -T \sum_{n=-\infty}^{\infty} \int \frac{d^2 K}{(2\pi)^2} \,\theta(i\Omega_n, \mathbf{K}) K_x \Omega_n \theta(-i\Omega_n, -\mathbf{K}) \\ \times T \sum_{l=-\infty}^{\infty} \int \frac{d^2 k}{(2\pi)^2} \, {\rm tr}[\mathcal{G}(i\omega_l + i\Omega_n, \mathbf{k} + \mathbf{K}/2) \tau_3 \mathcal{G}(i\omega_l, \mathbf{k} - \mathbf{K}/2) \hat{I}] \frac{ita}{2} \sin(k_x - K_x/2) a \\ + (x \to y) \,.$$

$$(32)$$

More generally, we can rewrite Eqs. (31) and (32) as follows

$$\beta\Omega_{\rm kin}^{(2)}\{\theta\mathbf{K}^{2}\theta\} \simeq \frac{T}{2} \sum_{n=-\infty}^{\infty} \int \frac{d^{2}K}{(2\pi)^{2}} \,\theta(i\Omega_{n},\mathbf{K}) \frac{K_{\alpha}K_{\beta}}{4} \theta(-i\Omega_{n},-\mathbf{K}) \times T \sum_{l=-\infty}^{\infty} \int \frac{d^{2}k}{(2\pi)^{2}} \,\mathrm{tr}[\mathcal{G}(i\omega_{l}+i\Omega_{n},\mathbf{k}+\mathbf{K}/2)\hat{I}\mathcal{G}(i\omega_{l},\mathbf{k}-\mathbf{K}/2)\hat{I}] v_{F\alpha}(\mathbf{k}) v_{F\beta}(\mathbf{k}) \,;$$
(33)

$$\beta\Omega_{\rm kin}^{(2)}\{\theta\mathbf{K}\Omega_n\theta\} = \frac{T}{2}\sum_{n=-\infty}^{\infty}\int \frac{d^2K}{(2\pi)^2}\theta(i\Omega_n,\mathbf{K})(-i\Omega_nK_\alpha)\theta(-i\Omega_n,-\mathbf{K}) \times T\sum_{l=-\infty}^{\infty}\int \frac{d^2k}{(2\pi)^2}\operatorname{tr}[\mathcal{G}(i\omega_l+i\Omega_n,\mathbf{k}+\mathbf{K}/2)\tau_3\mathcal{G}(i\omega_l,\mathbf{k}-\mathbf{K}/2)\hat{I}]\frac{v_{F\alpha}(\mathbf{k})}{2},$$
(34)

where $v_{F\alpha}(\mathbf{k}) = \partial \xi(\mathbf{k}) / \partial k_{\alpha}$, we used the approximation $v_{F\alpha}(\mathbf{k}) \simeq v_{F\alpha}(\mathbf{k} \pm \mathbf{K}/2)$ and took into account that $(1/2\pi) \int d^2k v_{\alpha} v_{\beta} = \int k dk v^2 \delta_{\alpha\beta}/2$.

As one could notice the product of the Fermi velocities enters Eq. (33). There is nothing surprising in this fact since this piece of the effective action is related to the paramagnetic current correlator $\langle j_{\alpha} j_{\beta} \rangle$ [10] and in its turn the current operator, **j** contains the Fermi velocity $\mathbf{v}_F(\mathbf{k})$. We will return to this point considering the Landau term

which originates from (33), so that here we note only that the current correlator term along with the diamagnetic term $\sim (\nabla \theta)^2$ in Eq. (22) form together the mean-field phase stiffness.

Substituting (21) into (30) and (31) and evaluating the matrix traces for the diagonal terms we obtain

$$A_{\pm} \equiv T \sum_{l=-\infty}^{\infty} \int \frac{d^2k}{(2\pi)^2} \operatorname{tr}[\mathcal{G}(i\omega_l + i\Omega_n, \mathbf{k} + \mathbf{K}/2)\tau_{\alpha}\mathcal{G}(i\omega_l, \mathbf{k} - \mathbf{K}/2)\tau_{\alpha}]V_{\pm}(\mathbf{k})$$

$$= T \sum_{l=-\infty}^{\infty} \int \frac{d^2k}{(2\pi)^2} \frac{2[(i\omega_l + i\Omega_n)i\omega_l + \xi(\mathbf{k} - \mathbf{K}/2)\xi(\mathbf{k} + \mathbf{K}/2) \pm \rho(\mathbf{k} - \mathbf{K}/2)\rho(\mathbf{k} + \mathbf{K}/2)]V_{\pm}(\mathbf{k})}{[(i\omega_l + i\Omega_n)^2 - \xi^2(\mathbf{k} + \mathbf{K}/2) - \rho^2(\mathbf{k} + \mathbf{K}/2)][(i\omega_l)^2 - \xi^2(\mathbf{k} - \mathbf{K}/2) - \rho^2(\mathbf{k} - \mathbf{K}/2)]}, \quad (35)$$

$$\tau_{\alpha} = (\tau_0 \equiv \hat{I}, \tau_3) \qquad (\hat{I} \to "+", \quad \tau_3 \to "-"); \qquad V_{\pm}(\mathbf{k}) \equiv \begin{cases} v_{F\alpha}(\mathbf{k})v_{F\beta}(\mathbf{k}), \quad "+"; \\ 1, \quad "-". \end{cases}$$

Performing in (35) the summation over Matsubara frequencies and simplifying the result we arrive at

$$A_{\pm} = -\int \frac{d^2k}{(2\pi)^2} \left\{ \frac{1}{2} \left(1 - \frac{\xi_{-}\xi_{+} \pm \rho_{-}\rho_{+}}{E_{-}E_{+}} \right) \left[\frac{1}{E_{+} + E_{-} + i\Omega_{n}} + \frac{1}{E_{+} + E_{-} - i\Omega_{n}} \right] \left[1 - n_{F}(E_{-}) - n_{F}(E_{+}) \right] \right] + \frac{1}{2} \left(1 + \frac{\xi_{-}\xi_{+} \pm \rho_{-}\rho_{+}}{E_{-}E_{+}} \right) \left[\frac{1}{E_{+} - E_{-} + i\Omega_{n}} + \frac{1}{E_{+} - E_{-} - i\Omega_{n}} \right] \left[n_{F}(E_{-}) - n_{F}(E_{+}) \right] \right\} V_{\pm}(\mathbf{k}),$$
(36)

where $\xi_{\pm} \equiv \xi(\mathbf{k} \pm \mathbf{K}/2)$, $E_{\pm} \equiv E(\mathbf{k} \pm \mathbf{K}/2)$ and $\rho_{\pm} \equiv \rho(\mathbf{k} \pm \mathbf{K}/2)$. The second term in Eq. (36) can be further simplified if one notices that the term with $1/(E_+ - E_- - i\Omega_n)$ transforms into the term $(-1)/(E_+ - E_- + i\Omega_n)$ when $\mathbf{k} \rightarrow -\mathbf{k}$. Note that the A_{\pm} terms do coincide with the corresponding terms in [4].

For the mixed term (34) one obtains

$$B \equiv T \sum_{l=-\infty}^{\infty} \int \frac{d^{2}k}{(2\pi)^{2}} \operatorname{tr}[\mathcal{G}(i\omega_{l}+i\Omega_{n},\mathbf{k}+\mathbf{K}/2)\tau_{3}\mathcal{G}(i\omega_{l},\mathbf{k}-\mathbf{K}/2)\hat{I}] \frac{v_{F\alpha}(\mathbf{k})}{2}$$

$$= T \sum_{l=-\infty}^{\infty} \int \frac{d^{2}k}{(2\pi)^{2}} \frac{[(i\omega_{l}+i\Omega_{n})\xi(\mathbf{k}-\mathbf{K}/2)+\xi(\mathbf{k}+\mathbf{K}/2)i\omega_{l}]v_{F\alpha}(\mathbf{k})}{[(i\omega_{l}+i\Omega_{n})^{2}-\xi^{2}(\mathbf{k}+\mathbf{K}/2)-\rho^{2}(\mathbf{k}+\mathbf{K}/2)][(i\omega_{l})^{2}-\xi^{2}(\mathbf{k}-\mathbf{K}/2)-\rho^{2}(\mathbf{k}-\mathbf{K}/2)]}$$

$$= \int \frac{d^{2}k}{(2\pi)^{2}} \left\{ \left(\frac{\xi_{+}}{2E_{+}} - \frac{\xi_{-}}{2E_{-}} \right) \left[\frac{1}{E_{+}+E_{-}+i\Omega_{n}} - \frac{1}{E_{+}+E_{-}-i\Omega_{n}} \right] [1-n_{F}(E_{-})-n_{F}(E_{+})] \right\} \frac{v_{F\alpha}(\mathbf{k})}{2}$$

$$= \int \frac{d^{2}k}{(2\pi)^{2}} \left\{ \frac{\xi_{+}}{E_{+}} \left[\frac{1}{E_{+}+E_{-}+i\Omega_{n}} - \frac{1}{E_{+}+E_{-}-i\Omega_{n}} \right] [n_{F}(E_{-})-n_{F}(E_{+})] \right\}$$

$$+ \left(\frac{\xi_{+}}{E_{+}} + \frac{\xi_{-}}{E_{-}} \right) \frac{1}{E_{+}-E_{-}+i\Omega_{n}} [n_{F}(E_{-})-n_{F}(E_{+})] \right\} \frac{v_{F\alpha}(\mathbf{k})}{2}.$$
(37)

To get the last identity we again replaced $\mathbf{k} \to -\mathbf{k}$ and took into account that $v_F(\mathbf{k})$ also changes sign under this transformation. Eq. (37) is also in agreement with the corresponding term in [4] denoted as D.

The first and second terms in (36) and (37) have a clear physical interpretation [20]. The first term gives the contribution from "superfluid" electrons. The second term gives the contribution of the thermally excited quasiparticles (i.e. "normal" fluid component). The essential physical difference between the two terms is that the superfluid term involves creation of two quasiparticles, with the minimum excitation energy in the s-wave case being $2\Delta_s$. (For the d-wave case the minimum energy turns out to be zero in the four nodal points, see the discussion at the end of Sec. VII.)

On the other hand, the normal fluid term involves scattering of the quasiparticles *already present* and the excitation energy in this case can be arbitrary small, as in the normal metal, independently whether we are in the vicinity of the node or not. Of course, the number of the quasiparticles participating in this scattering depends on the value of the gap and drastically increases if the gap is equal to zero in some points. As we shall see, the Landau damping terms originate from the second, normal fluid term. Note that our Eqs. (36) and (37) (as well as Eqs. (30), (33) and (34)) are suitable for studying both s- and d-wave cases which we consider and compare in what follows.

VI. THE EFFECTIVE LAGRANGIAN AT $T \neq 0$ WITHOUT THE LANDAU TERMS

The contribution of the first trace to the effective action is given in (26). Concerning the second trace, we note that when the Landau terms are neglected it is enough to set $\mathbf{K} = \Omega_n = 0$ inside tr in (30), (33) and (34). To be more precise, the Landau terms arise from the second line of Eqs. (36) and (37) which contains "dangerous" denominators $1/(E_+ - E_- \pm i\Omega_n)$. One can however notice that the second line of Eq. (36) leads also to the regular terms which are proportional to the derivative $dn_F(E)/dE$. These lead to the second term in the square brackets in (38) and the whole expression (39). For the s-wave superconductivity [4, 11] in the temperature region $0 < T \leq 0.6T_c$ these terms are very small compared to the main terms. Although the contribution from these terms is still local, their presence breaks the Galilean invariance [4]. This is the reason why it was more natural for [4] to treat them along with "true" Landau terms since they also originate from the same denominators of the second line of (36) as was mentioned above. For the *d*-wave superconductivity this splitting, however, appears to be rather artificial since these terms are not small even for low temperatures due to the presence of the nodal quasiparticles, so here we will consider all regular terms.

For the regular terms from the second trace we obtain a local effective action, involving time and space derivatives of $\theta(t, \mathbf{r})$:

$$\beta\Omega_{\rm kin}^{(2)}\{(\partial_t\theta)^2\} = \frac{i}{2}\int d\Omega \int \frac{d^2K}{(2\pi)^2} \theta(\Omega, \mathbf{K}) \frac{\Omega^2}{4} \theta(-\Omega, -\mathbf{K})T \sum_{l=-\infty}^{\infty} \int \frac{d^2k}{(2\pi)^2} \operatorname{tr}[\mathcal{G}(i\omega_l, \mathbf{k})\tau_3 \mathcal{G}(i\omega_l, \mathbf{k})\tau_3]$$

$$= i\frac{T}{2}\int dt \int d^2r \frac{(\partial_t\theta(t, \mathbf{r}))^2}{4} \int \frac{d^2k}{(2\pi)^2} \left[-\frac{\rho^2(\mathbf{k})}{E^3(\mathbf{k})} \tanh \frac{E(\mathbf{k})}{2T} - \frac{1}{2T} \frac{\xi^2(\mathbf{k})}{E^2(\mathbf{k})} \cosh^{-2}\frac{E(\mathbf{k})}{2T} \right],$$
(38)

$$\beta\Omega_{\rm kin}^{(2)}\{(\nabla\theta)^2\} = \frac{i}{2} \int d\Omega \int \frac{d^2K}{(2\pi)^2} \theta(\Omega, \mathbf{K}) \frac{K_\alpha K_\beta}{4} \theta(-\Omega, -\mathbf{K}) \times T \sum_{l=-\infty}^{\infty} \int \frac{d^2k}{(2\pi)^2} \operatorname{tr}[\mathcal{G}(i\omega_l, \mathbf{k}) \hat{I}\mathcal{G}(i\omega_l, \mathbf{k}) \hat{I}] v_\alpha(\mathbf{k}) v_\beta(\mathbf{k}), \qquad (39)$$
$$= i \frac{T}{2} \int dt \int d^2r \frac{\nabla_\alpha \theta(t, \mathbf{r}) \nabla_\beta \theta(t, \mathbf{r})}{4} \int \frac{d^2k}{(2\pi)^2} \left[-\frac{1}{4T} \cosh^{-2} \frac{E(\mathbf{k})}{2T} \right] v_{F\alpha}(\mathbf{k}) v_{F\beta}(\mathbf{k})$$

and the mixed term (34) does not contribute to the regular part. Evaluating (38) we performed the analytical continuation $i\Omega_n \to \Omega + i0$ back to the real continuous frequencies, so that t is the real time.

Using the nodal expansion (25) to calculate (38), (39) and adding (26) we finally obtain the effective Lagrangian, $\beta\Omega_{\rm kin} = -i \int dt \int d^2 r \mathcal{L}^{\rm R}(t, \mathbf{r})$ for $T \ll \rho_d$ and ignoring the Landau terms:

$$\mathcal{L}^{\mathrm{R}} = -\frac{n_f}{2}\partial_t \theta(t, \mathbf{r}) + \frac{K}{2}(\partial_t \theta(t, \mathbf{r}))^2 - \frac{J}{2}(\nabla \theta(t, \mathbf{r}))^2, \qquad (40)$$

where the phase stiffness $J \equiv J_{d,s}$ and compressibility $K \equiv K_{d,s}$ are

$$J_d = \left(\frac{\sqrt{\pi v_F v_\Delta}}{24a} - \frac{\ln 2}{2\pi} \frac{v_F}{v_\Delta} T\right), \qquad K_d = \frac{1}{4a\sqrt{\pi v_F v_\Delta}}.$$
(41)

The linear time derivative term in (40) is important for the description of vortex dynamics (see [10] and Refs. therein), but we omit it in what follows. We note also that the term $\sim T^3$ from (26) was not included in Eq. (41) because it has the same order as the terms which would appear only if one takes into account that Δ_d and consequently v_{Δ} are dependent on T. Since we consider only the low temperature $T \ll \Delta_d$ region, we restrict ourselves by the values Δ_d and v_{Δ} at T = 0, so that all temperature dependences appear to be linear. For higher temperatures it is necessary to take into account that $\Delta_d(T)$ and $v_{\Delta}(T)$ are in fact decreasing functions of T.

It is useful to compare the stiffness and compressibility from (41) with those parameters derived in [11] for the continuum 2D model with s-wave pairing:

$$J_{s} = \frac{n_{f}}{4m} \left(1 - \int_{0}^{\infty} dx \frac{1}{\cosh^{2} \sqrt{x^{2} + \frac{\Delta_{s}^{2}}{4T^{2}}}} \right), \qquad K_{s} = \frac{m}{\pi}.$$
 (42)

First of all one can see that for low temperatures the superfluid stiffness in (42) does not contain any terms which goes to zero more slowly than $\exp(-\Delta_s/T)$, while (41) has a term proportional to T. The origin of this difference is well-known and related to the presence of the nodal quasiparticles. Secondly, we can compare the values of the zero temperature superfluid stiffness which for the continuum translationally invariant system has to be equal to $n_f/4m$, so that all carriers participate in the superfluid ground state [21]. Since the presence of a lattice evidently breaks the continuum translational invariance the superfluid density at T = 0 in the case of (41) is less than $n_f/4m$, as can be readily seen from (23). Finally, since we consider here a neutral system it has the Berezinskii-Kosterlitz-Thouless (BKT) collective mode [22], $\Omega^2 = v^2 K^2$ with $v = \sqrt{J/K}$. One can see that for the continuum s-wave case $v = v_F/\sqrt{2}$ and

$$v = \sqrt{\frac{\pi v_F v_\Delta}{6} - \frac{2\ln 2av_F}{\sqrt{\pi}}} \sqrt{\frac{v_F}{v_\Delta}} T$$
(43)

for the *d*-wave model on lattice at $T \sim 0$.

Following [10] we estimate the upper values for the frequency Ω in (38) and the momentum K in (39). The "phase-only" effective action is appropriate for phase distortions whose energy is smaller than the condensation energy, $E_{cond} \simeq N(0)\Delta^2/2$, where N(0) is the density of states. For the s-wave case (42) this leads to the following restrictions: $\Omega < \Delta_s, v_F K < \Delta_s$ and for the *d*-wave case (41): $\Omega < \Delta_d \sqrt[4]{1/\alpha_D}, v_F K < \Delta_d \sqrt[4]{\alpha_D}$, where α_D is the anisotropy of the Dirac spectrum defined in Introduction.

THE IMAGINARY PART OF THE LANDAU TERMS FOR 2D d-WAVE AND s-WAVE CASES VII.

The key value which is necessary for evaluation of the Landau terms is the difference $E_+ - E_-$. Expanding in **K**,

$$E(\mathbf{k} + \mathbf{K}/2) - E(\mathbf{k} - \mathbf{K}/2) = \mathbf{v}_g(\mathbf{k})\mathbf{K}, \qquad (44)$$

where the group velocity is given by

$$\mathbf{v}_g(\mathbf{k}) = \nabla_{\mathbf{k}} E(\mathbf{k}) = \frac{1}{E(\mathbf{k})} \left[\xi(\mathbf{k}) \mathbf{v}_F + \Delta(\mathbf{k}) \mathbf{v}_\Delta \right] \,. \tag{45}$$

It is obvious that due to the gap k-dependence Eq. (44) differs from the s-wave case [4], where the difference is simply

$$E(\mathbf{k} + \mathbf{K}/2) - E(\mathbf{k} - \mathbf{K}/2) = \frac{\xi(\mathbf{k})}{E(\mathbf{k})} \mathbf{v}_F \mathbf{K} \qquad (\Delta(\mathbf{k}) = \Delta_s).$$
(46)

It is convenient to rewrite (44) and (45) in terms of the nodal approximation described after Eq. (25). In the vicinity of one of the nodes we have

$$\mathbf{v}_{g}\mathbf{K} = v_{F}K_{1}\cos\varphi + v_{\Delta}K_{2}\sin\varphi \equiv P\cos(\varphi - \psi), \qquad E(\mathbf{k} \pm \mathbf{K}/2) \ll \rho_{d}, \qquad (47)$$

where the momentum $\mathbf{K} = (K_1, K_2)$ of θ -particle was also expressed in the nodal coordinate system $\hat{\mathbf{k}}_1$, $\hat{\mathbf{k}}_2$, so that $P_1 \equiv v_F K_1 = P \cos \psi, P_2 \equiv v_\Delta K_2 = P \sin \psi$ and $P = \sqrt{P_1^2 + P_2^2} = \sqrt{v_F^2 K_1^2 + v_\Delta^2 K_2^2}$. The corresponding substitution in the integrals over **K** reads similarly to Eq. (25)

$$\int \frac{d^2 K}{(2\pi)^2} \to \sum_{j=1}^4 \int_0^{P_{max}} \frac{P_j dP_j}{2\pi v_F v_\Delta} \int_0^{2\pi} \frac{d\psi_j}{2\pi} \,, \tag{48}$$

where P_{max} is evidently related to the maximal value of K discussed at the end of Sec. VI.

Having the difference (47) we can now derive the imaginary part for the Landau terms. In the subsequent subsections we consider all three terms of Eq. (29) for d-wave pairing and compare them with their s-wave counterparts.

A. Term with $\Omega_{kin}^{(2)} \{\theta \Omega^2 \theta\}$

Let us consider firstly the contribution from $\Omega_{\text{kin}}^{(2)}\{\theta\Omega_n^2\theta\}$ (see Eqs. (30) and (36) for A_-), which after the analytical continuation $i\Omega_n \to \Omega + i0$ takes the form

$$\begin{aligned} \operatorname{Im}[i\beta\Omega_{\mathrm{kin}}^{(2)}\{\theta\Omega^{2}\theta\}] &\approx -\frac{1}{2} \int \frac{d\Omega d^{2}K}{(2\pi)^{3}} \theta(\Omega, \mathbf{K}) \frac{\Omega^{2}}{4} \theta(-\Omega, -\mathbf{K}) \\ &\times \int \frac{d^{2}k}{(2\pi)^{2}} \frac{1}{2} \left(1 + \frac{\xi^{2} - \rho^{2}}{E^{2}}\right) \operatorname{Im} \frac{2}{\mathbf{v}_{g}\mathbf{K} + \Omega + i0} \frac{dn_{F}(E)}{dE} \mathbf{v}_{g}\mathbf{K} \\ &\approx \sum_{j=1}^{4} \int \frac{d\Omega}{2\pi} \int_{0}^{P_{max}} \frac{P_{j}dP_{j}}{2\pi v_{F} v_{\Delta}} \int_{0}^{2\pi} \frac{d\psi_{j}}{2\pi} \theta(\Omega, \mathbf{K}) \frac{\Omega^{2}}{8} \theta(-\Omega, -\mathbf{K}) \\ &\times \int_{0}^{p_{max}} \frac{pdp}{2\pi v_{F} v_{\Delta}} \int_{0}^{\pi} d\varphi 2 \cos^{2} \varphi \delta(P_{j} \cos(\varphi - \psi_{j}) + \Omega) \frac{dn_{F}(E)}{dE} P_{j} \cos(\varphi - \psi_{j}) \\ &= \sum_{j=1}^{4} \int \frac{d\Omega}{2\pi} \int_{0}^{P_{max}} \frac{P_{j}dP_{j}}{2\pi v_{F} v_{\Delta}} \int_{0}^{2\pi} \frac{d\psi_{j}}{2\pi} \theta(\Omega, \mathbf{K}) \frac{\Omega^{2}}{8} \theta(-\Omega, -\mathbf{K}) \frac{\ln 2}{\pi} \frac{T}{v_{F} v_{\Delta}} \\ &\times \frac{1}{\sqrt{1 - \frac{\Omega^{2}}{P_{j}^{2}}}} \frac{\Omega}{P_{j}} \left(\frac{\Omega}{P_{j}} \cos\psi_{j} + \sqrt{1 - \frac{\Omega^{2}}{P_{j}^{2}}} \sin\psi_{j}\right)^{2} \Theta \left(|\cos\psi_{j}| - \frac{|\Omega|}{P_{j}}\right). \end{aligned}$$

Here $\Theta(x)$ is the step function and we used the integral

$$\int_0^\infty \frac{pdp}{2\pi v_F v_\Delta} \frac{1}{2T} \frac{1}{\cosh^2 \frac{p}{2T}} = \frac{\ln 2}{\pi} \frac{1}{v_F v_\Delta} T.$$
(50)

As we can see from the first equality in (49) the imaginary part develops when $\Omega = E_+ - E_- \approx \mathbf{v}_g \mathbf{K}$. This condition was interpreted in [1] as the "Čerenkov" irradiation (absorption) condition for the process quasiparticle \leftrightarrow quasiparticle + thermally excited θ -fluctuation quantum. As was discussed in [6], since definite energy is carried by the quasiparticles, this process is defined by their group velocity $\mathbf{v}_g = \partial E(\mathbf{k})/\partial \mathbf{k}$ [1] as well as thermal and spin currents.

It is in fact a coincidence that for the s-wave superconductor the directions of \mathbf{v}_g and \mathbf{v}_F are the same, so that for the 2D s-wave superconductor using (46) instead of (44) and (45) one can obtain

$$\operatorname{Im}[i\beta\Omega_{\mathrm{kin}}^{(2)}\{\theta\Omega^{2}\theta\}] = -\frac{1}{2} \int \frac{d\Omega d^{2}K}{(2\pi)^{3}} \theta(\Omega, \mathbf{K}) \frac{\Omega^{2}}{4} \theta(-\Omega, -\mathbf{K}) \int \frac{d^{2}k}{(2\pi)^{2}} \frac{2\xi^{2}}{E^{2}} \operatorname{Im} \frac{1}{\frac{\xi}{E} \mathbf{v}_{F} \mathbf{K} + \Omega + i0} \frac{dn(E)}{dE} \frac{\xi}{E} \mathbf{v}_{F} \mathbf{K} \\
= -\frac{1}{2} \int \frac{d\Omega d^{2}K}{(2\pi)^{3}} \theta(\Omega, \mathbf{K}) \frac{\Omega^{2}}{4} \theta(-\Omega, -\mathbf{K}) \frac{\Delta_{s}mc}{2\pi} \int_{-\infty}^{\infty} \frac{dy}{\sqrt{1 - c^{2} \frac{1 + y^{2}}{y^{2}}}} \frac{dn}{dE} \frac{2|y|}{\sqrt{1 + y^{2}}} \Theta\left(\frac{|y|}{\sqrt{1 + y^{2}}} - |c|\right),$$
(51)

where following [4] we used the notations $y = \xi/\Delta_s$ and $c = \Omega/v_F K$. Comparing (51) with the 3D case [4] (in the notations of [4] the term we consider is related to the sum $\tilde{B}_L + \tilde{C}_L$) one can notice that the only difference between the corresponding expressions is in the square root in the denominator of (51). It obviously originates from the different measures for the angular integration in 2D and 3D where the extra $\sin \varphi$ is present. Comparing also (49) and (51) one can see that their main analytical structure appears to be the same, viz. $\sim \Omega^3/P_j$ for the *d*-wave case and $\sim \Omega^3/v_F K$ for the *s*-wave case, so that the momentum variables P_j and $v_F K$ do not appear in the numerator.

We note that the calculation of the ultrasonic attenuation $\alpha_{\text{sound}}(T, \mathbf{K})$ in *d*-wave superconductors results in the expression

$$\alpha_{\text{sound}}(T, \mathbf{K}) \sim \frac{\Omega}{2T} \int \frac{d^2k}{(2\pi)^2} \frac{\xi^2(\mathbf{k})}{E^2(\mathbf{k})} \frac{1}{\cosh^2 \frac{E(\mathbf{k})}{2T}} \delta(\mathbf{v}_g \mathbf{K}), \qquad (52)$$

 (\mathbf{n})

which has the same structure as (49). This can be easily seen if one takes into account that for ultrasound frequency range $\Omega \ll v_F K, \Delta_d$, so that the corresponding terms from Eq. (49) can be simplified as follows

$$\delta(E_{+} - E_{-} + \Omega)[n_{F}(E_{-}) - n_{F}(E_{+})] = \delta(E_{+} - E_{-} + \Omega)[n_{F}(\Omega + E_{+}) - n_{F}(E_{+})] \simeq \Omega\delta(E_{+} - E_{-})\frac{n_{F}(E_{+})}{dE}$$
(53)

leading to Eq. (52). This the reason why the angular dependence of the Landau damping (49) which we consider in Sec. VIII appears to be the same as the angular dependence of the ultrasonic attenuation [8].

B. Term with $\Omega_{kin}^{(2)} \{\theta \mathbf{K}^2 \theta\}$

The contribution from $\Omega_{kin}^{(2)} \{ \theta \mathbf{K}^2 \theta \}$ (see Eqs. (33) and (36) for A_-) can be treated in the same manner

$$\begin{split} \operatorname{Im}[i\beta\Omega_{\mathrm{kin}}^{(2)}\{\theta\mathbf{K}^{2}\theta\}] &\approx -\frac{1}{2} \int \frac{d\Omega d^{2}K}{(2\pi)^{3}} \theta(\Omega,\mathbf{K}) \frac{K_{\alpha}K_{\beta}}{4} \theta(-\Omega,-\mathbf{K}) \\ &\times \int \frac{d^{2}k}{(2\pi)^{2}} \frac{1}{2} \left(1 + \frac{\xi^{2} + \rho^{2}}{E^{2}}\right) \operatorname{Im} \frac{2}{\mathbf{v}_{g}\mathbf{K} + \Omega + i0} v_{F\alpha}(\mathbf{k}) v_{F\beta}(\mathbf{k}) \frac{dn_{F}(E)}{dE} \mathbf{v}_{g}\mathbf{K} \\ &\approx \sum_{j=1}^{4} \int \frac{d\Omega}{2\pi} \int_{0}^{P_{max}} \frac{P_{j}dP_{j}}{2\pi v_{F} v_{\Delta}} \int_{0}^{2\pi} \frac{d\psi_{j}}{2\pi} \theta(\Omega,\mathbf{K}) \frac{P_{j}^{2} \cos^{2}\psi_{j}}{8} \theta(-\Omega,-\mathbf{K}) \\ &\times \int_{0}^{p_{max}} \frac{pdp}{2\pi v_{F} v_{\Delta}} \int_{0}^{\pi} d\varphi 2\delta(P_{j}\cos(\varphi - \psi_{j}) + \Omega) \frac{dn_{F}(E)}{dE} P_{j}\cos(\varphi - \psi_{j}) \\ &= \sum_{j=1}^{4} \int \frac{d\Omega}{2\pi} \int_{0}^{P_{max}} \frac{P_{j}dP_{j}}{2\pi v_{F} v_{\Delta}} \int_{0}^{2\pi} \frac{d\psi_{j}}{2\pi} \theta(\Omega,\mathbf{K}) \frac{P_{j}^{2}\cos^{2}\psi_{j}}{8} \theta(-\Omega,-\mathbf{K}) \frac{\ln 2}{\pi} \frac{T}{v_{F} v_{\Delta}} \\ &\times \frac{1}{\sqrt{1 - \frac{\Omega^{2}}{P_{j}^{2}}}} \frac{\Omega}{P_{j}} \Theta\left(|\cos\psi_{j}| - \frac{|\Omega|}{P_{j}}\right) \end{split}$$
(54)

and for the *s*-wave case

$$\operatorname{Im}[i\beta\Omega_{\mathrm{kin}}^{(2)}\{\theta\mathbf{K}^{2}\theta\}] = -\frac{1}{2} \int \frac{d\Omega d^{2}K}{(2\pi)^{3}} \theta(\Omega, \mathbf{K}) \frac{K_{\alpha}K_{\beta}}{4} \theta(-\Omega, -\mathbf{K}) \int \frac{d^{2}k}{(2\pi)^{2}} \operatorname{Im}\frac{2}{\frac{\xi}{E}} \mathbf{v}_{F}\mathbf{K} + \Omega + i0} v_{F\alpha}v_{F\beta}\frac{dn(E)}{dE}\frac{\xi}{E} \mathbf{v}_{F}\mathbf{K} \\
= -\frac{1}{2} \int \frac{d\Omega d^{2}K}{(2\pi)^{3}} \theta(\Omega, \mathbf{K}) \frac{\Omega^{2}}{4} \theta(-\Omega, -\mathbf{K}) \frac{\Delta_{s}mc}{2\pi} \int_{-\infty}^{\infty} \frac{dy}{\sqrt{1 - c^{2}\frac{1 + y^{2}}{y^{2}}}} \frac{dn}{dE} \frac{2(1 + y^{2})^{3/2}}{y^{2}|y|} \Theta\left(\frac{|y|}{\sqrt{1 + y^{2}}} - |c|\right).$$
(55)

Let us now compare the expressions (54) and (55). Evidently their analytical structure is different since for the s-wave case we have again that it is proportional to $\Omega^3/v_F K$, while for d-wave pairing P_j enters the numerator, so that the main structure (excluding the measure of integration over P_j and the square root in the denominator) is ~ ΩP_j . This difference originates from the angular integration in (54) and (55) which is performed using the δ -function. Since the arguments of the δ -function for the d- and s-wave cases are different we have obtained two different answers. Indeed, for the s-wave case the argument is proportional to $\mathbf{v}_F \mathbf{K}$ that coincides with the product $(\mathbf{v}_F \mathbf{K})^2 \frac{dn_F(E)}{dE} \mathbf{v}_F \mathbf{K}$ outside the δ -function. (see Sec. V after Eq. (33), where the origin of the term ~ $(\mathbf{v}_F \mathbf{K})^2$ is discussed), so that the angular integration removes K from the numerator. The d-wave case appears to be different since we have $\mathbf{v}_g \mathbf{K}$ inside the δ -function and $(\mathbf{v}_F \mathbf{K})^2 \frac{dn_F(E)}{dE} \mathbf{v}_g \mathbf{K}$ outside, so that the angular integration leaves P_j in the numerator. Despite the fact that ΩP_j looks substantially less singular than Ω/P_j , the first expression still remains nonanalytical near $P_j \approx 0$ because it is expressed in terms of $\sqrt{\mathbf{K}^2}$ the coordinate representation of which is the non-local operator $\sqrt{-\nabla^2}$.

Thus physically the difference between the analytical form of the Landau damping in d- and s-wave superconductors originates from the **k**-dependence of the gap $\Delta_d(\mathbf{k})$ which in its turn makes the direction of the quasiparticle group

velocity \mathbf{v}_g different from the Fermi velocity \mathbf{v}_F . The last velocity, however, still enters the numerator of (54) since, as was already mentioned in Sec. V, it originates from the current-current correlator. The electrical current is proportional to \mathbf{v}_F , not \mathbf{v}_g because quasiparticles carry definite energy and spin, but do not carry definite charge. Therefore, the specific form of the Landau damping terms in a *d*-wave superconductor has the same physical origin as the source of the extra terms in the thermal and spin conductivities [6] which are related to the presence in \mathbf{v}_g both \mathbf{v}_F and \mathbf{v}_Δ components.

The s-wave Landau damping (55) itself can be again related to the 3D case [4], where it is expressed via the difference $\tilde{B}_L - \tilde{C}_L$.

C. Term with $\Omega_{kin}^{(2)} \{\theta \mathbf{K} \Omega \theta\}$

Finally we consider the contribution from $\Omega_{kin}^{(2)} \{ \theta \mathbf{K} \Omega \theta \}$ (see Eqs. (34) and (37)):

$$\operatorname{Im}[i\beta\Omega_{\mathrm{kin}}^{(2)}\{\theta\mathbf{K}^{2}\theta\}] \approx -\frac{1}{2} \int \frac{d\Omega d^{2}K}{(2\pi)^{3}} \theta(\Omega, \mathbf{K})\Omega K_{\alpha}\theta(-\Omega, -\mathbf{K}) \\
\times \int \frac{d^{2}k}{(2\pi)^{2}} \frac{\xi}{E} \operatorname{Im} \frac{1}{\mathbf{v}_{g}\mathbf{K} + \Omega + i0} v_{F\alpha}(\mathbf{k}) \frac{dn_{F}(E)}{dE} \mathbf{v}_{g}\mathbf{K} \\
\approx -\sum_{j=1}^{4} \int \frac{d\Omega}{2\pi} \int_{0}^{P_{max}} \frac{P_{j}dP_{j}}{2\pi v_{F} v_{\Delta}} \int_{0}^{2\pi} \frac{d\psi_{j}}{2\pi} \theta(\Omega, \mathbf{K})\Omega P_{j} \cos\psi_{j}\theta(-\Omega, -\mathbf{K}) \\
\times \int_{0}^{p_{max}} \frac{pdp}{2\pi v_{F} v_{\Delta}} \int_{0}^{\pi} d\varphi \cos\varphi \delta(P_{j}\cos(\varphi - \psi_{j}) + \Omega) \frac{dn_{F}(E)}{dE} P_{j}\cos(\varphi - \psi_{j}) \\
= -\sum_{j=1}^{4} \int \frac{d\Omega}{2\pi} \int_{0}^{P_{max}} \frac{P_{j}dP_{j}}{2\pi v_{F} v_{\Delta}} \int_{0}^{2\pi} \frac{d\psi_{j}}{2\pi} \theta(\Omega, \mathbf{K})\Omega\cos\psi_{j}\theta(-\Omega, -\mathbf{K}) \frac{\ln 2}{\pi} \frac{T}{v_{F} v_{\Delta}} \\
\times \frac{1}{\sqrt{1 - \frac{\Omega^{2}}{P_{j}^{2}}}} \Omega\left(\frac{\Omega}{P_{j}}\cos\psi_{j} + \sqrt{1 - \frac{\Omega^{2}}{P_{j}^{2}}}\sin\psi_{j}\right) \Theta\left(|\cos\psi_{j}| - \frac{|\Omega|}{P_{j}}\right)$$
(56)

and for the *s*-wave case

$$\operatorname{Im}\left[i\beta\Omega_{\mathrm{kin}}^{(2)}\left\{\theta\mathbf{K}\Omega\theta\right\}\right] = -\frac{1}{2}\int \frac{d\Omega d^{2}K}{(2\pi)^{3}}\theta(\Omega,\mathbf{K})\Omega K_{\alpha}\theta(-\Omega,-\mathbf{K})\int \frac{d^{2}k}{(2\pi)^{2}}\frac{\xi}{E}\operatorname{Im}\frac{1}{\frac{\xi}{E}}\mathbf{v}_{F}\mathbf{K} + \Omega + i0}v_{F\alpha}\frac{dn(E)}{dE}\frac{\xi}{E}\mathbf{v}_{F}\mathbf{K} \\
= \frac{1}{2}\int \frac{d\Omega d^{2}K}{(2\pi)^{3}}\theta(\Omega,\mathbf{K})\Omega^{2}\theta(-\Omega,-\mathbf{K})\frac{\Delta_{s}mc}{2\pi}\int_{-\infty}^{\infty}\frac{dy}{\sqrt{1-c^{2}\frac{1+y^{2}}{y^{2}}}}\frac{dn}{dE}\frac{(1+y^{2})^{1/2}}{|y|}\Theta\left(\frac{|y|}{\sqrt{1+y^{2}}}-|c|\right).$$
(57)

Once again the difference between d- and s-wave cases is related to the different directions of \mathbf{v}_g and \mathbf{v}_F . Since this time we had $\mathbf{v}_F \mathbf{K} \frac{dn_F(E)}{dE} \mathbf{v}_g \mathbf{K}$ outside the δ -function, we could not get ΩP_j as in Eq. (54) and obtained only Ω^2 , so that the main analytical structure of (56) appears to be regular. Furthermore, because we had $\cos \varphi$ instead of $\cos^2 \varphi$ we got only got only $\Omega/P_j \cos \psi_j + \sqrt{1 - \Omega^2/P_j^2} \sin \psi_j$ (compare with Eq. (49)). Finally we note that the different sign in front of all final s-wave expressions and their d-wave counterparts are due to the explicit presence of the derivative of the Fermi distribution, which is negative, in the former expression.

D. Final expression for the Landau damping term in the s-wave case

Since the Landau damping terms for s-wave pairing all are $\sim \Omega^3 / v_F K$, we can combine (51), (55) and (57):

$$\operatorname{Im}[i\beta\Omega_{\mathrm{kin}}^{(2)}] = -\frac{1}{2} \int \frac{d\Omega d^2 K}{(2\pi)^3} \theta(\Omega, \mathbf{K}) \Omega^2 \theta(-\Omega, -\mathbf{K}) \\ \times \frac{\Delta_s mc}{2\pi} \int_{-\infty}^{\infty} \frac{dy}{\sqrt{1 - c^2 \frac{1+y^2}{y^2}}} \frac{dn}{dE} \frac{1}{2y^2 |y| \sqrt{1+y^2}} \Theta\left(\frac{|y|}{\sqrt{1+y^2}} - |c|\right).$$
(58)

This expression coincides with the function $H_i^{(1)}(c)$ introduced in [4] except for the above mentioned difference between angular integration in 2D and 3D. Thus the simultaneous derivation of the *s*- and *d*-wave cases allowed us to be sure that all relevant terms were included and to see explicitly why the corresponding *s*- and *d*-wave terms behave so differently.

E. Temperature and energy-momenta dependences of Landau Damping

We now compare the conditions on the momenta and energies for the existence of the nonzero Landau terms in dand s-wave cases and the temperature dependences of these terms. As one can see from Eqs. (49), (54) and (56) for a given node the imaginary parts develop when $-|\cos \psi_j| < \Omega/P_j < |\cos \psi_j|$, i.e. it is nonzero if the projection K_1 of the phason momentum on the direction perpendicular to the Fermi surface satisfies the inequality $-v_F K_1 < \Omega < v_F K_1$. Thus in contrast to the s-wave case when the imaginary part is nonzero for all directions of the phason momentum \mathbf{K} satisfying the condition $-v_F |\mathbf{K}| < \Omega < v_F |\mathbf{K}|$ (or |c| < 1, where c is defined after Eq. (51)), for the d-wave it is sensitive to the direction of the phason momenta as shown in Fig. 1. Note that the imaginary part would appear for all directions of \mathbf{K} if one takes into account the contribution not only from the nodal quasiparticles, but also from the gapped quasiparticles from the rest parts of the Fermi surface. Their contribution is, however, exponentially suppressed in comparison to the nodal quasiparticles.

The final expressions (49), (54) and (56) for the *d*-wave case are in fact simpler than their *s*-wave counterparts, (51), (55) and (57) (or the final expression (58)) because the last expressions still have one integration which depends on the ratio |c| via the Θ -function. Thus if $|c| = |\Omega|/v_F K \to 1$, only large $y = \xi/\Delta_s$ contribute into the corresponding integrals. This circumstance and the opening of an isotropic gap Δ_s make the contribution from the Landau terms very small comparing to the main terms. For *d*-wave pairing a relative contribution of the Landau terms does not depend on the ratio Ω/P_j via *p* integration, so that all frequencies and momenta satisfying the conditions imposed by the Θ -functions in (49) and (54) have the same temperature dependent weight.

As in the case with the superfluid density the temperature dependence of the Landau terms is linear in T, but while the superfluid density is nonzero at T = 0, there is no Landau damping at T = 0. The linear T dependence and the absence of damping at T = 0 are obviously related to the fact that for d-wave pairing there are only four gapless points on the Fermi surface. It is known, for example, that for a normal (nonsuperconducting) system the Lindhard function (or polarization bubble)

$$L(\Omega, \mathbf{K}) = \int \frac{d^2k}{(2\pi)^2} \frac{n_F(\xi_+) - n_F(\xi_-)}{\xi_+ - \xi_- + \Omega + i0},$$
(59)

has a nonzero imaginary part even at T = 0 [20] if the Fermi surface remains ungapped since the derivative of the Fermi distribution at $T \to 0$ becomes singular on the entire Fermi surface (or line in 2D).

Finally, we note that there is also imaginary contribution even from the first, "superfluid" term in (36) for A_{-} . As we already mentioned, this term involves pair breaking which for s-wave pairing has the threshold energy, $2\Delta_s$. For d-wave pairing this energy is zero for $\mathbf{K} = 0$ due to the presence of nodes. Nevertheless, if $\mathbf{K} \neq 0$ a finite energy P_j is necessary to create these excitations and the imaginary contribution is nonzero only for $|\Omega| > P_j$. Besides the analytical structure of this term is regular and it has a higher order than the terms considered here. Thus this term appears to be less important than the Landau terms we just considered.

VIII. THE APPROXIMATE FORM OF THE EFFECTIVE ACTION AND θ -PROPAGATOR

Whereas the local nodal coordinate systems (P_j, ψ_j) are convenient to write down the corresponding contributions from each node, the final result should be presented in the global or laboratory coordinate system (K, ϕ) . It is convenient to measure the angle ϕ from the vector \hat{k}_x , so that $\phi = 0$ corresponds to the corner of the Fermi surface (see Fig. 1) and the first node is at $\phi = \pi/4$. Thus the transformations from the global coordinate system into the local system related to the *j*-th node are

$$P_{j} = K \sqrt{v_{F}^{2} \cos^{2} \left(\phi - \frac{\pi}{4} + \frac{\pi}{2} (j-1)\right) + v_{\Delta}^{2} \sin^{2} \left(\phi - \frac{\pi}{4} + \frac{\pi}{2} (j-1)\right)},$$

$$\cos \psi_{j} = \frac{v_{F} K}{P_{j}} \cos \left(\phi - \frac{\pi}{4} + \frac{\pi}{2} (j-1)\right), \qquad \sin \psi_{j} = \frac{v_{\Delta} K}{P_{j}} \sin \left(\phi - \frac{\pi}{4} + \frac{\pi}{2} (j-1)\right), \qquad j = 1, \dots, 4.$$
(60)

The effective action (18) in the momentum representation for this case can be written as

$$\beta\Omega_{kin} = \frac{i}{2} \int d\Omega \int \frac{KdK}{2\pi} \int_0^{2\pi} \frac{d\phi}{2\pi} \theta(\Omega, \mathbf{K}) [F^{\mathsf{R}}(\Omega, K) + F^{\mathsf{L}}(\Omega, K, \phi)] \theta(-\Omega, -\mathbf{K})$$
(61)

with the regular (compare with Eqs. (40) and (41))

$$F^{\mathrm{R}}(\Omega, K) = \frac{K^2}{4} \left(\frac{\sqrt{\pi v_F v_\Delta}}{6a} - \frac{2\ln 2}{\pi} \frac{v_F}{v_\Delta} T \right) - \frac{\Omega^2}{4} \frac{1}{a\sqrt{\pi v_F v_\Delta}}$$
(62)

and Landau, $F^{L}(\Omega, K, \phi)$, parts. It is possible to write down $F^{L}(\Omega, K, \phi)$ substituting (60) directly into (49) and (54), but to have a more transparent expression we would like to consider a more simple case $|\Omega|/v_F K \ll 1$. This condition is equivalent to $|\Omega|/P_j \ll 1$ if we assume that **K** is not *exactly* in the nodal or antinodal direction, so that we can replace the square roots in (49) and (54) by 1. Thus we exclude these two specific cases from the analysis below, although we allow ϕ to be arbitrary close to these directions [8]. Physically, the condition $\Omega/v_F K \ll 1$ is relevant if one, for instance, estimates the Landau damping for the BKT mode (43) because it follows from (43) that $|\Omega|/v_F K = \sqrt{\pi/(6\alpha_D)} \ll 1$. The last inequality follows from the estimates of [9] which show that in YBCO $\alpha_D \equiv v_F/v_{\Delta} = 14$ and in BSCCO $\alpha_D = 19$ (see below Table I). Thus we obtain

$$F^{\mathrm{L}}(\Omega, K, \phi) = -i\frac{\Omega^3}{K} \frac{\ln 2}{4\pi} \frac{T}{v_\Delta v_F^2} f_1\left(\frac{\Omega}{v_F K}, \phi\right) - i\Omega K \frac{\ln 2}{4\pi} \frac{T}{v_\Delta} f_2\left(\frac{\Omega}{v_F K}, \phi\right) + i\Omega^2 \frac{\ln 2}{2\pi} \frac{T}{v_F v_\Delta} f_3\left(\frac{\Omega}{v_F K}, \phi\right) , \qquad (63)$$

where

$$f_1\left(\frac{\Omega}{v_F K},\phi\right) = \frac{\alpha_D^{-2} \sin^2(\phi - \pi/4)}{\left[\cos^2(\phi - \pi/4) + \alpha_D^{-2} \sin^2(\phi - \pi/4)\right]^{3/2}} \Theta\left(|\cos(\phi - \pi/4)| - \frac{|\Omega|}{v_F K}\right) \\ + \frac{\alpha_D^{-2} \cos^2(\phi - \pi/4)}{\left[\sin^2(\phi - \pi/4) + \alpha_D^{-2} \cos^2(\phi - \pi/4)\right]^{3/2}} \Theta\left(|\sin(\phi - \pi/4)| - \frac{|\Omega|}{v_F K}\right),$$
(64)

$$f_{2}\left(\frac{\Omega}{v_{F}K},\phi\right) = \frac{\cos^{2}(\phi - \pi/4)}{\left[\cos^{2}(\phi - \pi/4) + \alpha_{D}^{-2}\sin^{2}(\phi - \pi/4)\right]^{1/2}}\Theta\left(\left|\cos(\phi - \pi/4)\right| - \frac{|\Omega|}{v_{F}K}\right) + \frac{\sin^{2}(\phi - \pi/4)}{\left[\sin^{2}(\phi - \pi/4) + \alpha_{D}^{-2}\cos^{2}(\phi - \pi/4)\right]^{1/2}}\Theta\left(\left|\sin(\phi - \pi/4)\right| - \frac{|\Omega|}{v_{F}K}\right)$$
(65)

and

$$f_{3}\left(\frac{\Omega}{v_{F}K},\phi\right) = \frac{\alpha_{D}^{-1}\sin(2\phi - \pi/2)}{\cos^{2}(\phi - \pi/4) + \alpha_{D}^{-2}\sin^{2}(\phi - \pi/4)}\Theta\left(|\cos(\phi - \pi/4)| - \frac{|\Omega|}{v_{F}K}\right) - \frac{\alpha_{D}^{-1}\sin(2\phi - \pi/2)}{\sin^{2}(\phi - \pi/4) + \alpha_{D}^{-2}\cos^{2}(\phi - \pi/4)}\Theta\left(|\sin(\phi - \pi/4)| - \frac{|\Omega|}{v_{F}K}\right).$$
(66)

The functions f_1 , f_2 and f_3 are obtained from (49), (54) and (56), respectively. Deriving (64) we used the assumption $|\Omega|/P_j \ll 1$ and kept only $\sin^2 \psi_j$ from (49) and $\sin \psi_j \cos \psi_j$ from (56). Nevertheless, we kept the Θ -functions which are present in (49), (54) and (56).

In Figs. 2, 3 and 4 we show the low temperature slopes of the Landau terms $\sim \Omega^3/K$, $\sim \Omega K$ and $\sim \Omega^2$ as a function of the direction in the plane. All that was said above, when we discussed the differences between the form of the Landau damping for the *d*- and *s*-wave cases, remains valid for the approximate expression (63).

As we mentioned in Sec. VII, the angular dependence described by f_1 (see Fig. 2) indeed coincides with the angular dependence of the ultrasonic attenuation [8]. In fact, if one removes the Θ -functions from (64) which affect for $\Omega/v_F K \to 0$ only a small region of directions, Eq. (64) reduces to the corresponding equation from [8]. One can notice that the f_3 term changes its sign depending on the direction of **K**. The reason for this is that the f_3 term originates from the mixed term given by Eqs. (34) and (37) (this term is in fact related to the current-density correlator which contributes only in the damping and not in the regular terms). The mixed term is sensitive not only to the absolute values for the velocities of the particles participating in scattering, but it also depends on their direction. We stress also that the analytical structure of the damping terms in (63) appears to be quite different from the dissipation introduced in [23] into the "phase only" action basing on the low frequency conductivity measurements.

Since f_1 and f_2 terms are odd functions of the frequency Ω , they integrate to zero in Ω_{kin} . The f_3 term is an even function of Ω , but it is also integrated to zero in Ω_{kin} due to the integration over ϕ . Nevertheless, the damping terms are manifested in the equation of motion and in the propagator of the BKT mode which is considered below.

Comparing Figs. 2 and 3, one can see that the function f_1 has more pronounced angular dependence than f_2 . We note, however, that by the absolute value both f_1 and f_2 terms are practically the same. This can be easily seen if we rewrite f_1 term as

$$\frac{\Omega^3}{K} \frac{\ln 2}{4\pi} \frac{T}{v_\Delta v_F^2} f_1\left(\frac{\Omega}{v_F K}, \phi\right) = \Omega K \left(\frac{\Omega}{v_F K}\right)^2 \frac{\ln 2}{4\pi} \frac{T}{v_\Delta} f_1\left(\frac{\Omega}{v_F K}, \phi\right) \approx \Omega K \frac{\ln 2}{24} \frac{T}{v_F} f_1\left(\sqrt{\frac{\pi}{6\alpha_D}}, \phi\right) , \tag{67}$$

where writing the last identity we explicitly used the ratio $\Omega/v_F K$ for the BKT mode at T = 0 given above. The f_3 term cannot be rewritten similarly to the f_1 term, because it should remain an even function of Ω , but it is possible to represent this term as

$$\Omega^2 \frac{\ln 2}{4\pi} \frac{T}{v_\Delta v_F^2} f_3\left(\frac{\Omega}{v_F K}, \phi\right) = v_F^2 K^2 \left(\frac{\Omega}{v_F K}\right)^2 \frac{\ln 2}{2\pi} \frac{T}{v_F v_\Delta} f_3\left(\frac{\Omega}{v_F K}, \phi\right) \approx K^2 \frac{\ln 2}{12T} f_3\left(\sqrt{\frac{\pi}{6\alpha_D}}, \phi\right), \tag{68}$$

In such a way following [4] we can write an approximate propagator of the BKT mode near T = 0 as

$$D_{\theta}^{R}(\Omega, \mathbf{K}) \approx \left\{ \frac{1}{4a\sqrt{\pi v_{F}v_{\Delta}}} \left[\Omega^{2} - K^{2} \left(\frac{\pi v_{F}v_{\Delta}}{6} - \frac{2\ln 2av_{F}}{\pi} \sqrt{\alpha_{D}}T + i \frac{\ln 2a\sqrt{\pi v_{F}v_{\Delta}}}{3} T f_{3} \left(\sqrt{\frac{\pi}{6\alpha_{D}}}, \phi \right) \right) + 2ia\gamma(\phi)T\Omega K \right] \right\}^{-1}$$
(69)

with

$$\gamma(\phi) = \frac{\ln 2}{2} \left[\frac{1}{6} \sqrt{\frac{\pi}{\alpha_D}} f_1\left(\sqrt{\frac{\pi}{6\alpha_D}}, \phi\right) + \sqrt{\frac{\alpha_D}{\pi}} f_2\left(\sqrt{\frac{\pi}{6\alpha_D}}, \phi\right) \right].$$
(70)

As discussed in [4] Eq. (69) has the form of a bosonic propagator with damping and its line-width has an explicit \mathbf{K} dependence. In contrast to the *s*-wave case, the width depends not only on the absolute value of $|\mathbf{K}|$, but also on the direction of \mathbf{K} . The angular dependence for $\gamma(\phi)$ is shown in Fig. 5.

Despite a simple form of the propagator (69), the corresponding effective wave operator (the transform of D_{θ}^{-1} to space and time) has a nonlocal form in coordinate space due to the presence of the damping term which depends on $|\mathbf{K}|$ [4].

IX. CONCLUDING REMARKS

It is very important to note that the collective phase excitations described by the propagator similar to (69) can and have indeed been studied experimentally. Indeed the measurements of the order parameter dynamical structure factor in the dirty Al films allowed to extract the dispersion relation of the corresponding mode and to investigate its temperature dependence [24]. Now there are some new questions which would be interesting to address from both experimental and theoretical points of view.

1. Taking into account the lattice effects and the dominance of the nodal excitations we have obtained that the velocity of the phase excitations at $T \to 0$ is given by $v_{\text{lat}} = v_F \sqrt{\pi/6\alpha_D}$ (see Eq. (43) and the discussion after Eq. (23)). This expression appears to be quite different from the well-known continuum result, $v_{\text{cont}} = v_F/\sqrt{2}$. The estimates of the velocities v_{cont} and v_{lat} obtained from the values v_F and α_D [9] are presented in Table I. It is seen from these estimates that the difference between the description proceeding from continuum and lattice models should be observable.

2. The measurements of the low temperature dependence of the BKT mode velocity, v(T) would allow to extract the parameter α_D and compare it with the existing estimates [9]. We note that the simple coefficient $\ln 2/(2\pi)\alpha_D$ in (41) becomes renormalized when the Fermi-liquid corrections are taken into account [6]. The value of these corrections for cuprates is still under discussion [9] and other possibilities to estimate these corrections would be very desirable. 3. Finally, the measurements could also confirm the presence of a strong damping at low temperatures predicted in

this paper. This might give one more proof for the presence of ungapped pieces on the Fermi surface. To summarize, we have considered the "phase only" effective action for so called *neutral (or uncharged)* fermionic superfluid with d- and s-wave pairing in 2D. When the damping terms are included into this action, it appears to be non-local in coordinate space. To consider a charged superfluid it is necessary to combine the approaches used in the present paper and in [10] to consider the Landau damping in the presence of Coulomb interaction. It is known that its presence drastically modifies the collective excitations in superconductors transforming the sound-like Bogolyubov mode into the plasma excitations [20]. As pointed out in [10] if the plasmon is at finite frequency at $\mathbf{K} \to 0$, the Landau damping does not occur since when Ω is finite and $\mathbf{K} \to 0$ it is impossible to satisfy Čerenkov condition discussed above. However, a very small value of the plasma frequency in HTSC suggests that the Landau damping may still be relevant when \mathbf{K} is nonzero and the Čerenkov condition can be satisfied. Furthermore, as discussed in [25] if under a certain condition the frequency of the phase excitations is sufficiently low, the normal electron fluid may screen completely the associated electric field, thereby making the theory of uncharged superconductor applicable. Thus the corresponding damping terms should be included in the "phase only" actions which are used to describe *d*-wave superconductors.

X. ACKNOWLEDGEMENTS

We gratefully acknowledge Dr. E.V. Gorbar and especially Prof. V.P. Gusynin for careful reading of the manuscript and valuable suggestions. We thank Prof. P. Martinoli for stimulating discussion and for bringing the papers [24, 25] to our attention. S.G.Sh. is grateful to the members of the Institut de Physique, Université de Neuchâtel for hospitality. This work was supported by the research project 2000-061901.00/1 and by the SCOPES-project 7UKPJ062150.00/1 of the Swiss National Science Foundation. V.M.L. also thanks NATO grant CP/UN/19/C/2000/PO (Program OUT-REACH) for partial support and Centro de Fisica do Porto (Portugal) for hospitality.

- [1] E. Abrahams, T. Tsuneto, Phys. Rev. **152**, 416 (1966).
- [2] L.P. Gor'kov, Zh. Éksp. Teor. Fiz. 36, 1918 (1959) [Sov. Phys. JETP 9, 1364 (1959)].
- [3] I.J.R. Aitchison, D.J. Lee, Phys. Rev. B 56, 8303 (1997).
- [4] I.J.R. Aitchison, G. Metikas, D.J. Lee, Phys. Rev. B 62, 6638 (2000).
- [5] W.N. Hardy, D.A. Bonn, D.C. Morgan, et al. Phys. Rev. Lett. 70, 3999 (1993).
- [6] A.C. Durst, P.A. Lee, Phys. Rev. B 62, 1270 (2000).
- [7] A.G. Sitenko, V.M. Mal'nev, Basics of plasma theory, Naukova Dumka, Kiev, 1994 (in Ukrainian).
- [8] I. Vekhter, E.J. Nikol, J.P. Carbotte, Phys. Rev. B 59, 7129 (1999).
- [9] M. Chiao, R.W. Hill, C. Lupien, et al. Phys. Rev. B 62, 3554 (2000).
- [10] A. Paramekanti, M. Randeria, T.V. Ramakrishnan, S.S. Mandal, Phys. Rev. B 62, 6786 (2000).
- [11] V.P. Gusynin, V.M. Loktev, and S.G. Sharapov, JETP Lett. 65, 182 (1997); JETP 88, 685 (1999).
- [12] H. Kleinert, Fortschritte der Physik 26, 565 (1978).
- [13] E.V.Gorbar, V.M. Loktev, V.S. Nikolaev Sverkhprovodimost': Fiz., Khim., Tekhn. 7 (1994) 1-12 [Engl. trans.: Superconductivity: Physics, Chemistry, Technology (1994) 1-12].
- [14] Th. Meintrup, T. Schneider, H. Beck, Europhys. Lett. 31, 231 (1995).
- [15] V.M. Loktev, R.M. Quick and S.G. Sharapov, Physics Reports, in press; Preprint cond-mat/0012082.
- [16] We stress that this field is Grassmann variable since it satisfies the appropriate anti-commutation algebra (see Refs. in [15]). The transformation (8) can be also regarded as a gauge transformation.
- [17] P. Ao, D.J. Thouless, X.-M. Zhu, Preprint cond-mat/9312099.
- [18] S. De Palo, C. Castellani, C. Di Castro, B.K. Chakraverty, Phys. Rev. B 60, 564 (1999).
- [19] R.M. Quick, S.G. Sharapov, Physica C **301**, 262 (1998).
- [20] J.R. Schrieffer, Theory of Superconductivity, Benjamin, New York, 1964
- [21] A.J. Leggett, Physica Fennica 8, 125 (1973).
- [22] It is the 2D analog of the well-known 3D Bogolyubov-Anderson mode [20]. The presence of this mode in 2D does not imply that there is a breaking of the continuous symmetry in 2D (see, e.g. [11], V.P. Gusynin, V.M. Loktev, and S.G. Sharapov, JETP Lett. **69**, 141 (1999); JETP **90**, 993 (2000) and the detail in [15]) and U(1) symmetry remains in fact unbroken up to $T \equiv 0$.

- [24] R.V. Carlson, A.M. Goldman, Phys. Rev. Lett. 34, 11 (1975).
- [25] G. Brieskorn, M. Dinter, H. Schmidt, Sol. St. Comm. 15, 757 (1974).

TABLE I: The Fermi velocities v_F and anisotropies of the Dirac spectrum, α_D of YBa₂Cu₃O_{6.9} and Bi₂Sr₂CaCu₂O₈ at optimal doping from [9]. The velocities of the phase excitations for the continuum, v_{cont} and lattice, v_{lat} limits at T = 0.

	v_F , $\times 10^7$ cm/s	α_D	$v_{\rm cont}, \times 10^7 {\rm sm/s}$	$v_{\rm lat}, \times 10^6 {\rm sm/c}$
YBCO	2.5	14	1.77	4.8
BSCCO	2.5	19	1.77	4.2

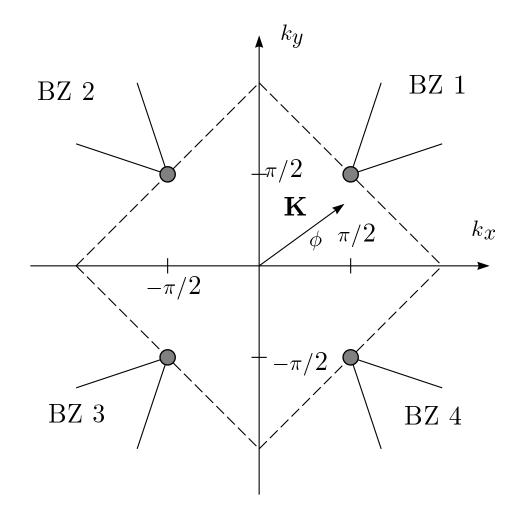


FIG. 1: For $\mu = 0$ the Fermi surface (dotted line) represents the points where $\varepsilon(\mathbf{k}) = -2t(\cos k_x + \cos k_y) = 0$ (in the units where the lattice constant a = 1). There are four nodes centered at $(\pm \pi/2, \pm \pi/2)$ around which the energy spectrum is linearized. The corresponding nodal sub-zones (see Eq. (25)) are called BZ j with $j = 1, \ldots, 4$. The Landau damping develops only if the direction of the phason momentum \mathbf{K} is within one of the "cones". The size of these cones is dependent on the ratio $c = \Omega/v_F K$, so that the cones shrink as $|c| \to 1$.

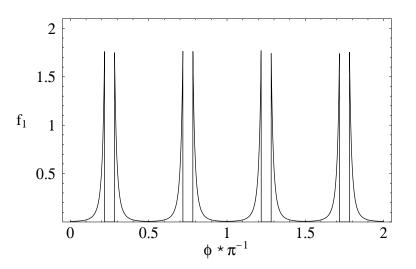


FIG. 2: The angular dependence, $f_1\left(\frac{\Omega}{v_F K},\phi\right)$ of the Landau term $\sim \Omega^3/K$ for $\alpha_D = 20$ and $|\Omega|/v_F K = 0.1$.

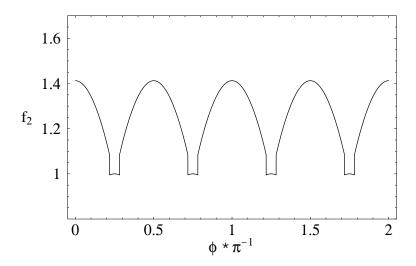


FIG. 3: The angular dependence, $f_2\left(\frac{\Omega}{v_F K},\phi\right)$ of the Landau term $\sim \Omega K$. The parameters α_D and $|\Omega|/v_F K$ are the same as in Fig. 2.

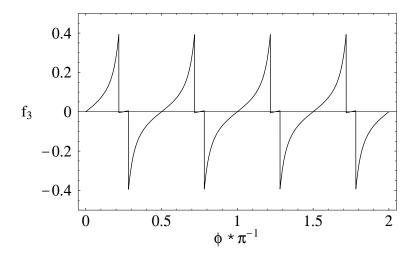


FIG. 4: The angular dependence, $f_3\left(\frac{\Omega}{v_F K},\phi\right)$ of the Landau term $\sim \Omega K$. The parameters α_D and $|\Omega|/v_F K$ are the same as in Fig. 2.

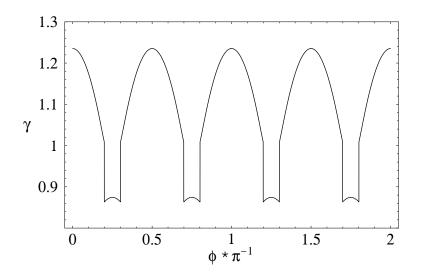


FIG. 5: The angular dependence of the decay constant $\gamma\left(\frac{\Omega}{v_F K},\phi\right)$ in θ -propagator (69) for $\alpha_D = 20$ and $|\Omega|/v_F K = \sqrt{\frac{\pi}{6\alpha_D}} \simeq 0.16$.