Is the orbital polarization ansatz justified?

M.C. Desjonquères^{*}, C. Barreteau^{*}, G. Autès^{*}, D. Spanjaard[†]

*CEA Saclay, DSM/DRECAM/SPCSI, Bâtiment 462, F-91191 Gif sur Yvette, France and

[†]Laboratoire de Physique des Solides, Université Paris Sud, Bâtiment 510, F-91405 Orsay, France

(Dated: December 2, 2024)

The validity of the Orbital Polarization Ansatz (OPA) is discussed on the model of a Fe monatomic wire described in the tight-binding method. The intra-atomic electronic interactions are treated in the Hartree-Fock (HF) scheme either by keeping all terms in the decoupling or by making usual approximations. The comparison between the orbital magnetic moments and magneto-crystalline anisotropy energies obtained with simplified Hamiltonians including the OPA and the full HF scheme reveals that, if the OPA leads to fairly good results when the spin magnetization is saturated even though some discrepancies exist in the band structure, it is not justified in the unsaturated case.

PACS numbers:

There is nowadays a growing interest in the determination of the orbital magnetic moment \mathbf{L} in ferromagnetic transition metals motivated by the development of X-ray magnetic circular dichroism experiments. In the bulk, it is well known that \mathbf{L} is quenched as a result of strong electron delocalization and crystal field effects compared with those of intra-atomic Coulomb interactions. When the dimensionality or coordination is reduced, the influence of these interactions, responsible for Hund's rules in the free atom, becomes more and more important and both the spin and orbital magnetic moments increase. This is seen in experiments on chains of Co atoms at step edges of Pt(997)[1] and Co single atoms or nanoparticles deposited on Pt(111) in which orbital moments as large as $1.1\mu_B$ per atom have been measured[2].

On the theoretical side, in the Local Spin Density Approximation (LSDA) or in simplified tight-binding (TB) Hartree-Fock (HF) schemes the intra-atomic Coulomb interactions are treated in an average manner so that the distribution of electrons between the orbital states of opposite magnetic quantum numbers m is not described correctly. As a result these approximations yield underestimated values of L, even though these values increase when the dimensionality is lowered. Eriksson et al. [3] have proposed to correct for this effect by adding a term proportional to $-\widehat{\mathbf{L}}^2/2$ in the Hamiltonian, treated in mean-field, which will be referred to as Orbital Polarization Ansatz (OPA) in the following. The effect of this term is obviously to increase $\langle \mathbf{L} \rangle$. A more rigorous way of obtaining both the spin and orbital moments is to solve the HF equations by taking into account all intra-atomic terms in the decoupling with all matrix elements of the Coulomb interaction $U_{\gamma_1\gamma_2\gamma_3\gamma_4} = \langle \gamma_1(\boldsymbol{r}), \gamma_2(\boldsymbol{r'}) | \frac{e^2}{|\boldsymbol{r}-\boldsymbol{r'}|} | \gamma_3(\boldsymbol{r}), \gamma_4(\boldsymbol{r'}) \rangle$, where γ_i are atomic orbitals, expressed in terms of the three Racah parameters A, B and C, for d electrons [4] and a system of homonuclear atoms. Starting from this Hamiltonian Solovyev et al. [5] have shown, in an elegant work, that the OPA cannot be derived analytically from the HF Hamiltonian except in some very special cases and that, even

in the latter, the proportionality factor is not B as usually assumed but 3B/2. Very recently Nicolas et al.[6] have discussed the effect of orbital polarization, using either a Stoner-like TB Hamiltonian with the OPA or an HF Hamiltonian in which the one and two orbital matrix elements of the Coulomb interaction are treated exactly in the spherical harmonics (SH) basis but three and four orbital terms are neglected. These latter terms depend both on B and C in the SH basis which results in a symmetry breaking that they claim to overcome by averaging over different orbital basis. On the opposite, a recent work by Xiangang Wan *et al.*[7] is based on a complete HF decoupling. However their effective intra-atomic potential (see Eq.4 of their work) is the same as in LSDA+U while the TB part of their total Hamiltonian is not spin polarized. As a result when the approximations leading to the Stoner model are carried out in their Eq.4, it does not lead to the correct Stoner parameter.

The aim of this paper is to compare, on the simple model of a monatomic wire, the results given by the full HF decoupling and two currently used simplified Hamiltonians corrected or not by the OPA term. We use a TB model in a minimal orthogonal basis set of d valence orbitals $|i, \gamma, \sigma\rangle = |i, \gamma\rangle \otimes |\sigma\rangle$, of spin σ and orbital γ centered at site *i*. In the following γ will either denote cubic harmonics (CH) ($\gamma = \lambda = d_{xy}, d_{yz}, d_{zx}, d_{x^2-y^2}, d_{3z^2-r^2}$) or spherical harmonics ($\gamma = m = -2, -1, 0, 1, 2$). Our Hamiltonian H can be expressed as the sum of a standard one-body TB Hamiltonian H_0 (determined by the bare d level ε_0 , and hopping integrals) and an electronelectron interaction Hamiltonian H_{int} in which only onsite electron-electron interactions are considered. The standard Hartree Fock decoupling leads to the oneelectron Hamiltonian (denoted as HF1) which, in the second quantization formalism can be written

$$H_{\rm int}^{\rm HF1} = \sum_{\substack{i\gamma_1\gamma_2\gamma_3\gamma_4\\\sigma\sigma'}} \left(U_{\gamma_4\gamma_2\gamma_3\gamma_1} \langle c_{i\gamma_4\sigma}^{\dagger} c_{i\gamma_3\sigma} \rangle c_{i\gamma_2\sigma'}^{\dagger} c_{i\gamma_1\sigma'} - U_{\gamma_4\gamma_2\gamma_1\gamma_3} \langle c_{i\gamma_4\sigma}^{\dagger} c_{i\gamma_3\sigma'} \rangle c_{i\gamma_2\sigma'}^{\dagger} c_{i\gamma_1\sigma} \right)$$
(1)

The expressions of the matrix elements $U_{\gamma_1\gamma_2\gamma_3\gamma_4}$ obviously depend on the atomic basis, but the resolution of the full Hartree-Fock Hamiltonian (namely without any approximation) must lead to the same results whatever the basis. However, the use of CH is quite attractive for discussing the OPA since in this basis the three and four orbital matrix elements of the electron-electron interaction are proportional to the Racah parameter B only[4]. Moreover in CH the different values of the two orbital matrix elements $U_{\lambda\mu\lambda\mu}$ and $U_{\lambda\mu\mu\lambda}$ ($\lambda \neq \mu$) only differ by terms proportional to B. The average values: (1/4) $\sum_{\mu,\mu\neq\lambda} U_{\lambda\mu\lambda\mu}$ and (1/4) $\sum_{\mu,\mu\neq\lambda} U_{\lambda\mu\mu\lambda}$ are independent of λ and are given by U = A - B + C and J = 5B/2 + C[8] while the one orbital terms $U_{\lambda\lambda\lambda\lambda}$ are all equal to U + 2J. This leads us to define (U, J, B) as a new set of parameters. The two orbital terms $U_{\lambda\mu\lambda\mu}$ (resp. $U_{\lambda\mu\mu\lambda}$) can then be expressed in terms of U and B (resp. J and B) while the three and four orbital terms are proportional to B only. As already stated, this is no longer true in the SH basis.

When B is neglected in the above Hamiltonian HF1, we recover the model (hereafter referred to as HF2) that has been used in our previous studies[9] $(U_{\lambda\mu\lambda\mu} = U$ and $U_{\lambda\mu\mu\lambda} = J$ for any pair of different orbitals λ and μ and no three and four orbital terms) in which spin-flip terms were omitted since the spin-orbit coupling interaction was not taken into account. Starting from this Hamiltonian, keeping only the diagonal terms and replacing each orbital population of a given spin by its average value, leads to a Stoner-like Hamiltonian (called HF3) that we have also investigated since it has widely been used in the literature[10]:

$$H_{\rm int}^{\rm HF3} = \sum_{i\lambda,\sigma} (U_{\rm eff} N_i - \sigma I M_i/2) c_{i\lambda\sigma}^{\dagger} c_{i\lambda\sigma}.$$
 (2)

In this hamiltonian I = (U + 6J)/5 is the Stoner parameter while N_i and M_i are, respectively, the total charge and moment on site *i*. U_{eff} is equal to (9U - 2J)/10 if one derives HF3 from HF2 as explained above. Since here we are interested in systems with geometrically equivalent atoms (i.e., $N_i = N, M_i = M$) we can choose the energy zero in all hamiltonians as $\varepsilon_0 + U_{\text{eff}}N$ so that the first term in Eq.(3) disappears from the total hamiltonian HF3.

The spin magnetism is governed by the Stoner parameter I that will be kept constant in all our calculations and determined so that it reproduces the experimental value in the bulk bcc phase.

From the above discussion it is clear that HF2 differs from HF1 by terms proportional to B, this is also true for HF3 as far as this hamiltonian is justified. Eriksson *et* al.[3] have proposed to introduce an OPA term to account for this difference. This term is written in meanfield $\Delta E_{\rm OP} = -\frac{1}{2}B\sum_i \langle L_i \rangle^2$ which reduces to $-\frac{1}{2}B\sum_i \langle L_{iz} \rangle^2$ when the spin and orbital moments have the same quantization axis z (which is strictly verified along high symmetry directions). The corresponding Hamiltonian is then:

$$H_{\rm OP} = -B \langle L_z \rangle \sum_{i\gamma\gamma'} [L_z]_{\gamma\gamma'} c^{\dagger}_{i\gamma\sigma} c_{i\gamma'\sigma} \tag{3}$$

where $[L_z]_{\gamma\gamma'}$ are the matrix elements of the local orbital moment operator L_{iz} . $[L_z]_{\gamma\gamma'}$ is spin independent and diagonal in the SH basis when the orbital momentum quantization axis of the SH orbitals is rotated so that it coincides with the spin quantization axis. This is no longer true if the SH orbital momentum axis is along a crystallographic axis which is not parallel to the spin quantization axis, or when $[L_z]_{\gamma\gamma'}$ is expressed in the CH basis. Finally the last term of our Hamiltonian takes into account the intra-atomic spin-orbit interactions determined by the spin-orbit coupling parameter ξ .

A monatomic wire of a transition metal is a handy system to compare the results given by the various models described above. The parameters of the model are chosen to mimic Fe which is assumed to have N = 7 valence d electrons per atom in the bulk as well as in the wire. The hopping integrals $dd\sigma$, $dd\pi$ and $dd\delta$ are chosen proportional to (-6,4,-1) and decrease with the interatomic distance according to a R^{-5} law. The numerical value of $dd\sigma$ is fitted to the bulk d band width of Fe $(W_d = 6 \text{eV})$ which leads to $dd\sigma = -0.749 \text{eV}$ at the bulk nearest neighbor distance (d=4.7a.u.). First and second nearest neighbor hopping integrals have been taken into account. The Stoner parameter is I = 0.67 eV. The spinorbit coupling parameter is taken from a previous work $(\xi = 0.06 \text{eV})[11]$. It is well known that the parameter U is strongly screened in metals. In particular in a recent paper Solovyev[12] has shown that this parameter is almost independent of the bare interaction. From Fig.1 of this reference it can be deduced that $U \simeq J$ in Fe[13]. In that case I = 7J/5 so that U = J = 0.48eV, a numerical value in good agreement with that given by Solovyev. Finally, as in previous works [12], we have taken B = 0.14J[8].

When applied to bulk Fe, the complete HF decoupling yields $\langle 2S_z \rangle = 2.12\mu_B$ and $\langle L_z \rangle = 0.08\mu_B$ when B = 0(HF2 model), and $\langle 2S_z \rangle = 2.11\mu_B$ and $\langle L_z \rangle = 0.12\mu_B$ when B is taken into account (HF1 model). Then, we have compared the results derived from the five models (HF1, HF2 and HF3 with and without H_{OP}) for the spin and orbital moments with magnetizations along the wire $(\theta = 0)$ and perpendicular to it $(\theta = \pi/2)$ and the corresponding magnetocrystalline anisotropy energy (MAE) $\Delta E = E_{tot}(\theta = \pi/2) - E_{tot}(\theta = 0)$ where E_{tot} is the total energy per atom of the system. Two interatomic distances have been considered: the bulk interatomic distance at which the spin magnetization is saturated and a shorter distance (4.25a.u.) corresponding to unsaturated spin moments. The results are given in Table 1.

	HF1	HF2	HF2	HF3	HF3
			OPA		OPA
d = 4.7a.u.					
$\langle 2S_z(0)\rangle$	3	3	3	3	3
$\langle 2S_z(\pi/2)\rangle$	3	3	3	3	3
$\langle L_z(0) \rangle$	1.45	0.37	1.31	0.37	1.31
$\langle L_z(\pi/2) \rangle$	0.49	0.25	0.61	0.25	0.60
MAE	23.4	0.7	22.3	0.6	22.3
d = 4.25a.u.					
$\langle 2S_z(0)\rangle$	1.51	1.24	1.23	0.94	0.78
$\langle 2S_z(\pi/2)\rangle$	1.51	1.23	1.24	0.93	0.94
$\langle L_z(0) \rangle$	0.33	0.19	0.39	0.24	1.07

 $\langle L_z(\pi/2) \rangle$

MAE

TABLE I: The spin ($\langle 2S_z \rangle$) and orbital ($\langle L_z \rangle$) magnetic moments (in μ_B per atom) for a monatomic Fe wire and two magnetization orientations (parallel ($\theta = 0$) and perpendicular ($\theta = \pi/2$) to the wire) and the corresponding magnetocrystalline anisotropy MAE $(E_{tot}(\pi/2) - E_{tot}(0))$ in meV per atom for two interatomic distances.

1.5

0.21 0.10 0.18

-0.3

-0.7

0.08

0.0

0.15

6.2

Let us first discuss the wire at the bulk interatomic distance. All models agree to predict saturated spin magnetization, i.e., the spin magnetic moment is $3\mu_B$ to less than a few $10^{-3}\mu_B$. As a consequence the effective atomic orbital levels with down spin are identical in HF2 and HF3 models since U = J. This is no longer true for the up spin orbitals for which the atomic levels are orbital dependent with HF2 and not with HF3. However the average atomic level is the same in both models. Therefore the orbital moment, which arises only from the spin down band, the spin up band being filled, is almost identical in both models similarly to the total energy (see Table 1). As expected the orbital moments for both magnetization orientations and the associated MAE, even though reinforced compared to the bulk ones, are largely underestimated by the HF2 and HF3 models with B = 0 compared to those predicted by the complete HF decoupling (HF1). When the OPA term is added to the HF2 and HF3 hamiltonians, the results given by the latter models become in fair agreement with those obtained from HF1 for the orbital moment while the MAE is well reproduced.

The above trends completely change when the interatomic distance is shortened to 4.25a.u.. It is first seen that the spin moment depends on the model. In this respect the HF2 model is much better than the HF3 one. Moreover, taking into account the OPA term leads to an increase of the orbital moments for both magnetization orientations which are rather close to the HF1 results for HF2 but not for HF3.

To summarize this discussion we can state that the OPA is rather good for saturated spin magnetization 3

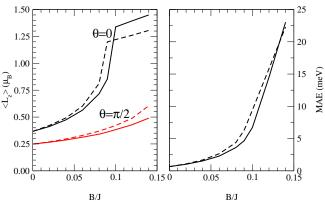


FIG. 1: $\langle L_z \rangle$ and MAE as a function of B/J from HF1 and HF2 (HF3 results are undistinguishable from the HF2 ones) for a magnetic Fe monatomic wire (d = 4.7a.u.).

while for the unsaturated case it leads to results depending critically on the approximations made concerning the electron-electron interaction hamiltonian. In order to verify that the good performance of the OPA for the saturated spin magnetization is not due to the particular value of B, we have studied the variation of $\langle L_z \rangle$ at $\theta = 0$ and $\theta = \pi/2$ and the associated MAE as a function of the ratio B/J. The results (Fig.1) show that the OPA gives the right trends on the full domain of B/J values that we have investigated. In particular an abrupt variation of $\langle L_z \rangle$ at $\theta = 0$ occurs around a critical value of $B/J \simeq 0.09$ above which the upper δ band (the corresponding eigenfunctions being mostly linear combinations of SH with |m| = 2) of minority spin becomes empty.

Even if the OPA works reasonably in the saturated spin magnetization case for determining $\langle L_z \rangle$ and the MAE, this does not mean that it reproduces the band structure correctly. Let us first note that for $\theta = 0$, the eigenfunctions have a largely dominating single SH character while at $\theta = \pi/2$ they are almost pure single CH orbitals. The band structures corresponding to HF1 and HF2 are drawn in Fig.2 (the band structure of HF3 is close to that of HF2). At first sight they look quite similar. However a closer examination reveals some differences. Let us first comment on the majority spin bands at $\theta = 0$. While the splittings of the |m| = 2 (δ) and |m| = 1 (π) bands are respectively given by 2ξ and ξ with the HF1 model, they become $2\xi - 4B\langle L_z \rangle$ and $\xi - 2B\langle L_z \rangle$ with both the HF2 and HF3 models, respectively. In addition the mcharacter of the bands is reversed, i.e., the m=2(1) band is above the m=-2(-1) band in the HF1 while it is the opposite with the HF2 and HF3 models. This inversion does not occur in the minority spin bands and the splittings of the δ and π bands are not exactly the same with the HF2 and HF3 as with the HF1 models. At $\theta = \pi/2$ all models agree that for U = J there are almost no band

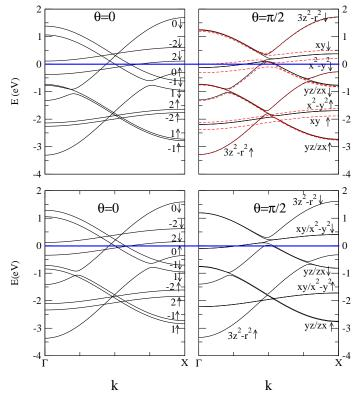


FIG. 2: HF1 (top) and HF2 (bottom) band structure (referred to the Fermi level) for a magnetic Fe monatomic wire (d = 4.7au) with a magnetization parallel ($\theta = 0$) and perpendicular ($\theta = \pi/2$) to the wire. All results are obtained for U/J = 1 and B = 0.14J save for the dotted band structure of the the top right panel obtained for U/J = 1.34 and B = 0.14J.

splittings and that the removals of degeneracy around the midpoint between Γ and X are more pronounced in the minority bands than in the majority ones.

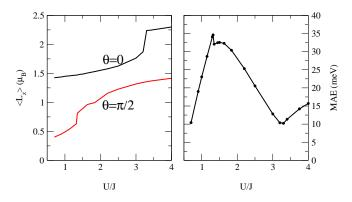


FIG. 3: $\langle L_z \rangle$ and MAE as a function of U/J from HF1 for a magnetic Fe monatomic wire (d = 4.7 au).

Finally it is interesting to study the variation of $\langle L_z \rangle$ and of the MAE with the HF1 model when the ratio U/J is varied by keeping the Stoner parameter fixed. Indeed this ratio is not perfectly known. The results are shown in Fig.3. Abrupt variations of $\langle L_z \rangle$ are observed at $U/J \simeq 1.34$ when $\theta = \pi/2$ and $U/J \simeq 3.25$ when $\theta = 0$. They correspond respectively to the occurrence of a splitting of the δ bands (see Fig.2) and to the complete filling of the lowest δ band of minority spin. These abrupt changes of $\langle L_z \rangle$ are associated with a change of sign of the variation of the MAE as a function of U/J.

In conclusion we have studied orbital polarization effects for a Fe monatomic wire with various HF Hamiltonians in a tight-binding scheme: a full HF Hamiltonian (HF1) including all the Coulomb interaction matrix elements, a simplified one (HF2) neglecting the Racah parameter B, and finally a Stoner-like Hamiltonian (HF3). OPA has then been reintroduced in HF2 and HF3 as proposed by Eriksson *et al*[3]. A satisfactory agreement with HF1 is then obtained for the orbital moment and the magneto-crystalline anisotropy energy in a saturated system. Noticeable differences however appear in the band structure since some splitting and band characters are wrongly reproduced by HF2+OPA and HF3+OPA. This fair agreement strongly deteriorates when dealing with an unsaturated system, especially with the Stoner-like model which underestimates the spin moment and overestimates the anisotropy of the orbital moment and of the energy with respect to HF1. We are now planning to generalize the HF1 model to the study of systems with much more complex geometries (surfaces, clusters, break junctions) and in a realistic s, p and d basis set.

- [1] P. Gambardella et al., Nature 416, 301 (2002).
- [2] P. Gambardella *et al.*, Science **300**, 1130 (2003).
- [3] O. Eriksson, M.S.S. Brooks and B. Johansson, Phys. Rev. B 41, 9087 (1990).
- [4] J.S. Griffith, The theory of transition-metal ions, Cambridge University Press, London (1961).
- [5] I.V. Solovyev, A.I. Liechtenstein and K. Terakura, Phys. Rev. Lett. 80, 5758 (1998).
- [6] G. Nicolas, J. Dorantes-Davilá and G.M. Pastor, Comp. Mat. Sci. 35, 292 (2006).
- [7] Xiangang Wan et al., Phys. Rev. B 69, 174414 (2004).
- [8] Note that our definition of the average Coulomb and exchange interactions differs from the one chosen by Anisimov (U_A, J_A) (V.I. Anisimov *et al.*, Phys. Rev. B **48**, 16929 (1993)). The relations between U, J and U_A , J_A are: $U_A = U + 2J/5$; $J_A = 7J/5$
- [9] C. Barreteau *et al.*, Phys. Rev. B **61**, 7781 (2000).
- [10] F. Aguilera-Granja, J.M. Montejano-Carrizalez and R.A. Guirado-Lopez, Phys. Rev. B 73, 115422 (2006).
- [11] G. Autès et al., J. Phys.: Condens. Matter 18, 1 (2006).
- [12] I.V. Solovyev, Phys. Rev. Lett. **95**, 267205 (2005).
- [13] Note that in Solovyev work U denotes $U_{\lambda\lambda\lambda\lambda}$ and thus corresponds to U + 2J with our definition of U and J.