

INSTITUT NATIONAL DE RECHERCHE EN INFORMATIQUE ET EN AUTOMATIQUE

# A Flexible Bandwidth Reservation Framework for Bulk Data Transfers in Grid Networks

Bin Bin Chen — Pascale Primet

N° ????

June 2006

Thème NUM

apport de recherche



# A Flexible Bandwidth Reservation Framework for Bulk Data Transfers in Grid Networks

Bin Bin Chen , Pascale Primet

Thème NUM — Systèmes numériques Projets RESO

Rapport de recherche n°???? — June 2006 — 26 pages

**Abstract:** In grid networks, distributed resources are interconnected by wide area network to support compute and data-intensive applications, which require reliable and efficient transfer of gigabits (even terabits) of data. Different from best-effort traffic in Internet, bulk data transfer in grid requires bandwidth reservation as a fundamental service. Existing reservation schemes such as RSVP are designed for real-time traffic specified by reservation rate, transfer start time but with unknown lifetime. In comparison, bulk data transfer requests are defined in terms of volume and deadline, which provide more information, and allow more flexibility in reservation schemes, i.e., transfer start time can be flexibly chosen, and reservation for a single request can be divided into multiple intervals with different reservation rates. We define a flexible reservation framework using time-rate function algebra, and identify a series of practical reservation scheme families with increasing generality and potential performance, namely, FixTime-FixRate, FixTime-FlexRate, FlexTime-FlexRate, and Multi-Interval. Simple heuristics are used to select representative scheme from each family for performance comparison. Simulation results show that the increasing flexibility can potentially improve system performance, minimizing both blocking probability and mean flow time. We also discuss the distributed implementation of proposed framework.

Key-words: Reservation, grid, bulk data transfer, flexibility

# Un cadre flexible de réservation de bande passante pour les transferts massifs dans les réseaux de grille

Résumé : Dans les réseaux de grilles, les ressources distribuées sont interconnectées par des réseaux longues distance pour exécuter des applications intensives de calcul ou de traitement de données, qui nécessitent des transferts fiables et efficaces de volumes de données de l'ordre de plusieurs gigaoctets ou teroctets. Le transferts massifs dans les grilles, contrairement au trafic "best effort" de l'Internet, requierent un service de réservation de bande-passante. Les schémas de réservation existants, tels RSVP, ont été conçus pour du trafic temps-réel et pour lequel on spécifie un débit réservé, une date de début de transfert mais on ne précise pas la durée. En comparaison, les transferts massifs de grilles sont définis en termes de volumes et de date limite, ce qui offre plus d'informations et autorise des schémas de réservation plus flexibles. Le début effectif du transfert peut être choisi, une réservation pour une même requête peut être divisés en plusieurs intervals avec des débits réservés différents. Nous définissons un cadre flexible de réservation de bande passante à l'aide d'une algèbre de fonctions temps-débit et identifions une série de familles de schémas de réservation, que nous nommons FixTime-FixRate, FixTime-FlexRate, FlexTime FlexRate, et Multi-Interval, présentant une généralité et un potentiel de performance croissants. Des heuristiques simples sont utilisées pour sélectionner un schéma représentatif dans chaque famille pour comparer les performances. Les résultats de simulation montrent que l'augmentation de la flexibilité peut potentiellement augmenter les performances du système, minimiser la probabilité de blocage et la durée moyenne des flux. Nous discutons aussi de l'implantation distribuée du cadre proposé.

Mots-clés : Réservation, grille, transferts massifs, flexibilité

## 1 Introduction

Grid computing is a promising technology that brings together large collection of geographically distributed resources (e.g., computing, storage, visualization, etc.) to build a very high performance computing environment for compute and data-intensive applications [7]. Grid networks connect multiple sites, each comprising a number of processors, storage systems, databases, scientific instruments, and etc. In grid applications, like experimental analysis and simulations in high-energy physics, climate modeling, earthquake engineering, drug design, and astronomy, massive datasets must be shared by a community of researchers distributed in different sites. These researchers transfer large subsets of data across network for processing. The *volume* of dataset can usually be determined from task specification, and a strict *deadline* is often specified to guarantee in-time completion of the whole task, also to enforce efficient use of expensive grid resources, not only network bandwidth, but also the co-allocated CPUs, disks, and etc.

While Internet bulk data transfer works well with best-effort service, high-performance grid applications require bandwidth reservation for bulk data transfer as a fundamental service. Besides strict deadline requirement and expensive co-allocated resources as we discussed above, the *smaller multiplexing level* of grid networks compared to Internet also serves as a main driving force for bandwidth reservation. In Internet, the source access rates are generally much smaller (2*Mbps* for DSL lines) than the backbone link capacity (hundreds to thousands of Mbps, say). Coexistence of many active flows in a single link smoothes the variation of arrival demands due to the law of large number, and the link is not a bottleneck until demand attains above 90% of its capacity [13]. Thus no proactive admission control is used in Internet for bulk data transfer. Instead, distributed transport protocols, such as TCP, are used to statistically share available bandwidth among flows in a "fair" way. Contrarily, in grid context, the capacity of a single source (c = 1Gbps) is comparable to the capacity of bottleneck link. For a system with small multiplexing level, if no pro-active admission control is applied, burst of load greatly deteriorates the system performance.

A concrete example is given in Section 2 to demonstrate the importance of resource reservation for grid networks. Through the example, we also show that existing RSVP-type framework is not flexible enough for bulk data transfer reservation. In Section 3, we define a flexible reservation framework using time-rate function algebra. Section 4 identifies a series of practical reservation scheme families with increasing generality, and we use simple heuristics to select representative scheme from each family. In Section 5, simulation result of chosen schemes are presented and the impact of flexibility is analyzed. A distributed architecture is proposed in Section 6. In Section 7, we briefly review related works on bandwidth reservation. Finally, we conclude in Section 8.

## 2 Motivation

In Figure 1, we simulate a single link with capacity C. Bulk data transfer requests arrive according to a Poisson process with parameter  $\lambda$ . Request volume is independent of arrival time, and follows an exponential distribution with parameter  $\mu$ . Simulations with other arrival processes and traffic volume distributiones reveal similar trend, which are not presented here for brevity. Load  $\rho = \lambda/(C * \mu)$ . Requests have maximal transfer rate  $R_{max}$ . In Internet setting  $R_{max}^{Internet} = C/100$ , and in grid setting  $R_{max}^{grid} = C/10$ . Ideal transport protocol is assumed, so that if there are no more than  $C/R_{max}$  active flows, all of them transfer at full rate  $R_{max}$ . If there are  $n > C/R_{max}$  active flows, they all transfer at rate C/n. A request with volume v "fails" and immediately terminates, if it does not complete transfer within  $v/R_{min}$  time, where  $R_{min} \leq R_{max}$  is the expected average throughput of the request (in this example  $R_{min} = R_{max}/2$  for all requests). In Internet-NoAC setting (AC stands for "Admission Control"), the fail probability is low until load  $\rho$  attains above 95%. In grid-NoAC setting, however, the fail probability is nonneglectable even under a medium load, and it deteriorates rapidly as load increases. Thus we consider using a simple reservation scheme, which enforces requests to reserve  $R_{min}$  bandwidth when they arrive, so that all accepted requests are guaranteed to complete before deadline (fail probability is 0). Requests are blocked if the number of active reservations reaches  $C/R_{exp}$ . This kind of reservation can be supported by existing reservation schemes, for example, RSVP [3]. In qrid-AC setting, we still assume *ideal transport protocol*, i.e., accepted requests are able to fairly share unreserved capacity in addition to their reserved bandwidth. Block probability of grid-AC setting is much lower than fail probability of grid-NoAC setting.

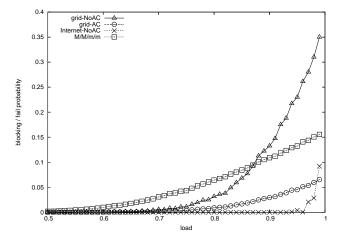


Figure 1: Fail/block probability under different multiplexing level

In Figure 1, we also plot a variation of grid-AC setting in which flows can only use reserved bandwidth. With this *dull transport protocol* assumption, the link can be modeled as a standard M/M/m/m queuing system with  $m = C/R_{min} = 10$ . Comparing this M/M/m/m setting against grid-NoAC setting, simple reservation scheme with dull transport protocol can still outperform no admission control setting with ideal transport protocol when load is relatively high. This again demonstrates the benefit of reservation. Meanwhile, the big performance gap between M/M/m/m setting and grid-AC setting shows that when transport protocol is dull, a RSVP-type reservation does not fully exploit the system's capacity. The transport protocol design for high speed network is still an ongoing research. Complementarily, we consider how to improve system's performance by using more flexible reservation schemes in this paper.

RSVP is designed for real-time traffic which normally requests for a specified value of bandwidth from a fixed start time. Their lifetime is unknown, thus reservation remains in effect for an indefinite duration until explicit "Teardown" signal is issued or soft state expires. In stead, bulk data transfer requests are specified by *volume* and *deadline*. This allows more flexibility in the design of reservation schemes. As volume is known, the completion time can be calculated by scheduler and kept in time-indexed reservation states. If there is not enough bandwidth at the moment a request arrives, transfer can be scheduled to start at some future time point as long as it can complete before deadline. Bandwidth reservation can also comprise sub-intervals with different reserved rates.

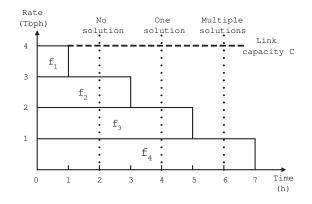


Figure 2: Flexible reservation schemes example

Limitation of RSVP-type reservation for bulk data transfer is illustrated in Figure 2. In this example, we consider a link with capacity C = 4Tbph. Requests arrive online with varying volume, their maximal transfer rate is  $R_{max} = 2Tbph$  and their minimum average transfer rate is  $R_{min} = 1Tbph$ . A request arrives at time t with volume v has a deadline  $t + v/R_{min}$ . Assume at current time 0h, there are four active reservations each reserving 1Tbph bandwidth. Their termination times are known and marked in the figure. A new request arrives at 0h with volume v = 4Tb, and its deadline is  $0h + 4Tb/R_{min} = 4h$ . Since there is no bandwidth left at time 0h, this request will be rejected by RSVP-type reservation scheme. This unnecessary rejection can be avoided, if we use more flexible reservation scheme

and exploit the time-indexed reservation state information. A feasible reservation solution is to reserving 1Tbph for the request from time 1h (other than from 0h) until 3h, followed by a different reservation rate of 2Tbph until 4h.

In the case of v = 4Tb, this is the only solution to accept the request and guarantee its successful completion without preempting any existing reservations. However, if the request has volume v = 2Tb and thus deadline 2h, no feasible solution exists to accept the new request unless *preemption* is allowed. The concept of *preemption* is borrowed from job scheduling literature, which means the modification (including teardown) of the reservation state of an already-accepted request by system. Compared to *non-preemptive* schemes, *preemptive schedulers* enjoy higher decision flexibility which implies potential performance gain. But they have some drawbacks including:

- Dropping accepted request causes more dissatisfaction than blocking new one;
- Dynamic change (QoS degration) of reservation state hurts service predictability, which is important because bandwidth is co-allocated with other resources.

Also, it is challenging to design a distributed preemptive reservation architecture. In this paper, we focus on a *non-preemptive reservation framework*.

There may be multiple feasible solutions to accept a request, for example if the request here is with volume v = 6Tb and deadline 6h. The algorithm to select a solution out of all feasible solutions depends on the objective functions of reservation schemes. Besides increasing accept probability, there are other important performance criteria. Borrowing concept again from job scheduling, *flow time* is defined as the time between a request's arrival and its completion. For bulk data transfers, especially in grid applications, it is desirable to minimize flow time. Smaller flow time not only improves users' satisfaction, but also releases all co-allocated resources earlier back to sharing pool. Fairness among flows is also an important performance criteria. For example, bulk data transfer may define fairness over their average throughput. These criteria may be conflicting with each other. For example, the solution to minimize flow time here is to reserve 1Tbph from 1h to 3h, and 2Tbph from 3h to 5h so that the request can be finished at 5h. While the solution to minimize peak reservation rate is to reserve 1Tbph from 1h to 3h, and 4/3Tbph from 3h to 6h. Yet another reasonable solution is to reserve 0.5Tbph from 1h to 3h, 1.5Tbph from 3h to 5h, followed by 2Tbph ( $R_{max}$ ) from 5h to 6h, so that the remained bandwidth variation along time axis is minimized.

It is very difficult (if not totally impossible) to identify the optimal solution in both off-line and on-line setting. Sometimes it is preferable to reject a request even when feasible solution exists. In this paper, we don't emphasis the choice of objective functions and optimal solutions. Instead, we focus on formalizing a flexible yet practical solution space, so that a potential candidate solution will not be missed because of the limitation in reservation framework flexibility.

### 3 Flexible reservation framework

#### 3.1 System model

We model grid networks as a set of resources interconnected by wide area network. The underlying communication infrastructure of grid networks is a complex interconnection of enterprize domains and public networks that exhibit potential bottlenecks and varying performance characteristics. For simplicity, we assume a centralized scheduler manages reservation state vector L for all links in the system. We will discuss the distributed implementation in Section 6.

We define a request as a 6-tuple:

$$r = (s_r, d_r, v_r, a_r, d_r, R_r^{max}) \tag{1}$$

As suggested by name, source  $s_r$  requests to transfer bulk data of volume  $v_r$  to destination  $d_r$ . Request arrives at time  $a_r$  and transfer is ready to begin immediately. Transfer should complete before deadline  $d_r$ , and  $R_r^{max}$  is the maximum rate that request r can support, constrainted by either link capacity of end nodes, application or transport protocol.

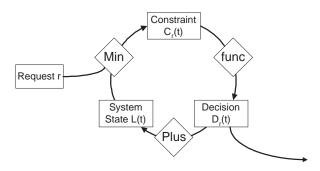


Figure 3: Reservation schemes algorithm framework

A bandwidth scheduler makes decision for request based on system state L(t) and request specification r. As shown in Figure 3, a scheduler first calculates constraint function  $C_r(t)$ for the reservation, considering both request specification and current system state L(t). Calculation of constraint is a *min* operation over *time-rate function* which will be defined below. Constraint function  $C_r(t)$  then is used to make reservation decision  $D_r(t)$ .  $D_r(t)$  is the output of scheduler, and is also used internally to update link state L(t).

#### 3.2 Time-rate function algebra

We denote the set of all time-rate functions as  $\mathcal{F}$ , and we define *Min-Plus* algebra over  $\mathcal{F}$ :

$$(f_1 \min f_2)(t) = \min(f_1(t), f_2(t))$$
(2)

$$(f_1 + f_2)(t) = f_1(t) + f_2(t)$$
(3)

While Min-algebra is a semigroup, Plus-algebra is a group with identity element  $f^0(t) = 0, \forall t \in (-\infty, \infty)$ . We define  $\leq$  relation over  $\mathcal{F}$  as:

$$f_1 \le f_2, \text{ iff } f_1(t) \le f_2(t), \forall t \in (-\infty, \infty)$$

$$\tag{4}$$

Note that  ${\mathcal F}$  with  $\leq$  is a partial order set not satisfying comparability condition.

 $a_r, d_r, R_r^{max}$  in request specification determines a time-rate function, which can be viewed as the original constraint function imposed by request specification:

$$C_r^{request}(t) = R_r^{max}h(t-a_r) - R_r^{max}h(t-d_r)$$
(5)

where:

$$h(t) = \begin{cases} 1 & t \in [0, \infty) \\ 0 & \text{otherwise} \end{cases}$$
(6)

is the Heaviside step function (unistep function). Translation of h(t) is indicator function for half-open interval.

The constraint calculation stage shown in Figure 3 is to consider both  $C_r^{request}(t)$  and system reservation state L(t), so that the resulted  $C_r(t)$  returns the maximum bandwidth that can be allocated to request r at time t:

$$C_r(t) = (C_r^{request} \min L_1 \min L_2 \min \dots \min L_k)(t)$$
(7)

where we assume links  $L_1, L_2, \ldots L_k$  form path from source[r] to dest[r], and  $L_i(t)$  is the time-(remained bandwidth) function for link  $L_i$ . The *min* operation is illustrated in Figure 4 with two links  $L_1$  and  $L_2$  in request r's path:

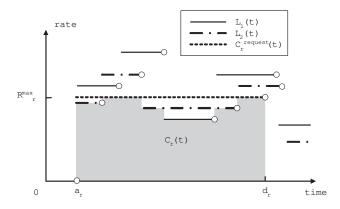


Figure 4: Calculate request's constraint function  $C_r(t)$ 

Reservation decision function  $D_r(t)$  returns the reserved data rate for r at time t. If scheduler rejects the request, no bandwidth will be reserved for the request in the whole time axis. Thus rejection decision can be represented by  $f^0$ .  $D_r(t)$  satisfies:

$$D_r(t) \le C_r(t) \tag{8}$$

$$\int_{t=a_r}^{d_r} D_r(t)dt = v_r, \text{ if } D_r \neq f^0$$
(9)

In the system state update stage shown in Figure 3:

$$L_i(t) = (L_i - D_r)(t), \forall L_i \in \text{path of } r$$
(10)

At time  $\tau$ , an empty link  $L_i$  without any reservation has  $L_i(t) = B[L_i]h(t-\tau)$ , where  $B[L_i]$  is the total capacity of link  $L_i$ .

#### 3.3 Step time-rate functions

General time-rate functions are not suitable for implementation, thus we restrict our discussion to a special class of time-rate functions, i.e., the *step time-rate functions*, which are easy to be stored and processed.

Formally, a function is called *step function* if it can be written as a finite linear combination of indicator functions of half-open intervals. Informally speaking, a step function is a piecewise constant function having only finitely many pieces. A time step function f(t)can be represented as:

$$f(t) = a_1 h(t - b_1) + a_2 h(t - b_2) + \dots + a_n h(t - b_n)$$
(11)

We denote the set of all step functions as  $\mathcal{F}_s \subset \mathcal{F}$ . A step function with n non-continuous points can be uniquely represented by a  $2 \times n$  matrix  $\begin{bmatrix} a_1 & \dots & a_n \\ b_1 & \dots & b_n \end{bmatrix}$  with elements in first row non-zero, and elements in second row strictly increasing. All step functions with n non-continuous points form n-step function set  $\mathcal{F}_s^n \subset \mathcal{F}_s$ .  $\mathcal{F}_s^0 = \{f^0\}$ .  $\mathcal{F}_s^1 =$ {all translations of h(t)}. All non-regressive linear combination of two different elements in  $\mathcal{F}_s^1$  form  $\mathcal{F}_s^2$ . For  $f^2 \in \mathcal{F}_s^2$ , if  $a_1 + a_2 = 0$ ,  $f^2$  and  $f^0$  encompass a rectangular in time-rate coordinate. All such  $f^2$  form the rectangular function set  $\mathcal{F}_{rec}$ . We also define general n-step function set  $\mathcal{G}^n = \mathcal{F}^0 \cup \mathcal{F}^1 \dots \mathcal{F}^n$ .

Following discussions restrict reservation schemes to make decision in step function form, i.e.,  $D_r \in \mathcal{F}_s$ . For  $f^n(t) \in \mathcal{F}_s^n$  and  $f^m(t) \in \mathcal{F}_s^m$ , it is easy to show that  $(f^n \min f^m)(t) \in \mathcal{F}_s^{n+m}$ , and  $(f^n + f^m)(t) \in \mathcal{F}_s^{n+m}$ , i.e., both min and plus operations are closed in  $\mathcal{F}_s$ , thus constraint function  $C_r(t)$  and time-(remained bandwidth) function  $L_i(t)$  are also step functions. The computation and space complexity for min, plus and order operations over function  $f^n(t)$  and  $f^m(t)$  are O(n+m). We discuss calculation of  $D_r(t)$  based on  $C_r(t)$  and  $v_r$  in next section.

Schemes	accept decision	flexibility
FixTime-FixRate	$D_r(t) = C_r(t)$	0
FixTime-FlexRate	$D_r(t) \in \mathcal{F}_{rec}$ with term	1
	$h(t-a_r)$	
FlexTime-FlexRate	$D_r(t) \in \mathcal{F}_{rec}$	2
Multi-Interval	$D_r(t) \in \mathcal{G}_n$	2n-2

Table 1: Reservation schemes

### 4 Reservation schemes

#### 4.1 Schemes taxonomy and heuristics

Existing RSVP-type reservation schemes only supports reservation of a fixed bandwidth from a fixed start time, which we name as FixTime-FixRate schemes. Slightly more general are FixTime-FlexRate schemes, which still enforces a fixed start time, but allow scheduler to flexibly determine the reservation bandwidth. To further generalize the idea, we have FlexTime-FlexRate schemes, which allows reservation starts from any time in  $[a_r, d_r]$  and reserves any rate (but need to be constant) continuously until transfer completes. Finally, by allowing reservation comprise of multiple  $(n \leq 1)$  sub-intervals with different reservation bandwidths, we have Multi-Interval schemes. Regarding their solution space, FixTime- $FixRate \subset FixTime$ - $FlexRate \subset FlexTime$ - $FlexRate \subset MultiRate$ . Their different flexibilities are summarized in Table 1.

The flexibility makes it hard to choose a suitable decision  $D_r(t)$  if multiple candidates are available. As mentioned in Section 2, there are multiple performance criteria, increasing accept probability, minimizing flow time, and ensuring fairness among flows, just name a few. In fact, even for RSVP-type reservation scheme with only two choices (reject, or accept the request with fixed rate at fixed start time), it is hard to make an optimal selection as proved in [12]. Instead, we use simple heuristics to select representative scheme from each family for performance comparison. A threshold-based rate-tuning heuristic is used to choose candidate from FixTime-FlexRate schemes which will be detailed in Section 5. Simple Greedy-Accept and Minimize-FlowTime heuristics are used to choose candidate from FlexTime-FlexRate family and Multi-Interval family.

*Greedy-Accept* means: If there is at least one feasible solution to accept a coming request, the request should not be rejected. Greedily accept new request is not optimal in an offline sense, because sometimes it maybe better to *Early-Reject* a request even when feasible solution exists, so that capacity can be kept for more rewarded-requests which arrive later. Despite this, it is an interesting heuristic to study, because:

• *Greedy-Accept* heuristic can be used orthogonally with trunk reservation to mimic the behavior of *Early-Reject*;

• *Greedy-Accept* introduces a strict priority based on arriving order, which by itself is a reasonable assignment philosophy.

Minimize-FlowTime means: If there are multiple feasible solutions in the solution space, the one with minimal completion time will be chosen. Besides the straightforward benefit on minimizing flow time, this philosophy also helps maximize the utilization of resource in near future, which otherwise is more likely to be wasted if no new request comes soon. However, since the near future is more densely packed with reservation, assuming all requests have identical  $R_{exp}$ , then a small volume request with short life span is easier to get rejected than a large volume request with long life span. This unfairness can also be addressed by volume-based trunk reservation.

#### 4.2 FixTime-FixRate schemes

In *FixTime-FixRate* schemes, request specifies its desired reservation rate. Scheduler can only decide to accept or reject. As shown in [1], reducing reservation rate increases system's Erlang capacity. Thus a candidate *FixTime-FixRate* scheme to maximize accept rate is to enforce:

$$D_r = \begin{cases} R_r^{min}(h(t-a_r) - h(t-d_r)) & \text{if } R_r^{min} \le C_r(a_r) \\ f^0 & \text{otherwise} \end{cases}$$
(12)

Here  $R_r^{min} = \frac{v_r}{d_r - a_r}$  satisfy Equation (9). In this scheme, every accepted request completes transfer exactly at its deadline, if a dull transfer protocol is used. This is the reservation scheme used in Figure 1. Notice that for *FixTime* schemes without advance reservation, Equation (8) is simplified to consider constraint function  $C_r(t)$ 's value at  $a_r$  only, because:

- Fix Time schemes' reservation is enforced to begin from  $a_r$ ;
- Under *FixTime* schemes without advance researvation, time-(remained capacity) function  $L_i(t)$  for any link  $L_i$  is non-decreasing along time axis.

#### 4.3 FixTime-FlexRate schemes

FixTime-FlexRate schemes still enforce transfer start at  $a_r$ , thus  $D_r(t) \in \mathcal{F}_{rec}$  must have term  $h(t - a_r)$ . Compared to FixTime-FixRate schemes, FixTime-FlexRate schemes can flexibly choose the rate parameter  $R_r$  in  $D_r(t)$ . FixTime-FlexRate schemes allocate a single rate  $R_r$  for accepted request r from its arrival time  $a_r$  to its completion time  $a_r + \frac{v_r}{R_r}$ :

$$D_r(t) = R_r(h(t - a_r) - h(t - a_r - \frac{v_r}{R_r}))$$
(13)

The second term above is calculated using Equation (9). While Equation (8) is simplified as:  $a_r + \frac{v_r}{R_r} \leq d_r$  thus  $R_r \geq \frac{v_r}{d_r - a_r}$ , and  $R_r \leq C_r(a_r)$  similar to *FixTime-FixRate* schemes.

#### 4.4 FlexTime-FlexRate schemes

FlexTime-FlexRate schemes relax the fix start time constraint. Thus, Decision Function  $D_r(t)$  of FlexTime-FlexRate schemes can be any rectangular function satisfying Equation (8) and (9). FlexTime-FlexRate schemes allocate a single rate  $R_r$  in interval  $[t_r^{start}, t_r^{start} + \frac{v_r}{R_r}] \subseteq [a_r, d_r]$ . The  $D_r$  can be fully characterizes by a pair  $(t_r^{start}, R_r)$ . Completion time is calculated using Equation (9).

To simplify Equation (8), we define constraint rectangular function set  $\mathcal{F}_{rec}^{constraint}$  and Pareto optimal rectangular function set  $\mathcal{F}_{rec}^{Pareto}$  for constraint function  $C_r(t)$ :

$$\mathcal{F}_{rec}^{constraint} = \{f(t)|f(t) \in F_{rec} \text{ and } f(t) \le C_r(t)\}$$
(14)

$$\mathcal{F}_{rec}^{Pareto} = \{f(t)|f(t) \in F_{rec}^{constraint} \text{and} \\ !\exists g(t) \in \mathcal{F}_{rec}^{constraint}, g(t) > f(t)\}$$
(15)

Pareto optimal rectangular function set of a n-step constraint function  $C_r(t)$  can be calculated in  $O(n^2)$  as illustrated in Figure 5,  $\mathcal{F}_{rec}^{Pareto}$  contains  $O(n^2)$  elements.

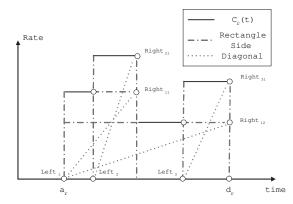


Figure 5: Pareto Optimal Rectangular function set

Apply *Greedy-Accept* and *Minimize-FlowTime* heuristics here: a request r is rejected, if and only if there is no  $f(t) \in \mathcal{F}_{rec}^{Pareto}$  with integration no less than  $v_r$ ; otherwise, all Pareto optimal rectanglar functions with large enough integration are checked to identify the one providing minimum flow time. Given a Pareto optimal rectangular function  $f(t) = a_1(h-t_1) - a_1(h-t_2)$ , the minimum flow time it can provide is  $t_1 + \frac{v_r}{a_1}$ . The implementation of this scheme is detailed in Table 2.

#### 4.5 Multi-Interval schemes

Compared to all above schemes, reservation decision in *Multi-Interval* schemes can be composed of multiple intervals with different reservation rates. Note that *Multi-Interval* schemes

```
struct time-rate{
       double time;
       double rate;
       boolean unVisited = true;
  };
  Input: 6-tuple representation of request r and its constraint function C_r(t), which is a n-step
  function represented by a time-rate vector v. For i \in [0, ..., n-1]:
       v[i] time is the (i+1)^{th} noncontinuous points of C_r(t),
       v[i].rate = C_r(v[i].time).
  Output: decision d in a time-rate structure.
  int nextIncrease(int i){
       for(i++; i \le n; i++)
            if(v[i-1] < v[i])
                 break;
       return i;
  }
  int nextDecrease(int i){
       if(v[i].unVisited){
            v[i].unVisited = false;
            double r = v[i].rate;
            for(i++; i < n; i++)
                 if(r > v[i].rate)
                      break;
                 return i;
       }
       else
            return n;
  }
  struct time-rate reservation(request r, struct time-rate v[]){
       struct time-rate d;
       d.time = r.deadline;
       d.rate = 0;
       for (int left = 0; left < n-1 & v[left].rate > 0 & v[left].time < d.time; left = nextIn-
  crease(left)){
            double resv-rate = v[left].rate;
            for(int right = nextDecrease(left); right < n; right = nextDecrease(right))
                 if(v[left].time + r.volume / resv-rate < d.time){
                      d.time = v[left].time + r.volume / resv-rate;
                      d.rate = resv-rate;
                      break;
                 }
                resv-rate = v[right].rate;
            }
       if (d.rate > 0) d.time - = r.volume / d.rate;
       return d;
RR n° 0123456789
```

Table 2: Greedy-Accept Minimize-FlowTime FlexTime-FlexRate schemes

are different from preemptive schemes. Although multiple rates can be used in *Multi-Interval* schemes, and flows are probably scheduled to transfer in two discontinuous intervals, this decision is determined at the moment the request arrives, and is not changed (preempted) after that.

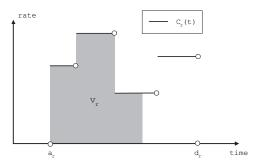


Figure 6: Multi-Interval schemes

Apply *Greedy-Accept* and *Minimize-FlowTime* heuristics here, if integration of  $C_r(t)$  over time axis is larger than  $v_r$ :

$$D_r(t) = \begin{cases} C_r(t) & t \le \tau \\ 0 & t > \tau \end{cases}$$
(16)

where time  $\tau$  satisfies:  $\int_{t=a_r}^{\tau} C_r(t)dt = v_r$ .  $D_r(t) = f^0$  if no such  $\tau$  exists. As shown in Figure 6, when  $C_r(t) \in \mathcal{F}_s^n$  is a *n*-step function, computational complexity of MR-MaxPack-MinDelay scheme is O(n), and  $D_r(t) \in \mathcal{G}_s^n$ .

Sometimes it is useful to enforce  $D_r(t) \in \mathcal{G}_s^n$  for a constant *n*. For example, *FlexTime-FlexRate* schemes are subset of *Multi-Interval* schemes enforcing  $D_r(t) \in \mathcal{G}_s^2$ . If reservation decision is allowed to be composed of at most two adjecent subintervals with different rates, it can be modeled as subset of *Multi-Interval* schemes enforcing  $D_r(t) \in \mathcal{G}_s^2$ .

### 5 Performance evaluation

#### 5.1 Simulation setup

We use simulation to demonstrate the potential performance gain from the increasing flexibility. We consider the performance of both *blocking probability* and *mean flow time* for following schemes:

- $FixTime-FixRate-R_{max}$  scheme is a FixTime-FixRate scheme with reservation rate of  $R_{max}$ ;
- $FixTime-FixRate-R_{min}$  scheme is a FixTime-FixRate scheme with reservation rate of  $R_{min}$ ;
- Threshold-FixTime-FlexRate scheme is a simple FixTime-FlexRate scheme which reserves  $R_{max}$  when the minimum unreserved bandwidth among all links along the path is above a threshold (set as 20% of link capacity in this simulation), and reservates  $R_{min}$  otherwise;
- Greedy-Accept and Minimize-FlowTime heuristic in the FlexTime-FlexRate family;
- Greedy-Accept and Minimize-FlowTime heuristic in the Multi-Interval family.

For all above settings, *dull transport protocol* is assumed, which uses and only uses reserved bandwidth.

To simplify the discussion on the potential gain of increasing flexibility, we ideally assume that bulk data transfer requests arrive online according to a Poisson process with parameter  $\lambda$ , all requests have the same volume v,  $R_{max} = C/10$  and  $R_{min} = C/20$ , where C is the link capacity. Observation in this simple setting also helps explain the system behavior in more general settings, which may have different arrival process, volume distribution,  $R_{max}$ and  $R_{min}$ .

#### 5.2 Single Link setting

We first consider the case of single bottleneck link. Performance of above schemes is plotted under increasing load.

Figure 7 shows that in terms of blocking probability,  $FixTime-FixRate-R_{min}$  scheme performs better than  $FixTime-FixRate-R_{max}$  scheme. When reservation rate decreases, two conflicting effects happen: On one hand, more requests can be accepted simultaneously; on the other hand, each request takes a longer time to finish. [1] shows that decreasing reservation rates increase system's Erlang capacity, which is verified in this Figure. However, as  $FixTime-FixRate-R_{min}$  always conservatively reserve  $R_{min}$ , its request flow time is always  $v_r/R_{min}$ . Contrarily, flow time of  $FixTime-FixRate-R_{min}$  scheme is aways  $v_r/R_{max}$ , which is only half of  $v_r/R_{min}$  under our simulation setting, as shown in Figure 8.

Exploiting the flexibility of selecting reservation rates, *Threshold-FixTime-FlexRate* scheme strikes a good balance between reducing blocking probability and minimizing mean flow

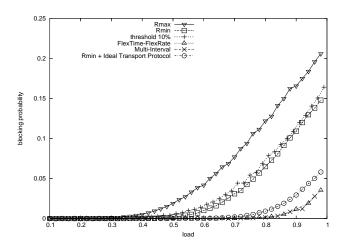


Figure 7: Blocking probability of reservation schemes

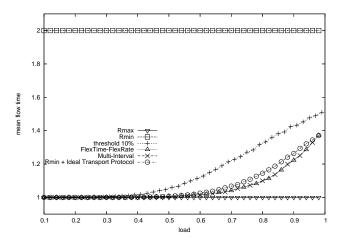


Figure 8: Mean flow time of reservation schemes

time. When load is low, a new request reserves full rate  $R_{max}$ , so that its flow time is minimized. Although the new request agressively seizes bandwidth, the threshold statistically ensures that there are still abundant bandwidth left. Thus the probability is low that in a near future coming flows are blocked due to this aggressive request. Instead, the new request exploits the resource which will otherwise be wasted, and also it is able to release network resource more quickly, which benefits the system at a middle-range time scale. In the lightly-loaded region *Threshold-FixTime-FlexRate* scheme performs similar to  $FixTime-FixRate-R_{max}$  scheme. However when load increases, links are often run in saturated state, a new request has higher probability to find remained capacity below threshold. Thus in this region, Threshold-FixTime-FlexRate scheme automatically adapts its behavior to perform similar to  $FixTime-FixRate-R_{min}$ . From the two figures, it is observed that Threshold-FixTime-FlexRate scheme has a much lower blocking probability than  $FixTime-FixRate-R_{min}$  scheme, while has a much lower mean flow time than  $FixTime-FixRate-R_{min}$  scheme.

In this single link setting, behavior of selected FlexTime-FlexRate and Multi-Interval schemes are identical. This is an artificial result of the uniform volume and  $R_{max}$  setting, as well as the integer value of  $C/R_{max}$ . We also conduct extensive simulations over more general volume,  $R_{max}$  and  $R_{min}$  distribution over a single link, and results also show that the performance of FlexTime-FlexRate and Multi-Interval remains close. Both FlexTime-FlexRate and Multi-Interval schemes perform much better than above three schemes in both blocking rate and flow time.

A remarkable observation is that, FlexTime-FlexRate and Multi-Interval schemes with dull transport protocol even outperform the  $FixTime-FixRate-R_{min}$  scheme equipped with ideal transport protocol, in terms of both blocking rate and flow time (see the Rmin + Ideal Transport Protocol curve in both Figure. In addition, the small flow time of Rmin+ Ideal Transport Protocol is achieved opportunistically by ideal transport protocol, which can not be guaranteed at the moment when the reservation is made (in contrast,  $FixTime-FixRate-R_{min}$  scheme can only guarantee that accepted requests are completed before deadline). Thus other co-allocated resources can not exploit the small flow time to increase their scheduling efficiency. On the other hand, the request flow time is known and guaranteed in reservation schemes at the moment when request is processed. This predictability can benefit other co-allocated resources. This result strongly motivates the study of advanced reservation schemes.

#### 5.3 Grid network setting

We also evaluate different schemes' performance in a network setting. We use the topology as shown in Figure 9. n ingress sites and n egress sites are interconnected by over-provisioned core networks. Each site composed of a cluster of grid nodes, and is connected to core network with a link of capacity C. The maximal aggregate bandwidth demands from the culster may exceed C, making these links potential bottlenecks. For simplicity, we assume that the core network is over-provisioned, like the visioned Grid5000 networks in France [5]. Core network can be provisioned, for example, using hose model [6]. When generating request, its source is randomly selected from ingress sites, then a random destination is selected independently among egress sites. All sites have the same probability to be chosen.

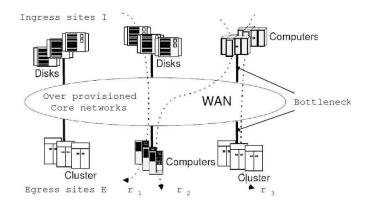


Figure 9: Topology

Figure 10 and Figure 11 plot the performance when there are 10 ingress nodes and 10 egress nodes in the network. Compared to Figure 7 and Figure 8, three phenomenons are observed:

- Overall, performance of schemes degrades slightly;
- *FlexTime-FlexRate* scheme's blocking probability shows a big increase, and its performance is no longer close to Multi-Interval scheme;
- *Multi-Interval* scheme's mean flow time performance deteriorates obviously.

The overall performance degration can be traced to the fact that reservation in a network need to consider multiple links (both ingress and egress link in this topology). A reservation request is blocked or its flow time becomes longer when any one of them is congested. If we assume that congestion states in two links are independently and identically distributed, with mean congestion probability p, the probability that there is at least one of them being congested is  $2p - p^2 > p$ . This intuitively explains the overall degration of performance.

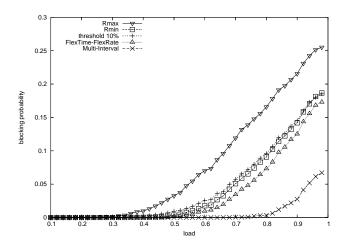


Figure 10: Blocking probability of reservation schemes

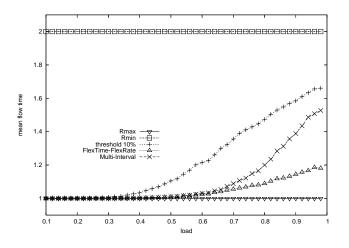


Figure 11: Mean flow time of reservation schemes

The performance degration of *FlexTime-FlexRate* scheme's blocking probability and *Multi-Interval* scheme's mean flow time can be explained using a simple example in Figure 12.

In this example, there are two ingress links and two egress links interconnected by overprovisioned core networks. Existing request  $r_1$  reserves bandwidth in  $I_1$  and  $E_1$ , while existing request  $r_2$  reserves bandwidth in  $I_2$  and  $E_2$  as shown in the Figure. At current system time, a new request  $r_3$  arrives at  $I_1$  with destination  $E_2$ . For the three FixTime

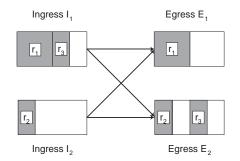


Figure 12: A fragmentation example

schemes (FixTime-FixRate- $R_{max}$  scheme, FixTime-FixRate- $R_{min}$  scheme and Threshold-FixTime-FlexRate scheme), they are not allowed to accept  $r_3$  since bandwidth is fully reserved for the current time. This prevents fragmentation as shown in the Figure when both FlexTime-FlexRate scheme and Multi-Interval scheme exploit their flexibility to accept  $r_3$ . This time-axis framentation increases FlexTime-FlexRate scheme's blocking probability, since FlexTime-FlexRate scheme can only allocate a continuous time interval. On the other hand, blocking rate of Multi-Interval scheme is not affected as much as FlexTime-FlexRate scheme because Multi-Interval scheme can make use of multiple (discontinuous) intervals. However Multi-Interval scheme's mean flow time is affected.

In above examples, *Multi-Interval* schemes often give the best perfromance. However, using multiple intervals comes at a cost. Figure 13 shows the increase trend of sub-interval number when network size is increased. It is shown that this number becomes quite stable around a small level, when the number of nodes grows larger than the multiplexing level of a single link, which is  $C/R_{max}$ . This result holds for different load levels. This observation shows the feasibility of exploiting *Multi-Interval* scheme.

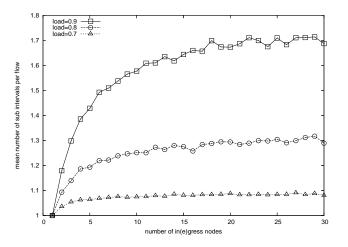


Figure 13: Mean number of intervals per flow in Multi-Interval scheme

# 6 System architecture

The logic framework shown in Figure 3 corresponds to a centralized scheduler, which may not be desirable because:

- links may be under control of different authorities;
- when network size grows, the centralized scheduler itself may become a bottleneck;
- Centralized scheduler presents an one-failure-point.

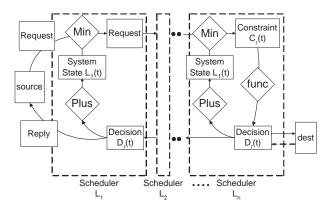


Figure 14: Distributed architecture

Thus we present a simple distributed architecutre as shown in Figure 14. In this architecture, every bottleneck link is associated with a local bandwidth scheduler, which maintains the local reservation state. Request generated from the source first arrives at link  $L_1$ , whose scheduler uses *min* operation to combine its local link state constraint into the request specification. The updated request specification is forwards to the nexthop. In this way, the constraint function is updated hop by hop:  $C_r^i(t) = (L_i \min C_r^{i-1})(t)$ . When request reaches the last hop  $L_n$ , the constraint function  $C_r(t)$  is completely constructed, and the scheduler in  $L_n$  makes decision  $D_r(t)$  based on  $C_r(t)$ .  $D_r(t)$  is sent to destination, which may issue a confirmation.  $D_r(t)$  is then sent through the same path back to source.  $D_r(t)$ is kept unchanged along the path, and each hop uses  $D_r(t)$  to update its local reservation state  $L_n$ .

Single out a local scheduler, its logic can still be interpreted using the logic framework of Figure 3. The only difference is that for schedulers not in the last hop, their "func" operation is not a local operation but depends recursively on the next hop.

### 7 Related works

Admission control and bandwidth reservation have been studied extensively in multimedia networking. A real-time flow normally requests a specified value of bandwidth. Existing reservation schemes such as RSVP [3] attempt to reserve the specified bandwidth immediately when request arrives. Reservation remains in effect for an indefinite duration until explicit "Teardown" signal is issued or soft state expires. No time-indexed reservation state is kept.

Time-indexed reservation is needed when considering advance reservation of bandwidth [15], which allows requesting bandwidth before actual transfer is ready to happen. For example, a scheduled tele-conference may reserve bandwidth for a specified future time interval. [4] shows that advance reservation causes bandwidth fragmentation in time axis, which may significantly reduce accept probability of requests arriving later. To address the problem, they propose the concept of *malleable reservation*, which defines advance reservation request with flexible start time and rate.

Optimal control and their complexity is studied for different levels of flexibility. [2] studies call admission control in a resource-sharing system, i.e. how to use the reject flexibility regarding different classes of traffic. Optimal policy structure is identified for some special case. [12] proved that in a network with multiple ingress and egress sites, *off-line* optimization of accept rate for uniform-volume uniform-rate requests with randomly specified life span is NP-complete. They also consider flexible tuning of reservation rate. [1] studies the increase of Erlang capacity of a system by decreasing the service rate. In its essential, such service rate scaling is identical to the capacity scaling, which is studied by [10] and [9] to approximate large loss networks.

There is also a large literature of online job scheduling with deadline, for example, [8], [11], [14]. A job monopolizes processor for the time it's being scheduled, which maps exactly to packet level scheduling, while in flow level, we must consider multiple flows share bandwidth concurrently, as represented by  $R_{max}$ .

# 8 Conclusion

In this paper, we study the bandwidth reservation problem for bulk data transfers in grid networks. We model grid networks as multiple sites interconnected by wide area networks with potential bottlenecks. Data transfer requests arrive online with specified *volumes* and *deadlines*, which allow more flexibility in reservation schemes design. We formalize a general non-preemptive reservation framework, and use simulation to examine the impact of feasibility over performance. We also propose a simple distributed architecture for the given framework. The increased flexibility can potentially improve system performance, but the enlarged design flexibility also raises new challenges to identify appropriate reservation schemes inside the solution space.

INRIA

# Contents

1	Introduction	3
2	2 Motivation	
3	Flexible reservation framework	7
	3.1 System model	
	3.2 Time-rate function algebra	
	3.3 Step time-rate functions	9
4	Reservation schemes	10
	4.1 Schemes taxonomy and heuristics	10
	4.2 FixTime-FixRate schemes	11
	4.3 FixTime-FlexRate schemes	11
	4.4 <i>FlexTime-FlexRate</i> schemes	12
	4.5 Multi-Interval schemes	
5	Performance evaluation	15
	5.1 Simulation setup	15
	5.2 Single Link setting	15
	5.3 Grid network setting	18
6	System architecture	
7	7 Related works	
8	8 Conclusion	

# References

- [1] E. Altman. Capacity of multi-service cellular networks with transmission-rate control: A queueing analysis. In *MOBICOM*, September 2002.
- [2] E. Altman, T. Jimenez, and G. Koole. On optimal call admission control in a resourcesharing system. *IEEE Transactions on Communications*, 49(9):1659–1668, September 2001.
- [3] R. Braden, L. Zhang, S. Berson, S. Herzog, and S.Jamin. Resource reservation protocol (rsvp), September 1997.
- [4] L. Burchard, H. Heiss, and C. De Rose. Performance issues of bandwidth reservations for grid computing. In *CAHPC*, pages 82–90, November 2003.

- [5] F. Cappello, F. Desprez, M. Dayde, E. Jeannot, Y. Jegou, S. Lanteri, N. Melab, R. namyst, P. Primet, O. Richard, E. Caron, J. Leduc, and G. Mornet. Grid'5000: A large scale, reconfigurable, controlable and monitorable grid platform. In the 6th IEEE/ACM International Workshop on Grid Computing, Grid'2005, November 2005.
- [6] N. Duffield, P. Goyal, A. Greenberg, P. Mishra, K. Ramakrishnan, and J. van der. Merwe. A flexible model for resource management in virtual private networks. In SIGCOMM, pages 95–108, 1999.
- [7] I. Foster. The Grid 2: Blueprint for a New Computing Infrastructure. Morgan Kaufmann, 2004.
- [8] M. Goldwasser. Patience is a virtue: the effect of slack on competitiveness for admission control. In SODA, pages 396-405, January 1999.
- [9] P. Hunt and T. Kurtz. Large loss systems. Stochastic Processes and their Applications, 53:363-378, October 1994.
- [10] F. Kelly. Loss networks. The Annals of Applied Probability, 1(3):319–378, 1991.
- [11] F. Li, J. Sethuraman, and C. Stein. An optimal online algorithm for packet scheduling with agreeable deadlines. In SODA, pages 801–802, January 2005.
- [12] L. Marchal, P Vicat-Blanc Primet, Y. Robert, and J. Zeng. Optimizing network resource sharing in grids. In *Globecom*, volume 2, pages 835–840. IEEE Computer Society Press, November 2005.
- [13] J. Roberts. A survey on statistical bandwidth sharing. Computer Networks, 45(3):319– 332, June 2004.
- [14] B. Simons. Multiprocessor scheduling of unit-time jobs with arbitrary release times and deadlines. SIAM Jnl on Computing, 12:294–299, May 1983.
- [15] D. Wischik and A. Greenberg. Admission control for booking ahead shared resources. In INFOCOM, pages 873–882, April 1998.



Unité de recherche INRIA Sophia Antipolis 2004, route des Lucioles - BP 93 - 06902 Sophia Antipolis Cedex (France)

Unité de recherche INRIA Futurs : Parc Club Orsay Université - ZAC des Vignes 4, rue Jacques Monod - 91893 ORSAY Cedex (France) Unité de recherche INRIA Lorraine : LORIA, Technopôle de Nancy-Brabois - Campus scientifique 615, rue du Jardin Botanique - BP 101 - 54602 Villers-lès-Nancy Cedex (France) Unité de recherche INRIA Rennes : IRISA, Campus universitaire de Beaulieu - 35042 Rennes Cedex (France) Unité de recherche INRIA Rhône-Alpes : 655, avenue de l'Europe - 38334 Montbonnot Saint-Ismier (France) Unité de recherche INRIA Rocquencourt : Domaine de Voluceau - Rocquencourt - BP 105 - 78153 Le Chesnay Cedex (France)

> Éditeur INRIA - Domaine de Voluceau - Rocquencourt, BP 105 - 78153 Le Chesnay Cedex (France) http://www.inria.fr ISSN 0249-6399















