Storing unitary operators in quantum states

Jaehyun K im , Yongwook Cheong, Jae-Seung Lee, and Soonchil Lee

Department of Physics, Korea Advanced Institute of Science and Technology, Taejon 305-701, Korea

(February 9, 2020)

We present a scheme to store unitary operators with self-inverse generators in quantum states and a general circuit to retrieve them with de nite success probability. The continuous variable of the operator is stored in a single-qubit state and the information about the kind of the operator is stored in classical states with nite dimension. The probability of successful retrieval is always 1/2 irrespective of the kind of the operator, which is proved to be maximum. In case of failure, the result can be corrected with additional quantum states. The retrieving circuit is almost as simple as that which handles only the single-qubit rotations and cnot as the basic operations. An interactive way to transfer quantum dynamics, that is, to distribute naturally copy protected program s for quantum com puters is also presented using this scheme.

PACS num bers: 03.67 Lx, 03.67.-a

Quantum computers store information in quantum states and process it quantum mechanically, which make it possible to solve certain problems much faster than classical computers. The quantum states containing information are generally in superposed or entangled states which have no classical analogue, and the quantum mechanical processing is realized by unitary operations while the processing of a (reversible) classical com puter is limited to permutation operations. Recently, schem es to store the processing operation itself in quantum states have been proposed by Preskill [1] in the context of the fault-tolerant quantum computation and by Vidal et al. [2] from the point of view of the program m able gate array. In other words, quantum dynam ics is stored in quantum states. Storing and retrieving an operation m eans that a unitary operator U, which will be applied to a state jdi, is encoded into a state jUi, and some operator G makes the whole state evolve as $G(\forall i \forall di) = \forall 0i$ (U jdi) where jU⁰i is som e residual state. The most distinguished di erence between the program stored in quantum states and the one stored in classical states is that the form er is naturally protected from copy or even reading.

The previous works proposed a way to store only the single-qubit rotation about z axis in a quantum state and retrieve the operation with de nite success probability. It m ight be interesting to see what other operations can be stored in quantum states and how they can be handled. Im plem entation of operations would be easier when one can store and transfer several di erent kinds of operations than when one can handle only a few basic operations and the operation of interest has to be decom posed

rst into a sequence of those basic operations. In this work, we generalize the scheme to store and retrieve arbitrary unitary operators satisfying some conditions and present a way to transfer them.

An arbitrary unitary operator \boldsymbol{U}_{B} () can be written as

$$U_{\rm B}$$
 () = exp[{(=2)B]; (1)

where the generator B is a Herm itian operator of arbi-

trary dimension, and is a realnum ber. The num ber of distinct unitary operators is in nite because is arbitrary and there are in nitely many di erent generators. Therefore, it seems that in nitely many resources are required to store arbitrary operators [3]. The num ber of di erent kinds of generators we need to handle is nite because the combinations of basic operators, such as the singlequbit rotations and controlled-not (cnot), can make arbitrary unitary operators as wellknown [4]. Therefore, the whole point of storing a unitary operator is to store a continuous variable in quantum states. Storing a real number in a digitized state requires an in nitely large resource, whether it is a quantum or classical system . Since quantum system has both the digital and analogue characteristics, however, it is possible to store unitary operators in nite resources as shown below, only if we allow the possibility of failure when retrieving. A nite analogue system is, in principle, capable of storing real num bers, though there is the question of precision in the operation and m easurem ent in practice.

Consider an operator U_B () of an a priori know n B. If B is not only Herm it ian but also unitary, B is self-inverse or B^2 = E where E is a unity operator. Product operators [5] including Pauli operators belong to this case, and any Herm it ian operator can be expressed as a linear combination of them . Then, U_B () is decomposed as

$$U_{\rm B}$$
 () = cos(=2)E {sin (=2)B: (2)

Here, $U_{\rm B}$ () is expressed as a linear combination of two di erent operators, E and B , and the inform ation about

is included in the coe cients. This expression suggests that U_B () can be stored in a single-qubit quantum state, say an angle state, de ned by

$$j i \cos(=2)j \partial i {\sin(=2)j l i:}$$
 (3)

That is, two operators E and B are mapped onto the two states [Di and]Li, respectively, and the coe cients containing remain same. Note that this angle state contains only the information about , not about B at

all. The inform ation about the m apping of the operators can be stored in additional qubits, as will be discussed soon.

The operator U_B () is retrieved from the angle state by using a gate array G_B that consists of a controlled-B de ned by

$$\mathcal{D}ihOj E + \mathcal{J}ih1j B;$$
 (4)

and a single-qubit H adam and operator H on the angle state as shown in Fig. 1. Since B is assumed to be unitary, the controlled-B is also a unitary operator and, therefore, implementable. The total dynamics of the joint state j ijdi j i jdi, where the data state jdi is a multi-qubit state as E and B have arbitrary dimension in general, are described in term s of G_B ,

$$G_{B} j ijdi = H [\cos(=2) j)ijdi {\sin(=2) jliB jdi]$$
$$= \frac{1}{\frac{P}{2}} [j)iU_{B} ()jdi + jliU_{B} ()jdi]; (5)$$

A projective measurement of the angle state in the basis fj0; j1 ig will make the data state collapse into either a desired state U_B () jdi or a wrong state U_B () jdi with the equal probability. Therefore, U_B () stored in the angle state is retrieved in a probabilistic way. In case of failure, the correct state may be obtained by executing G_B once more with an additional angle state as discussed in Refs. [1,2]. If we measure the angle state after the execution of G_B on the joint state of a new angle state j^2 i and the wrong data state U_B () jdi, it will give the desired state or a new wrong state U_B (3) jdi with the equal probability, again. This process can be repeated with the angle state j^2m i (m = 2;3;) until we the right result. The average number of the angle states needed for success is given by $m_{m=1}^{1} m (1=2)^m = 2$.

The simplest kind of unitary operators is the singlequbit rotation about axis which is written as Eq. (1)with B =where is a Pauli operator. In the previous schemes, the angle of rotation was encoded in phase rather than am plitude like ours but they are essentially equivalent for single-qubit operations. One advantage of storing the angle information in amplitude is that the simple mapping in Eq. (3) and the retrieving circuit in Fig. 1 is applicable to any operators having self-inverse generators. In Ref. [2], it is proven that the maximum probability of successfully retrieving the z-rotation stored in a single-qubit state is 1/2. It is straightforw ard to extend the proof to the general unitary operators with selfinverse generators in our scheme (see Appendix). Therefore, there exists no scheme with higher probability of retrieval success than ours to store general unitary operators in a single-qubit state.

It would be helpfulto discuss what useful operators can be stored in the angle state and present concrete circuits for the gate arrays to retrieve these operators. Consider an n-bit coupling operator given by

$$J_{12} (n) = \exp \left(\{ 1_{z 2z} n_{z} = 2 \right);$$
 (6)

which belongs to the kind of operators of our interest because (_{1z 2z} $(n_z)^2 = E$. The corresponding gate array G₁₂ is illustrated in Fig. 2. This circuit consists of only n two-qubit operators and a single-qubit H adam and operator because the controlled -1z 2z;n). is equivalent to the n controlled- $_{iz}$ (i = 1;2; Therefore, as can be seen in Fig. 2, there are direct interactions (vertical solid lines) only between the angle qubit and each data qubit and the data qubits have no interactions among them, though J_{12} (n) itself includes interaction among all qubits. This nice feature would be useful for the quantum computer using a special \head qubit", which moves to mediate interactions between non-interacting qubits [6].

O ne of the important operators in quantum logic algebra is the controlled gate such as the To oligate and phase shift gate [7]. For example, an n-bit phase shift gate diag [1;1; ;1; les used in the quantum factoring algorithm. Consider the operator,

$$\exp 4 \left\{ \frac{1}{2} \begin{pmatrix} e \\ P_1 \\ 1 \end{pmatrix} \right\}_{n} P_{1} \\ n_{n} \\ n_{n} P_{1} \\ n_{n} \\ n_{n}$$

where $_{i}$ denotes + or , and P_i are the projection operators (E_i $_{iz}$)=2 of the i-th qubit, respectively. In the sum m ation, the case of all $_{i}$'s being m inus is excluded. This operator is equivalent to exp({ $_{nz}=2$) if all the

will give the
jii with the
perepeatedrst (n 1) data qubits are in the state jli and e $(=2E_n, 1)$
otherwise. Therefore, this is equivalent to the phase
shift gate up to an overall phase. Since $(P_i)^2 = P_i$,
) until we get $P_i^+ + P_i^- = E_i$, and $P_i^+ P_i^- = P_i^- P_i^+ = 0$, the generator
satis es the self-inverse condition. Therefore, this opera-
tor can be stored in the angle state with the correspond-
ing controlled-B given by an n-bit controlled- n_z which
takes the angle qubit and (n 1) data qubits as control
bits and applies z to the n-th data qubit depending on
the state of the control bits.

We have described how a unitary operator with a self-inverse generator can be stored in quantum states, and given the corresponding gate array G_B that retrieves the operator from the quantum states. The angle state contains the information about , and the information about the generator B is included in the circuit G_B as the controlled-B. The information about the generator is prerequisite for constructing the circuit. Instead of this in practical design, we can store the information about the generator somewhere else and construct a general circuit which interprets that information and execute the corresponding G_B . Number of generators to consider is nite for nite number of data qubits.

One simple way of constructing the general retrieving circuit is to handle the set of the coupling operators J_{ij} ($_k$) de ned by

$$J_{ij}$$
 (_k) = exp({ _{i j} _k=2); (8)

where the generator includes a subset of n spin operators in general. These operators include exp({ $_{i}=2$) and J_{12} (n) in Eq. (6), and make complete set with not gates to produce any unitary operators such as the phase shift gate in Eq. (7). There are $_{m=1}^{n} n C_{m} = (2^{n} 1)$ di erent generators of this kind, They can be stored in a command state consisting of $\log_{2} 2^{n} = n$ qubits by m apping the generators onto the eigenstates of the command state. Since the mapping onto the eigenstates is equivalent to using classical bits, one qubit for the angle state and n classical bits for the command state are all that required to store all of these coupling operators.

The general gate array in Fig. 3 is slightly modi ed from the gate array G_{12} in Fig. 2 to include the com – m and state. For example, if $J_{1n}\left(\right. \right)$ is required to be stored, then the corresponding controlled-B is the multiplication of 1_z and n_z each of which is controlled by the angle state. Therefore, the angle state contains and the comm and state is the binary string 10 01iwhich indicates that only the controlled -1_z and controlled $-n_z$ are to be activated. To make the circuit complete, X = x(not gate) should be added per each qubit. Since X is a xed operator, one can easily include them in the scheme by employing one more classical bit $j_{c_0}i$ in the com m and state. For decoding, X $_{i}$ is controlled by $j_{0}i$ as wellas $\dot{c}_i i (i = 1;2;$;n), which is nothing but the Toffoligate operation. Consequently, (n + 1) classical bits and one qubit are used to store any operators in the form of J_{ij} (k) and X_i which can build up arbitrary unitary operators. The circuit is alm ost as simple as that which handles only the single-qubit rotations and cnot.

This scheme of storing and retrieving quantum operations can be used to distribute naturally copy protected programs for quantum computers. A program ming of an quantum algorithm means the process of decomposing the unitary operation required by the algorithm into a sequence of basic operations. The more basic operations we have, the easier to program . A program can be stored either in classical states or quantum states. If a program is stored in quantum states, it can be neither copied nor read and only probabilistically retrievable. One way to distribute a quantum program is as follows. Suppose that A lice has her operator program med in the form of a sequence of the basic operators. Then, i) A lice stores the

rst basic operator of the sequence in the angle and comm and states, and sends them to Bob, ii) Bob performs the gate array of Fig. 3, and tell A lice the m easurem ent result - whether the operation has succeeded or not, iii) A lice sends to Bob the new angle state in case of failure or the next operator of the sequence when succeeded, and iv) they repeat ii) and iii) until the last operator of the sequence is transferred. A lthough there is possibility of failure in each operation transfer, it can always be corrected and the average num ber of the angle states necessary for successful operation is only two. This is an interactive distribution scheme where A lice and Bob have to communicate with each other during the transfer to guarantee the successful operation. In conclusion, we have shown that the unitary operators with self-inverse generators can be stored in a quantum state and retrieved exactly by encoding the continuous variable into the probability am plitude of the state, at the cost of possible failure. This probabilistic feature is the cost we have to pay to store a real number in a quantum state of nite dimension, even which is im possible in classical system s. U tilizing the circuits for the coupling operators and storing the inform ation about the generators in classical states of nite size, it is possible to store and retrieve arbitrary operators (including such ones having non self-inverse generators), and the general retrieving circuit is very sim ple.

This work was supported by NRL Program, electron spin science center, and BK 21 Project.

APPENDIX:

Any scheme to store the quantum operation U () = $\exp \left[+ \left\{ (=2)B \right\} \right]$ of a xed, self-inverse generator B in the quantum states can be described by a unitary transformation

$$G (jU i jdi) = p^{d}j^{d}i U ()jdi + 1 p^{d}j^{d}i;$$
(A1)

where jJ i is the program state containing the inform ation about the operation and jdi is the data state. G transforms the total state into the sum of the product of some residual state j^di and the desired state U () jdi with success probability p^d and the failed state j^di with probability 1 p^d. To distinguish success from failure by m easurem ent, it should be satis ed that h^dj d_0^0 i = 0 for alld, d⁰, , and ⁰.

Suppose that jdi is an n-qubit state and $N = 2^n$. The data state jdi is expanded by the computational basis as jdi = $P_{k=0}^{N-1} q_k ki$, where q_k is the complex coe - cient which satis es the normalization condition. Then, Eq. (A1) is rewritten as

where product sign between the program and data states is om itted for sim plicity. This im plies that p^d and j^d i do not depend on jdi because RHS's of Eqs. (A1) and (A2) must be same for all jdi. Now, p^d and j^d i will be denoted by p and j i, respectively.

The one-qubit program state can be also expanded by jU = ()jU + ()j i, where () and () are complex function satisfying the normalization condition hU jU = 1, and jU = 1 are the program states corresponding to the operations E and B, respectively. For any working scheme G, there always exist the program states for = 0 and = . These states correspond to E and B, respectively, because U () = $\exp[+\{(=2)B] = \cos(=2)E + \{\sin(=2)B, U = E \text{ for } = 0, \text{ and } U = B \text{ for } = (up \text{ to an overall phase})$. Therefore, we can always expand jU i by the linear combination of $j\underline{D}$ i and \underline{i} , which are not necessarily orthonorm alto each other. Again, Eq. (A1) is expressed as

$$\begin{array}{l} G \begin{bmatrix} () \\ p \\ p \\ p \\ \hline p \\ \hline p \\ p_0 \\ j_0 \\ i E \\ j d i + \\ \end{array} \begin{array}{l} p \\ p \\ \hline p \\ p_0 \\ j_0 \\ i E \\ \hline p \\ p_1 \\ j_1 \\ i B \\ \hline p \\ \hline p \\ p_1 \\ j_1 \\ i B \\ \hline p \\ \hline p \\ p_1 \\ j_1 \\ i \\ \end{array} \begin{array}{l} p \\ p \\ \hline p \\ p_1 \\ p_1 \\ j_1 \\ i \\ \hline p \\ p_1 \\ p_1 \\ j_1 \\ i \\ \end{array} \begin{array}{l} i \\ p \\ \hline p \\ p_1 \\$$

for all jdi. Therefore, all j i, j_0i , and j_1i are sam ew ith j i not depending on jdi, and

$$p \overline{p} U () = (p \overline{p_0} E + (p \overline{p_1} B : (A 4))$$

This means that () = $p = p_0 \cos(-2)$ and () =

 $p = p_1 \sin (=2)$. The rem aining part of the proof is same with that of R ef. [2]. The maximum probability of success is 1/2, which is achieved by our scheme.

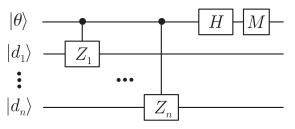


FIG.2. The gate array G $_{12}$ $_n$ for the n-bit coupling operator J_{12} $_n$ (). Z_1 represents $_z$ for the i-th data qubit.

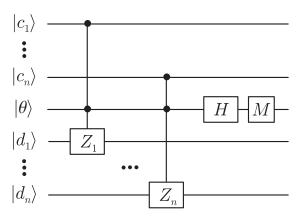


FIG .3. The general gate array handling a set of basic operators, $J_{\rm ij\ k}$ () and X $_{\rm i}$.

- [1] J.Preskill, Proc.R.Soc.London, Ser A 454, 385 (1998).
- [2] G. Vidal, L. M asanes, and J. I. Cirac, e-print quantph/0102037.
- [3] M.A.Nielsen and I.L.Chuang, Phys. Rev. Lett. 79, 321 (1997).
- [4] A.Barenco et al, Phys. Rev. A 52, 3457 (1995).
- [5] O.W. Sorensen, G.W. Eich, M.H. Levitt, G.Bodenhausen, and E.Emst, Prog. NMR Spectrosc. 16, 163 (1983).
- [6] J.I.Cirac and P.Zoller, Nature 404, 579 (2000).
- [7] See, for example, M.A.Nielsen and I.L.Chuang, Quantum Computation and Quantum Information (Cambridge University Press, Cambridge, 2000).

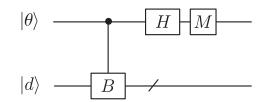


FIG.1. The general gate array G_B that retrieves U_B () of a xed generator B from the angle state j i. H is a H adam ard operator and M represents a projective measurement in the basis fjDi; jLig. The short diagonal line on the bottom line represents that the data state jdi consists of several qubits.